



Features

The RO1.5 Channel is a linear aluminum extrusion that has been designed to fit many LED lighting needs. Mounting bracket option allow for great flexibility in any application; from fixed installations like a closet rod light fixture. Substantial aluminum mass in profile provides excellent heat sink for high power LEDs. RO1.5 extrusion comes with two choices of optical lenses. Extrusion and lenses are field cuttable.

Finish

Silver anodized, White, Black, Bronze

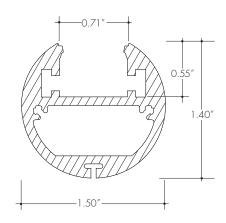
Diffuser Lens

Polycarbonate, snap-in-place, UV resistant

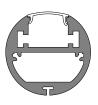
Mounting

Multiple mounting brackets

Product Dimensions



	Lens Options
Actual Length	-118″
Available Lenses	- Clear - Frosted

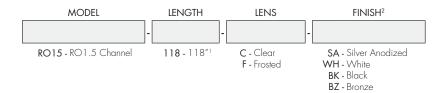


RO1.5 with Clear Lens



RO1.5 with Frosted Lens

Ordering code



- For Channels and Lenses over 90", incremental shipping charges will apply.
 Non SA finishes may have extended lead times. Custom RALs are available, please consult Inside Sales with specific request.



All accessories sold separately.

Mounting Brackets

Silver Anodized Mounting Clip





End Caps

EC-RO15-H3-XX Endcap







XX	Color
SA	Silver Anodized
WH	White
BK	Black
ΒZ	Bronze

