Non Dimming LED Driver 96 Watt - Installation Instructions

Models PSV-96-24-ND-D

Please read all instructions prior to installation and keep for future reference!

This power supply is to be installed in accordance with Article 450 of the National Electrical Code. The power supply must be installed in a well ventilated area and free from explosive gases and vapors. Proper operation requires the free flow of air. As this power supply is hardwired, it should be installed by a qualified electrician. UL class 2 recognized



REVO.8

04112022

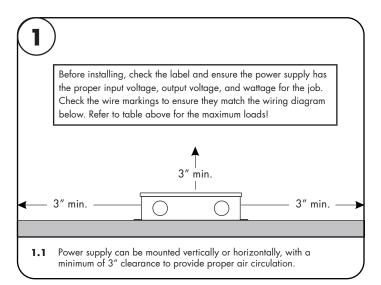
₩ IIIUMi

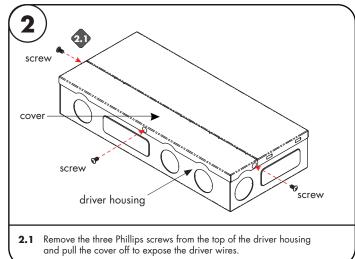
7777 Merrimac Ave Niles, IL 60714 T 224.333.6033 F 224.757.7557 info@luminii.com www.luminii.com

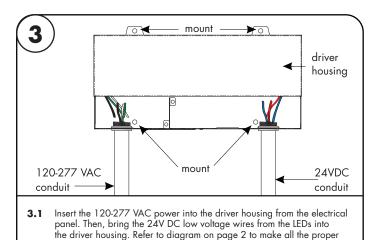
1/2

A B	√ C √

MODELS	PSV-96-24-ND-D
MAX Load	96 watts
A. Length	8.25"
B. Width	4.10"
C. Depth	1.56"
Net Weight	2.20 lbs







wiring connections.

Non Dimming LED Driver 96 Watt - Installation Instructions

Models PSV-96-24-ND-D

Please read all instructions prior to installation and keep for future reference!

This power supply is to be installed in accordance with Article 450 of the National Electrical Code. The power supply must be installed in a well ventilated area and free from explosive gases and vapors. Proper operation requires the free flow of air. As this power supply is hardwired, it should be installed by a qualified electrician. UL class 2 recognized



J7777 Merrimac Ave

Niles, IL 60714 T 224.333.6033 F 224.757.7557 info@luminii.com www.luminii.com

04112022

REVO.8

