DALI LED Driver 96 watt - Installation Instructions Models PSDALI-96-24





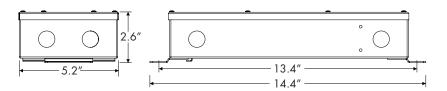
T 224.333.6033 www.opticarts.com

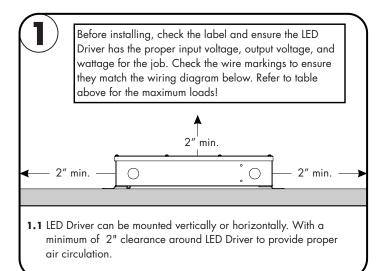
Page 1 of 2

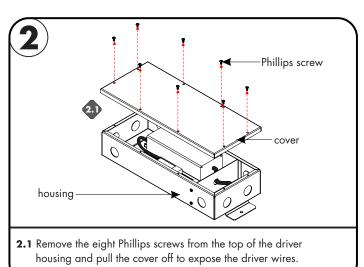
Please read all instructions prior to installation and keep for future reference!

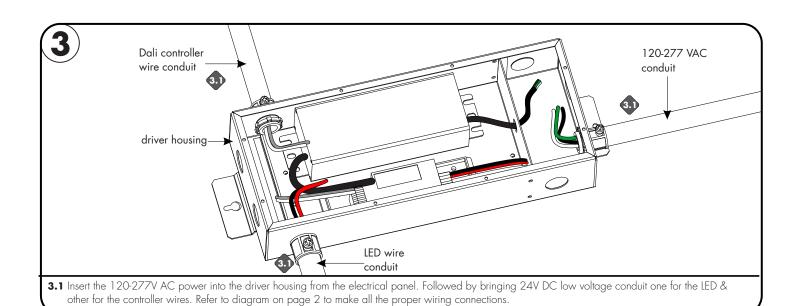
This LED Driver is to be installed in accordance with Article 450 of the National Electrical Code. The LED Driver must be installed in a well ventilated area and free from explosive gases and vapors. Proper operation requires the free flow of air. As this LED Driver is hardwired, it should only be installed by a qualified electrician. Suitable For Damp Location.

Input	120 - 277V AC, 1.1A, 50/60Hz
Output	24V DC, 4.0A
Max. wattage	96 W









DALI LED Driver 96 watt - Installation Instructions Models PSDALI-96-24





T 224.333.6033 www.opticarts.com

Page 2 of 2

Please read all instructions prior to installation and keep for future reference!

This LED Driver is to be installed in accordance with Article 450 of the National Electrical Code. The LED Driver must be installed in a well ventilated area and free from explosive gases and vapors. Proper operation requires the free flow of air. As this LED Driver is hardwired, it should only be installed by a qualified electrician. Suitable For Damp Location.

