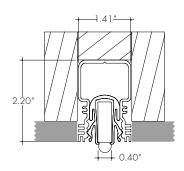
Plexineon Recessed Mount

RGB, RGBW and RGBW Pixel





- For interior accent lighting.
- Neon look providing a crisp, clear line of light visible for
- Mounting Clips are included in the appropriate quantities
- Operating Temperature: -40° F to 140° F (-40° C to 60° C)
- 24VDC Class 2
- IK10 and 3G rated
- Wet Rated
- 5 year warranty



In Recessed Extrusion

















Technical Information

MODEL	Plexineon RGB	Plexineon RGBW	Plexineon Pixel RGBW		
OUTPUT OPTIONS	SO				
Lumens Output (all channels full on)	72 lm/ft	110 lm/ft	84 lm/ft		
Average Power Consumption (for a 4' section)	4.1 W/ft	5.4 W/ft	5.7 W/ft		
Efficacy	17.5 lm/W	20.3 lm/W	14.7 lm/W		
Cut Increment	1.97"	3.94"	3.94"		
Max Run Length (in series)	32 ft	17 ft	16 ft		
SPI Protocol	N/A	N/A	UCS 2904		
DMX Addresses Occupied	N/A	N/A	4-channels per pix		

RGBW (3000K)						
	TM-30					
Model	CRI	Rf	R_g	R9		
RGBW	85	84	98	22		
RGRW-PXSPI	8.5	84	98	22		

Dominant Wavelength

Color	RGB		
Red	622nm		
Green	525nm		
Blue	468nm		

Ordering Code

MODEL	RUN LENGTH ¹	BEND	ССТ	OUTPUT	LENS	MOUNTING ²	FINISH	POWERFEED POSITION/TYPE
PX-Plexineon	- Run length in inches, 6" min, no max run length	SR - Straight Run	RGB-RGB RGBW-RGBW (3000K) RGBW-PXSPI-RGBW Pixel Control (3000K)	SO-Standard	F-Frosted	RM-Recessed Mount	BK-Matte Black	B-4-Male Quick Connect One End, Female Quick Connect Other End

Available in 2" increments,**/- ½" tolerance. Run Lengths over 96" (8ft) will be made of equal sections no longer than 96".

Recessed Mount includes all necessary hardware for either mud-in or hard ceiling (stone, marble) installation. Blocking above ceiling built by



Installation Configurations

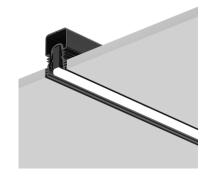
• Position of Plexineon fixtures within Extrusion Housing is adjustable in the field at time of install.



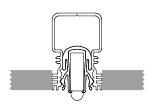
Exposed

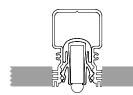


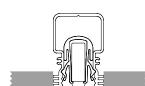
Semi-Recessed



Fully Recessed







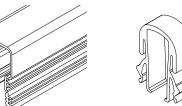
80-BSH02-001-00

Powerfeed Strain Relief

Recessed Mounting Components & Tools

• Mounting Hardware is included with Plexineon runs in the appropriate quantity, including Extrusion Housing and Plaster Plate. Order extras as desired. Blocking above ceiling built by others.

75-EXT01-001-00 Extrusion Housing



Mount to deck or support backing above ceiling. Ships in 96" sections, field cut to size

35-EXT01-001-00

75-CLP32-001-00 Recessed Mounting Clip

Placed approximately every 30" as well as 2" from the ends

60-12-22AWGSBWN

80-MTPO1-001-00 **End Plate**



Two per continuous run

70-TOL03-001-00

80-PIN03-001-00 Alignment Pin



connection.



Two for every Extrusion to Extrusion





One per driver connection

45-GLU01-001-00









Protects interior of the Extrusion Housing during mud-in and paint



Clips to Plexineon fixture



Used for drywall install and mud-in applications



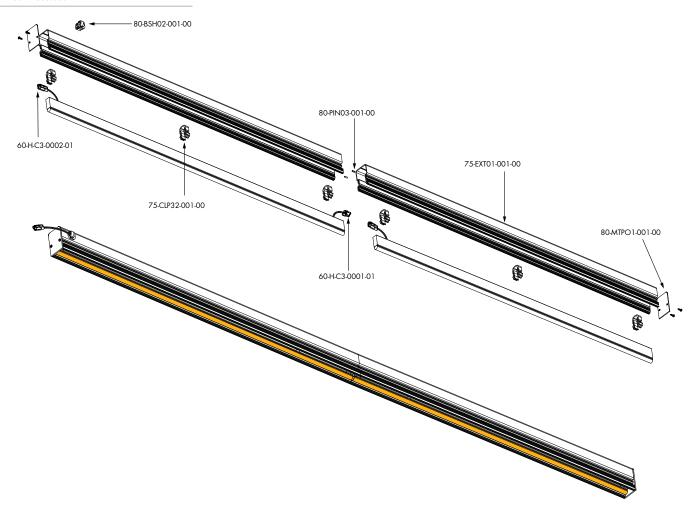
Allows for changing of installation configurations



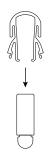
Sample Layout

PX-108-SR-RGBW-PXSPI-SO-F-RM-BK-B-4

Plexineon Recessed

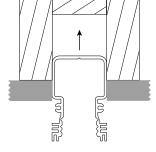


Recessed Mounting Installation

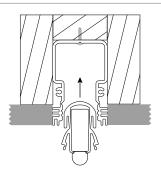


Install Recessed Mounting Clips onto plexineon straight run fixture. Use glue to fill any gaps between clip and fixture.

Note: use 1 clip per approximately every 30".



Build blocking above ceiling plane. Screw onto the support blocking or deck.



Install Plexineon with Recessed Mounting Clips into Extrusion Housing at desired position.

Plexineon Recessed Mount

RGB, RGBW and RGBW Pixel



Powerfeed and Connectors

For use with RGB







60-H-C4-0001-01

Female RGB Quick Connect with 6" flying leads



Female Quick Connect with flying leads can be connected to the Power Supply at the start of a run. Can also be used with the Male Quick Connect to make wire jumpers.

60-H-C5-0001-01

Female RGBW Quick Connect with 6" flying leads



Female Quick Connect with flying leads can be connected to the Power Supply at the start of a run. Can also be used with the Male Quick Connect to make wire jumpers.

60-H-C3-0001-01

Female Pixel Quick Connect with 6" flying leads



Female Quick Connect with flying leads can be connected to the Power Supply at the start of a run. Can also be used with the Male Quick Connect to make wire jumpers.

Also available with longer Flying Leads **60-H-C3-0005-01** Female Pixel Quick Connect with 384" flying leads

60-H-C4-0002-01

Male RGB Quick Connect with 6" flying leads



Male Quick Connect with flying leads can be used to make wire jumpers.

60-H-C5-0002-01

Male RGBW Quick Connect with 6" flying leads



Male Quick Connect with flying leads can be used to make wire jumpers.

60-H-C3-0002-01

Male Pixel Quick Connect with 6" flying leads



Male Quick Connect with flying leads can be used to make wire jumpers.

Also available with longer Flying Leads 60-H-C3-0006 -01 Male Pixel Quick Connect with 384" flying leads

For use with RGBW







For use with Pixel







Additional Material

60-12-22AWGSBWN


Weatherproof Wire Nut Silicone Filled



Order 2 per Power Supply.

55-STW02-050-00

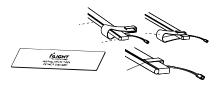
50 ft of 14 gauge wire Black jacket, 2 conductors



Sunlight, moisture resistant, and flame retardant PVC jacket per UL 1277

70-TOL02-001-01

Mounting Clip Installation Tool



Use for installation of Plexineon into Mounting Clips

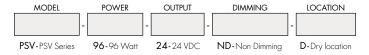


Power Supplies

See fixture and power supply instructions & spec sheet for wiring information. Dimming possible in select models - view Luminii website for list of compatible dimmers.

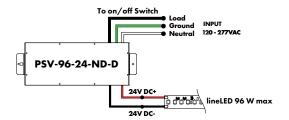
For use with RGB/RGBW/Pixel

Non-Dimming Power Supply 120VAC - 277VAC



Requires a controller and a decoder to work properly

MODELS	96W
Length	8.25"
Width	4.10"
Depth	1.56"



For use with RGB/RGBW

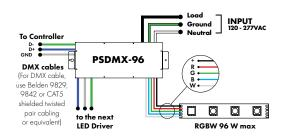
DMX 0% Dimming Power Supplies 120VAC - 277VAC

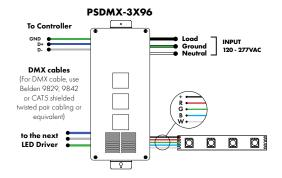


Features eldoLED's LINEARdrive configurable dimmable drivers.

DDMX-RGBW DMX Decoder not required when purchasing this power supply.

MODELS	96W	3X96
Length	14.40"	15.75"
Width	5.20"	6.62"
Depth	2.60"	4.95"





Plexineon Recessed Mount

RGB, RGBW and RGBW Pixel

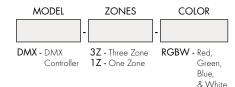


DMX-1Z-RGBW, DMX-3Z-RGBW

RGBW LED 1 or 3 Zone Controller



ORDERING CODE



DMX /Wireless RGB-W wall-mount controller controls DMX lighting fixtures, wireless control of RGB-W lighting fixture or use both simultaneously. Fits in any standard US switch box. Includes all the outputs in the back of the controller.

Control brightness levels with a single touch, personalize and memorize 3 different scenes, and even create 3 variations of white.

Features

- 2 in 1 in-Wall Controller: DMX Control or Wireless RGB-W
- 65,000 Color Options, Dimming and Speed Control
- Memory Function
- 50 Foot Wireless Range
- Easily Fits Standard US Switch Boxes
- Touch Sensitive Glass Surface
- Includes 10 Built in Programs, or Create and Play Your Own

Operating Voltage

12 - 24V DC

Color Parameters

- Brightness
- Saturation
- Primary colors
- Fading
- Color changing speed

Touch DMX Controller

Touchscreen digital LED controller



ORDERING CODE

MODEL

TSDMX-E

TSDMX-E - Touchscreen DMX controller

Programmable advanced DMX512 lighting controller featuring a touch-screen interface. Operates as stand alone controller or integrated with most architectural lighting control systems. Can controller endless DMX512 enabled devices.

Mounts to standard single or dual gang wall box with the included power supply inside the junction box. Terminal block design for power and data connections.

Features

- Sleek glass design which sits 0.43" from the wall
- Graphical color display to show selected environment
- Color/dimmer/speed palette
- Color temperature mixing
- Touch sensitive buttons. No mechanical parts
- Touch sensitive wheel allows for accurate color selection
- Multi-zone microSD memory
- Multi-room control with 500 scenes, 10 zones
- 1024 DMX channels. Control 340 RGB fixtures
- $\bullet\,$ USB & Ethernet connectivity for programming and control

Power Supply

7 VDC (included)

Programmability

PC, Mac, Tablet, Smartphone

Output Signal

DMX512 (1024 channels)

Color Parameters

- Brightness
- Saturation
- Speed of color changing sequence
- Fading / dimming / brightness

Plexineon Recessed Mount RGB, RGBW and RGBW Pixel

DMX Decoder

DMX signal to RGBW decoder (required to operate DMX controller)



ORDERING CODE

MODEL

DDMX-RGBW

DDMX-RGBW - DMX decoder

Translates controller DMX512 programs for RGB and white LED strips.

Unique DMX address for the decoder can be set easily and displayed by the numeric display on the case. Changing and resetting the DMX address requires manual input.

Use power repeater to expand output.

Operating Voltage

12-36 VDC

Power Capacity

up to 96W at 24V

Operating Temperature Range

from -4°F to +122°F in case

Smart Pixel Decoder

SPI signal to DMX signal decoder



ORDERING CODE

MODEL

SR-DMX-SPI

SR-DMX-SPI - Smart Pixel Decoder

The SR-DMX-SPI is a smart LED pixel decoder that controls RGB/RGBW pixel LED strips with SPI signal. Designed with an OLED backlit panel, the pixel controller allows for easy configuration of most settings. Four push buttons are available for control of the LED functions.

*For pixel only.

Features

- 2 in 1 in-Wall Controller: DMX Control or Wireless RGB-W
- SPI signal output for RGB/RGBW pixel light control
- DMX512 controllable and RF/WIFI remote controllable
- Capable of addressing up to 1020 RGB pixels & 765 RGBW pixels
- OLED panel allows for easy configuration

Operating Voltage

12 - 36V DC

Power capacity

up to 96W at 24V

Operating temperature range

from -4°F to +122°F in case