

#### **Features**

- 24VDC Class 2 fixtures made to order up to 144". Fixtures can be linked up to 48' depending on output
- Suitable for undercabinet, millwork, direct view, vanity, architectural reveals, accent lighting and surface mount applications
- Approved for closet/storage space installation per NEC 410.16(Å) (3) and 410.16(C)(5)\*
- · Dot free even illumination with frosted lens and high color quality outputs

- Class 2 listed for damp locations
- High Color Quality options offer premium quality and vibrant colors with R9 values up to 97
- High Efficacy options offer best in class output and efficacy with over 570 lm/ft and up to 103 lm/W
- Proprietary strong bond solder method handles up to 50 lbs of pull force on wire leads and connectors
- 7 Year warranty













#### **Technical Information**

TYPE	F	ligh Color Qual	ity		High I	Efficacy	
OUTPUT OPTIONS	7250	72HO	72VHO	HE48LO	HE48SO	HE48MO	HE48HO
Lumens Output (3000K) (with a Clear Lens)	201 lm/ft	326 lm/ft	396 lm/ft	195 lm/ft	271 lm/ft	361 lm/ft	579 lm/ft
Average Power Consumption (for a 4' section)	2.8 W/ft	4.8 W/ft	6 W/ft	1.9 W/ft	2.8 W/ft	3.5 W/ft	6.5 W/ft
Efficacy	72 lm/W	68 lm/W	66 lm/W	103 lm/W	97 lm/W	103 lm/W	89 lm/W
Max Run Length (in series)	40 ft	31 ft	22 ft	48 ft	42 ft	33 ft	21 ft
Max Ambient Temperature*	50°C	[122°F]	45°C [113°F]		50°C [122°F]		40°C [104°F]

<sup>\*</sup>Max Ambient Temperature to maintain L7O of 50k+ hours. Exceeding Max Ambient Temperature may result in decreased life/output. Consult Technical Support for specific inquiries

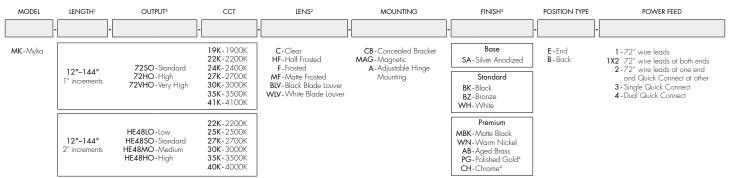
#### High Color Quality (72)

ССТ	Multiplier		TM	-30	
	(reference - 3000K)	CRI	Rf	$R_g$	R <sub>9</sub>
1900K	0.55	96	94	97	90
2200K	0.70	96	95	101	89
2400K	0.72	98	97	101	91
2700K	0.74	97	96	101	91
3000K	1.00	97	95	104	97
3500K	1.02	97	94	105	97
4100K	1.07	97	90	99	97

#### High Efficacy (HE48)

сст	Multiplier		TM	-30	
CCI	(reference - 3000K)	CRI	$R_{f}$	$R_g$	R <sub>9</sub>
2200K	0.73	92	91	97	42
2500K	0.81	93	96	96	62
2700K	0.94	92	90	99	58
3000K	1.00	92	89	99	57
3500K	1.02	92	89	99	60
4000K	1.02	92	86	94	71

#### Ordering Code



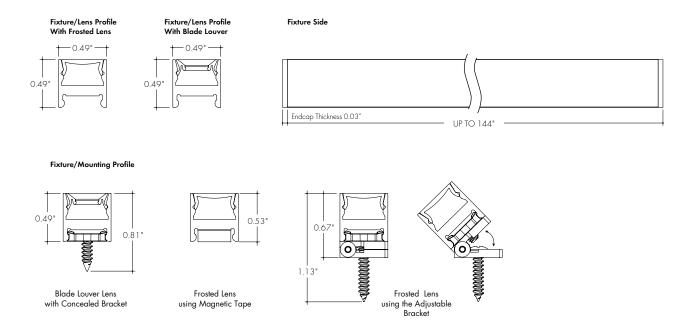
\*LUMINII RESERVES THE RIGHTS TO CHANGE SPECIFICATION & INSTRUCTION WITHOUT NOTICE

<sup>1 -</sup> Custom lengths and increments are available, please consult Inside Sales with specific request.
2 - All High Efficacy options can be used to comply with Title 24 JAB. High Color Quality options can be used to comply with Title 24 JAB depending on Output, CCT, and Lens selections. See multiplier charts to calculate specific efficacies.

Non SA finishes may have extended lead times and price adders. Custom RALs are available, contact Inside Sales with specific request.
 Polished Gold, and Chrome finishes have a maximum fixture length of 96".
 Closel/Slorge Space ratings only available on fixtures with outputs 5.7W/ft or less



#### **Product Dimensions**



#### **Finish Options**

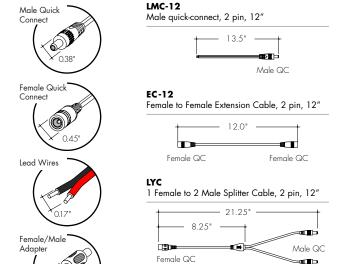
- Finish options are available in a wide variety, allowing for complete customization of style and aesthetic.
- Non Silver Anodized finishes may have extended lead times and price adder.
- Polished Gold and Chrome finishes have a maximum fixture length of 96".
- Custom RALs are available, please consult Inside Sales with specific request.

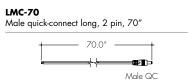


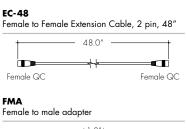


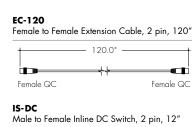
#### **Powerfeeds and Connectors**

#### **Linking and Extension Cable Options**



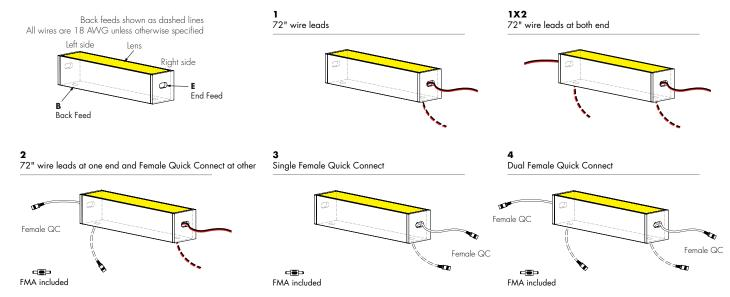




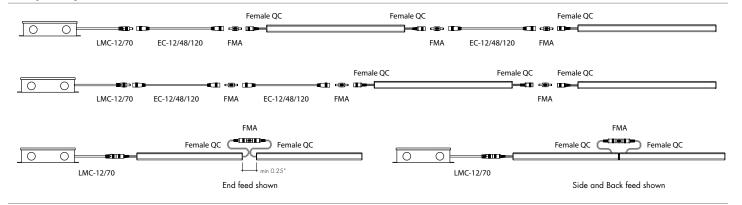




#### **Powerfeeds Position/Type**



#### Sample Layout





## **Light Transmission and Dotting**

#### Lens/Accessory

Output Options	Clear Lens	Half Frosted Lens	Matte Frosted Lens	Frosted Lens	White Blade Louver	Black Blade Louver
72SO	CD	SD	ND	ND	ND	ND
72HO	CD	SD	ND	ND	ND	ND
72VHO	CD	SD	ND	ND	ND	ND
HE48LO	CD	CD	SD	SD	SD	SD
HE48SO	CD	CD	SD	SD	SD	SD
HE48MO	CD	CD	SD	SD	SD	SD
HE48HO	CD	CD	SD	SD	SD	SD
Transmission Percentage	100%	84%	79%	62%	50%	34%



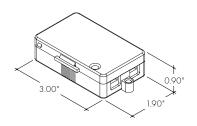
CD - Clear Dotting SD - Slight Dotting ND - No Dotting

#### **Accessory Options**

#### LVSP-4T-BK

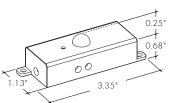
LV-BL-MKC-12-BK

Low Voltage, 4 Terminal Splice Box, Black



# OS-DC-F4-BK

Occupancy Sensor



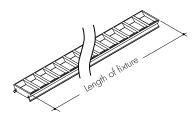
Male Quick Connect, FMA, LMC, LYC, or IS-DC are required for input and output.

# Blade Louver reduces glare at high angle in two directions Also available with complete fixture, use ordering code

This Black louver/lens combo comes in  $12^{\prime\prime}$  increments and sits in place of a Myka lens, not in addition to.

#### LV-BL-MKC-12-WH

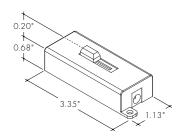
Blade Louver reduces glare at high angle in two directions Also available with complete fixture, use ordering code



This White louver/lens combo comes in 12" increments and sits in place of a Myka lens, not in addition to.

#### DIM-DC-F4-BK

24VDC Low Voltage In-line Dimmer Module



Male Quick Connect, FMA, LMC, LYC, or IS-DC are required for

98.8%

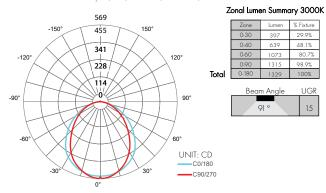


#### **Photometry**

MK-48-30K-72VHO-C Myka, 4ft, 3000K, 72VHO, Clear Lens

Zonal Lumen Summary 3000K 150° 586 56.6% 439 1381 87.2% -120 120° 293 1584 100% 146 15 UNIT: CD -C90/270

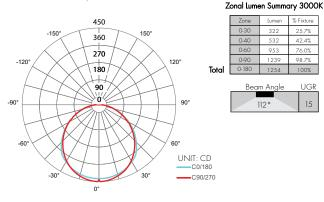
MK-48-30K-72VHO-HF Myka, 4ft, 3000K, 72VHO, Half-Frosted Lens



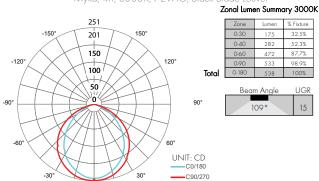
MK-48-30K-72VHO-F Myka, 4ft, 3000K, 72VHO, Frosted Lens

Zonal Lumen Summary 3000K -150 150° 206 -120 120° 138 Total 69 -C90/270

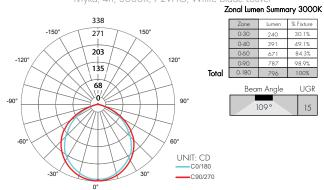
MK-48-30K-72VHO-MF Myka, 4ft, 3000K, 72VHO, Matte-Frosted Lens



MK-48-30K-72VHO-BLV Myka, 4ft, 3000K, 72VHO, Black Blade Louver



MK-48-30K-72VHO-WLV Myka, 4ft, 3000K, 72VHO, White Blade Louver





### **Power Consumption**

Tested at Full Power with PDC Series power supplies.

\*For Back Feed add 4/16" (1/4") to Actual Length. Standard Nominal Lengths offered provide minimal shadowing. For alternate lengths, please consult Inside Sales with specific request.

#### High Color Quality (72)

Nominal	End Feed		Watts		Nominal	End Feed		Watts		Nominal	End Feed		Watts		Nominal	End Feed		Watts	
Length (in)	Actual Length*	so	НО	VHO	Length (in)	Actual Length*	so	но	VHO	Length (in)	Actual Length*	so	НО	VHO	Length (in)	Actual Length*	SO	но	VHO
12	11	2.7	4.4	6.2	47	46 14/16	10.5	17.4	23.1	82	81 10/16	18.3	29.5	38.4	117	116 6/16	25.9	40.8	52.4
13	12 2/16	2.7	4.4	6.2	48	-	_	_	-	83	82 12/16	18.5	29.8	38.8	118	117 8/16	26.1	41.1	52.8
14	13 5/16	2.9	4.8	6.7	49	48 1/16	10.7	17.8	23.5	84	83 15/16	18.7	30.1	39.2	119	118 11/16	26.3	41.4	53.2
15	14 7/16	3.1	5.2	7.3	50	49 3/16	11.1	18.6	24.4	85	-	-	_	-	120	119 13/16	26.5	41.7	53.6
16	15 10/16	3.4	5.6	7.8	51	50 6/16	11.4	18.9	24.9	86	85 1/16	19.2	30.8	40.0	121	121	26.7	42.0	54.0
17	16 12/16	3.6	6.0	8.3	52	51 8/16	11.6	19.3	25.3	87	86 4/16	19.4	31.1	40.4	122	ı	-	-	_
18	17 15/16	3.9	6.5	8.9	53	52 11/16	11.9	19. <i>7</i>	25.7	88	87 6/16	19.6	31.5	40.8	123	122 2/16	27.1	42.6	54.7
19	-	_	_	_	54	53 13/16	12.1	20.1	26.1	89	88 9/16	19.9	31.8	41.1	124	123 5/16	27.3	42.9	55.0
20	19 1/16	4.4	7.3	9.9	55	55	12.3	20.5	26.6	90	89 12/16	20.1	32.2	41.5	125	124 7/16	27.5	43.1	55.4
21	20 4/16	4.6	7.7	10.5	56	-	-	-	_	91	90 14/16	20.4	32.5	41.9	126	125 10/16	27.7	43.4	55.7
22	21 6/16	4.8	8.1	11.0	57	56 2/16	12.8	21.3	27.4	92	-	-	-	_	127	126 12/16	27.9	43.7	56.1
23	22 9/16	5.1	8.6	11.5	58	57 5/16	13.1	21.6	27.8	93	92 1/16	20.6	32.9	42.3	128	127 15/16	28.1	43.9	56.4
24	23 12/16	5.3	9.0	12.1	59	58 7/16	13.3	22.0	28.3	94	93 3/16	21.1	33.6	43.1	129	-	_	-	_
25	24 14/16	5.6	9.4	12.6	60	59 10/16	13.6	22.4	28.7	95	94 6/16	21.3	33.9	43.4	130	129 1/16	28.5	44.5	57.1
26	-	_	_	_	61	60 12/16	13.8	22.8	29.1	96	95 8/16	21.5	34.2	43.8	131	130 4/16	28.7	44.7	57.4
27	26 1/16	5.8	9.8	13.1	62	61 15/16	14.0	23.1	29.6	97	96 11/16	21.8	34.6	44.2	132	131 7/16	28.9	45.0	57.8
28	27 3/16	6.2	10.5	14.1	63	-	_	_	_	98	97 13/16	22.0	34.9	44.6	133	132 9/16	29.1	45.3	58.1
29	28 6/16	6.5	10.9	14.5	64	63 1/16	14.5	23.8	30.5	99	99	22.2	35.2	45.0	134	133 12/16	29.3	45.5	58.4
30	29 8/16	6.7	11.2	15.0	65	64 4/16	14.7	24.1	31.0	100	-	_	_	_	135	134 14/16	29.5	45.7	58.7
31	30 11/16	6.9	11.6	15.5	66	65 6/16	14.9	24.4	31.4	101	100 2/16	22.5	35.9	45.9	136	-	_	-	_
32	31 13/16	<i>7</i> .1	12.0	16.0	67	66 9/16	15.1	24.7	31.9	102	101 5/16	22.7	36.2	46.3	137	136 1/16	29.6	45.9	59.1
33	33	7.3	12.3	16.5	68	67 12/16	15.3	25.0	32.4	103	102 7/16	22.9	36.5	46.7	138	137 3/16	30.0	46.3	59.7
34	-	_	-	-	69	68 14/16	15.5	25.4	32.8	104	103 10/16	23.1	36.8	47.1	139	138 6/16	30.2	46.5	60.0
35	34 2/16	7.8	13.1	17.4	70	-	-	-	-	105	104 12/16	23.3	3 <i>7</i> .1	47.5	140	139 8/16	30.3	46.8	60.3
36	35 5/16	8.0	13.4	17.9	71	70 1/16	15.8	25.7	33.3	106	105 15/16	23.5	37.4	48.0	141	140 11/16	30.5	47.0	60.6
37	36 7/16	8.2	13.8	18.4	72	71 3/16	16.2	26.3	34.2	107	-	-	_	-	142	141 13/16	30.7	47.2	61.0
38	37 10/16	8.4	14.2	18.9	73	72 6/16	16.4	26.6	34.7	108	107 1/16	23.9	38.1	48.8	143	143	30.8	47.4	61.3
39	38 12/16	8.7	14.5	19.3	74	73 8/16	16.6	26.9	35.1	109	108 4/16	24.1	38.4	49.2	144	-	_	-	-
40	39 15/16	8.9	14.9	19.8	75	74 11/16	16.8	27.3	35.5	110	109 7/16	24.3	38.7	49.6	_				
41	-	_	_	_	76	75 13/16	1 <i>7</i> .1	27.6	35.9	111	110 9/16	24.5	39.0	50.0					
42	41 1/16	9.3	15.6	20.7	77	77	17.3	27.9	36.3	112	111 12/16	24.8	39.3	50.4					
43	42 4/16	9.6	16.0	21.2	78	-	_	_	_	113	112 14/16	25.0	39.6	50.8					
44	43 6/16	9.8	16.4	21.7	79	78 2/16	17.7	28.5	37.2	114	_	_	-	-	_				
45	44 9/16	10.0	16.7	22.1	80	79 5/16	17.9	28.9	37.6	115	114 1/16	25.2	39.9	51.2					
46	45 12/16	10.2	1 <i>7</i> .1	22.6	81	80 7/16	18.1	29.2	38.0	116	115 3/16	25.6	40.5	52.0	-				



### **Power Consumption**

Tested at Full Power with PDC Series power supplies.

#### High Efficacy (HE48)

Nominal	End Feed		W	atts		Nominal	End Feed		W	atts		Nominal	End Feed		W	atts		Nominal	End Feed		Wo	atts	
Length (in)	Actual Length*	LO	so	МО	НО	Length (in)	Actual Length*	LO	so	МО	но	Length (in)	Actual Length*	LO	so	МО	НО	Length (in)	Actual Length*	LO	so	МО	но
12	10 9/16	1.7	2.5	3.5	5.7	47	46 9/16	6.9	10.7	13.3	24.7	82	_	_	-	-	-	117	116 9/16	17.3	27.3	33.7	57.9
13	12 9/16	1.7	2.5	3.5	5.7	48	-	_	_	_	_	83	82 9/16	12.5	19.9	23.9	42.2	118	_	_	-	-	_
14	-	_	_	_	-	49	48 9/16	<i>7</i> .1	11.2	13.9	25.4	84	_	_	_	-	_	119	118 9/16	17.5	27.7	34.3	58.7
15	14 9/16	2.0	3.0	4.0	7.2	50	-	-	-	-	-	85	84 9/16	12.8	20.3	24.5	43.1	120	-	-	_	-	_
16	-	-	_	-	-	51	50 9/16	7.4	11.7	14.5	26.3	86	_	_	_	-	-	121	120 9/16	1 <i>7</i> .8	28.1	34.9	59.6
17	16 9/16	2.4	3.5	4.6	8.7	52	-	_	_	-	_	87	86 9/16	13.1	20.8	25.1	44.1	122	-	-	_	-	_
18	-	-	-	-	-	53	52 9/16	7.7	12.3	15.1	27.4	88	-	-	-	-	-	123	122 9/16	18.1	28.6	35.5	60.5
19	18 9/16	2.7	3.9	5.2	10.2	54	-	-	_	-	_	89	88 9/16	13.4	21.3	25.7	45.0	124	-	-	-	-	_
20	-	-	-	-	-	55	54 9/16	8.0	12.9	15.7	28.5	90	-	_	-	-	_	125	124 9/16	18.3	29.0	36.0	62.1
21	20 9/16	3.0	4.4	5.8	11. <i>7</i>	56	-	-	-	-	-	91	90 9/16	13. <i>7</i>	21.7	26.3	46.0	126	-	-	-	-	_
22	-	-	-	-	-	57	56 9/16	8.4	13.5	16.4	29.5	92	-	-	-	-	-	127	126 9/16	18.4	29.5	36.6	63.8
23	22 9/16	3.4	4.9	6.4	13.2	58	-	-	-	-	-	93	92 9/16	14.0	22.1	26.9	47.0	128	-	-	-	-	_
24	-	-	-	-	-	59	58 9/16	8.7	14.0	17.0	30.6	94	-	_	-	-	-	129	128 9/16	18.6	29.9	37.2	65.4
25	24 9/16	3.7	5.4	7.0	14.7	60	-	-	-	-	-	95	94 9/16	14.3	22.6	27.5	47.9	130	-	-	-	-	-
26	-	_	_	_	_	61	60 9/16	9.0	14.6	17.6	31.6	96	-	_	_	-	_	131	130 9/16	18.8	30.4	37.7	67.0
27	26 9/16	4.1	5.9	7.5	15.8	62	-	-	-	-	-	97	96 9/16	14.4	22.8	27.8	48.4	132	-	-	-	-	_
28	-	-	-	_	_	63	62 9/16	9.4	15.2	18.2	32.6	98	-	_	_	-	_	133	132 9/16	18.9	30.8	38.3	68.6
29	28 9/16	4.4	6.4	8.1	16.8	64	-	-	-	-	-	99	98 9/16	14.7	23.3	28.5	49.4	134	-	-	-	-	_
30	-	_	_	-	_	65	64 9/16	9.7	15.6	18.7	33.7	100	-	_	_	-	-	135	134 9/16	19.1	31.2	38.9	70.2
31	30 9/16	4.8	6.9	8.7	17.9	66	-	-	-	-	-	101	100 9/16	15.0	23.7	29.0	50.4	136	-	-	-	-	_
32	-	-	-	-	-	67	66 9/16	10.0	16.1	19.2	34.7	102	-	-	-	-	-	137	136 9/16	19.3	31.8	39.4	70.7
33	32 9/16	5.0	7.2	9.0	18.5	68	-	-	-	-	-	103	102 9/16	15.3	24.1	29.6	51.3	138	-	-	-	-	-
34	-	-	-	-	-	69	68 9/16	10.4	16.5	19.8	35.7	104	_	-	-	-	-	139	138 9/16	19.5	32.3	40.0	71.2
35	34 9/16	5.4	7.7	9.6	19.5	70	-	-	-	-	-	105	104 9/16	15.6	24.6	30.2	52.3	140	-	-	-	-	_
36	-	-	-	-	-	71	70 9/16	10.7	17.0	20.3	36.7	106	_	-	_	-	-	141	140 9/16	19.8	32.8	40.6	71.8
37	36 9/16	5.7	8.2	10.2	20.6	72	-	-	-	-	-	107	106 9/16	15.8	25.0	30.7	53.2	142	-	-	-	-	_
38	-	-	_	-	-	73	72 9/16	11.0	17.4	20.8	37.7	108	_	-	_	-	-	143	142 9/16	20.0	33.3	41.1	72.3
39	38 9/16	6.0	8.7	10.8	21.5	74	-	-	_	-	-	109	108 9/16	16.1	25.5	31.3	54.2	144	-	-	_	-	_
40	-	-	_	-	-	75	74 9/16	11.3	17.9	21.4	38.7	110	-	-	_	-	-						
41	40 9/16	6.2	9.2	11.4	22.3	76	-	-	_	_	_	111	110 9/16	16.4	25.9	31.9	55.2						
42	-	-	_	_	-	77	76 9/16	11.6	18.4	22.0	39.6	112	-	_	_	-	-						
43	42 9/16	6.4	9.7	12.0	23.1	78	-	-	_	-	_	113	112 9/16	16.7	26.4	32.5	56.1						
44	-	_	_	_	_	79	78 9/16	11.9	18.9	22.7	40.5	114	-	_	_	-	-						
45	44 9/16	6.7	10.2	12.6	23.9	80	-	-	_	-	-	115	114 9/16	1 <i>7</i> .0	26.8	33.1	57.0						
46	-	-	-	-	-	81	80 9/16	12.2	19.4	23.3	41.4	116	-	_	-	-	-						

<sup>\*</sup>For Back Feed add 4/16" (1/4") to Actual Length. Standard Nominal Lengths offered provide minimal shadowing. For alternate lengths, please consult Inside Sales with specific request.



# **Voltage Drop Calculator**

The below chart assumes nominal voltage of 24 Volts and a Voltage Drop Allowance of 3% through the wire

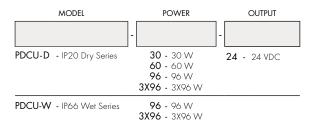
Wattage		Maxi	mum Wire Lengt	h From Power Su	pply to Start of R	un [ft]	
[W]	12 AWG	14 AWG	16 AWG	18 AWG	20 AWG	22 AWG	24 AWG
5	1088.2	684.4	430.3	270.6	170.2	107.1	67.3
10	544.1	342.2	215.1	135.3	85.1	53.5	33.7
15	362.7	228.1	143.4	90.2	56.7	35.7	22.4
20	272.0	171.1	107.6	67.7	42.6	26.8	16.8
25	217.6	136.9	86.1	54.1	34.0	21.4	13.5
30	181.4	114.1	71.7	45.1	28.4	17.8	11.2
35	155.5	97.8	61.5	38.7	24.3	15.3	9.6
40	136.0	85.5	53.8	33.8	21.3	13.4	8.4
45	120.9	76.0	47.8	30.1	18.9	11.9	7.5
50	108.8	68.4	43.0	27.1	17.0	10.7	6.7
55	98.9	62.2	39.1	24.6	15.5	9.7	6.1
60	90.7	57.0	35.9	22.6	14.2	8.9	5.6
65	83.7	52.6	33.1	20.8	13.1	8.2	5.2
70	77.7	48.9	30.7	19.3	12.2	7.6	4.8
75	72.5	45.6	28.7	18.0	11.3	7.1	4.5
80	68.0	42.8	26.9	16.9	10.6	6.7	4.2
85	64.0	40.3	25.3	15.9	10.0	6.3	4.0
90	60.5	38.0	23.9	15.0	9.5	5.9	3.7
96	56.7	35.6	22.4	14.1	8.9	5.6	3.5



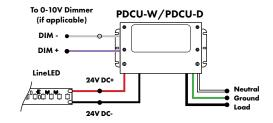
#### **Power Supplies**

See Power Supply instructions and spec sheet for wiring information. For a complete list of compatible dimmers, see Compatible Dimming Chart on the Resources page.

#### Universal Power Supply 1% 120VAC - 277VAC



0-10V dims down to 1%, MLV/ELV/TRIAC dims down to 1%. For a complete list of compatible dimmers, see <u>Compatible Dimming Chart</u> on the Resources page.



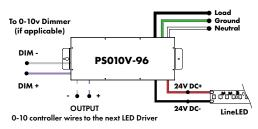
MODELS	PDCU-W 96W	PDCU-W 3X96W	PDCU-D 30W	PDCU-D 60W	PDCU-D 96W	PDCU-D 3X96W
Length	8.66"	11.85"	6.10"	7.93"	8.25"	9.57"
Width	3.73"	4.32"	3.35"	3.35"	4.10"	5.94"
Depth	1.61"	1.81"	1.33	1.32"	1.56"	1.13"

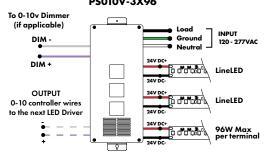
MODELS

#### 0-10V Dimming Power Supplies 0.1% 120VAC - 277VAC



0		PS010V-3X96
- 24 VDC LIN - Linear LOG - Logarithmic	Depth	
-	Width	Width 5.20"
DUTPUT DIMMING	Length	<b>Length</b> 14.40"






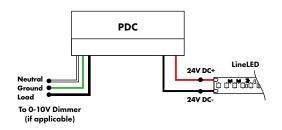
96W

3X96

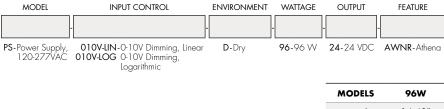
#### Triac, MLV, & ELV Compatible Dimmers



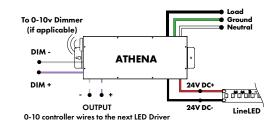
MODELS	96W
Length	8.25"
Width	4.10"
Depth	1.56"



#### Athena 0-10V LED Driver









#### **Power Supplies**

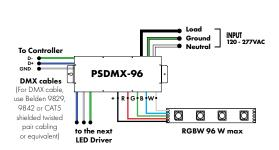
See Power Supply instructions and spec sheet for wiring information. For a complete list of compatible dimmers, see Compatible Dimming Chart on the Resources page.

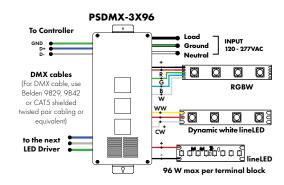
#### DMX Dimming Power Supplies 120VAC - 277VAC



Features eldoLED's LINEARdrive configurable dimmable drivers

MODELS	96W	3X96
Length	14.40"	15.75"
Width	5.20"	6.62"
Depth	2.60"	4.95"



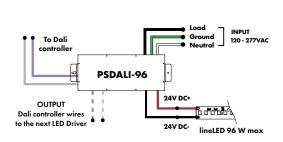


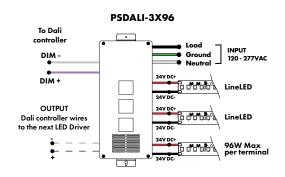
#### DALI 0% Dimming Power Supplies 120VAC - 277VAC



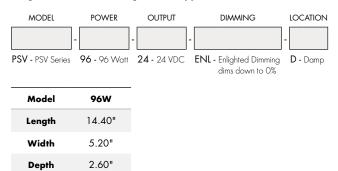
Features eldoLED's LINEARdrive configurable dimmable drivers

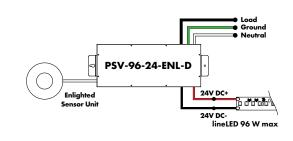
Model	96W	3X96
Length	14.40"	15.75"
Width	5.20"	6.62"
Depth	2.60"	4.95"





#### Enlighted Enabled Dimming Power Supplies 120VAC - 277VAC



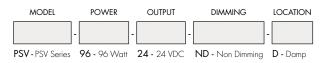




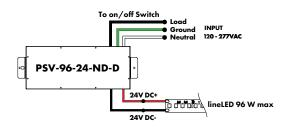
#### **Power Supplies**

See Power Supply instructions and spec sheet for wiring information. For a complete list of compatible dimmers, see Compatible Dimming Chart on the Resources page.

#### Non-Dimming Power Supply 120VAC - 277VAC



MODELS	96W
Length	14.40"
Width	5.20"
Depth	2.60"



# **\$\text{LUTRON}**

Luminii is a Lutron OEM Advantage Partner

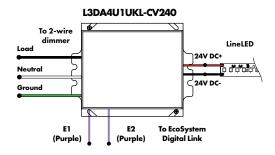
#### **Lutron Power Supplies 1%**

MODEL

## L3DA4U1UKL-CV240

 $Hi\text{-lume}^{TM}$  1% EcoSystem Voltage LED driver 40W max

MODELS	L3DA4U1UKL-CV240
Length	4.98"
Width	4.00"
Depth	2.62"



# **<b>%LUTRON**®

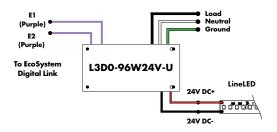
Luminii is a Lutron OEM Advantage Partner

#### **Lutron Power Supplies 0.1%**

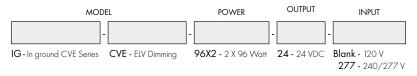
MODEL

L3D0-96W24V-U	
Hilume™ 0.1% EcoSystem Voltage LED Driver with Soft-On, Fade-to-Black™	
96W max	

MODELS	L3D0
Length	10.50"
Width	5.50"
Depth	2.00"



#### **In-Ground Power Supplies**



Dims down to 0%

MODELS	Dual Circuit
Length	8.40"
Width	8.30"
Depth	8.10"

