Models MKRA-XX

Please read all instructions prior to installation and keep for future reference!

- 1. PRODUCT TO BE INSTALLED BY A QUALIFIED ELECTRICIAN.
- 2. USE ONLY WITH CLASS 2 POWER UNIT.
- 3. 24 VOLTS DC.
- 4. SUITABLE FOR DAMP LOCATIONS.
- 5. SUITABLE FOR INSTALLATION WITHIN THE CLOSET STORAGE
- 6. TYPE IC (CEILING & WALL).
 7. SUITABLE FOR GROUND MOUNTED-RECESSED, ACCESS ABOVE CEILING REQUIRED.

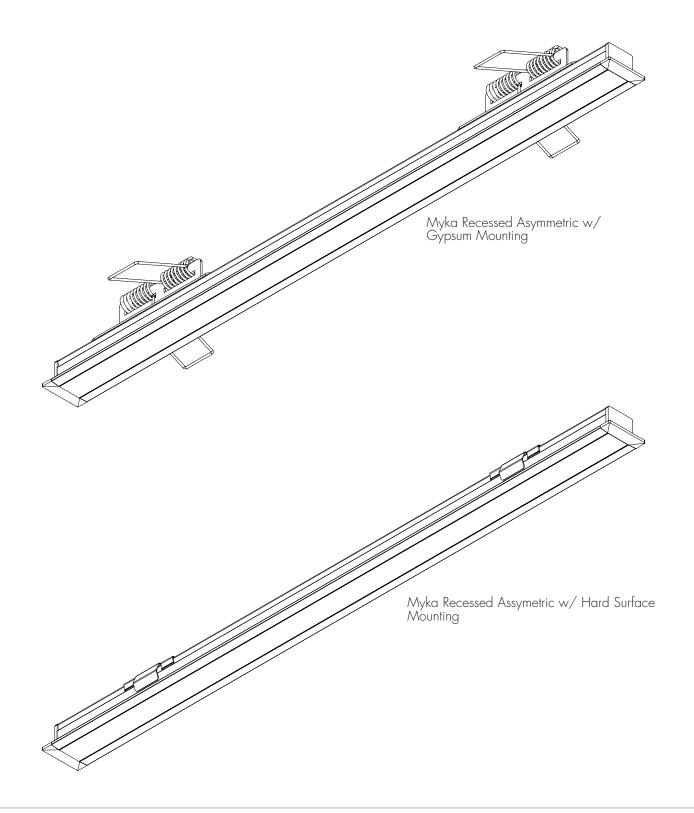
PLENUM FOR SUCH USE IN ACCORDANCE WITH UL2043

REVO.4 03082024

1/4



Niles, IL 60714 T 224.333.6033 F 224.757.7557 info@luminii.com www.luminii.com



Models MKRA-XX

Please read all instructions prior to installation and keep for future reference!

- 1. PRODUCT TO BE INSTALLED BY A QUALIFIED ELECTRICIAN.
- 2. USE ONLY WITH CLASS 2 POWER UNIT.
- 3. 24 VOLTS DC.
- 4. SUITABLE FOR DAMP LOCATIONS.
- 5. SUITABLE FOR INSTALLATION WITHIN THE CLOSET STORAGE SPACE.
- 6. TYPE IC (CEILING & WALL).
- 7. SUITABLE FOR GROUND MOUNTED-RECESSED, ACCESS ABOVE CEILING REQUIRED.

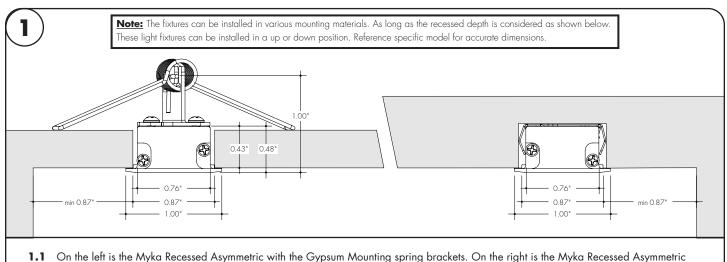
WITH UL2043

REVO.4 03082024

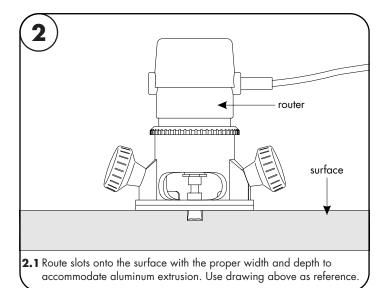
2/4

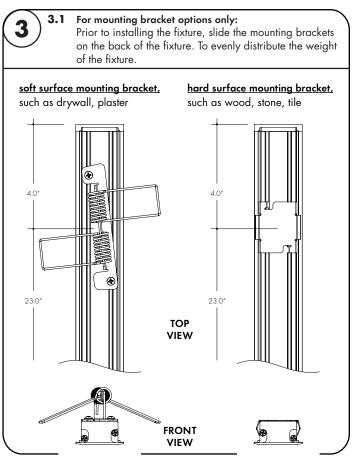


www.luminii.com



On the left is the Myka Recessed Asymmetric with the Gypsum Mounting spring brackets. On the right is the Myka Recessed Asymmetric with the Hard Surface Mounting brackets.





Models MKRA-XX

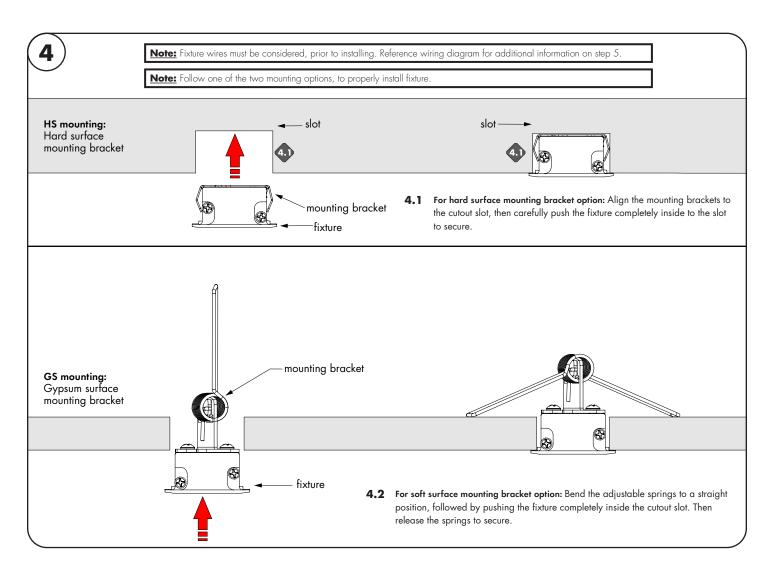
Please read all instructions prior to installation and keep for future reference!

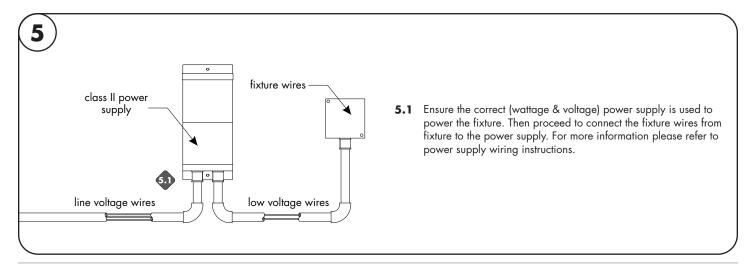
- 1. PRODUCT TO BE INSTALLED BY A QUALIFIED ELECTRICIAN.
- 2. USE ONLY WITH CLASS 2 POWER UNIT.
- 3. 24 VOLTS DC.
- 4. SUITABLE FOR DAMP LOCATIONS.
- 5. SUITABLE FOR INSTALLATION WITHIN THE CLOSET STORAGE
- 6. TYPE IC (CEILING & WALL).
- CEILING REQUIRED.

7777 Merrimac Ave Niles, IL 60714 T 224.333.6033 F 224.757.7557 info@luminii.com www.luminii.com

₩ IIIUMir

REVO.4 03082024 WITH UL2043 7. SUITABLE FOR GROUND MOUNTED-RECESSED, ACCESS ABOVE 3 / 4





Models MKRA-XX

Please read all instructions prior to installation and keep for future reference!

- 1. PRODUCT TO BE INSTALLED BY A QUALIFIED ELECTRICIAN.
- 2. USE ONLY WITH CLASS 2 POWER UNIT.
- 3. 24 VOLTS DC.
- 4. SUITABLE FOR DAMP LOCATIONS.
- 5. SUITABLE FOR INSTALLATION WITHIN THE CLOSET STORAGE SPACE.
- 6. TYPE IC (CEILING & WALL).
- 7. SUITABLE FOR GROUND MOUNTED-RECESSED, ACCESS ABOVE CEILING REQUIRED.

PLENUM FOR SUCH USE IN ACCORDANCE WITH UL2043

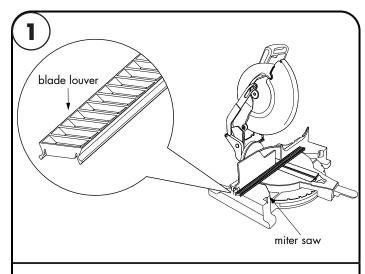
REVO.4 03082024

4/4

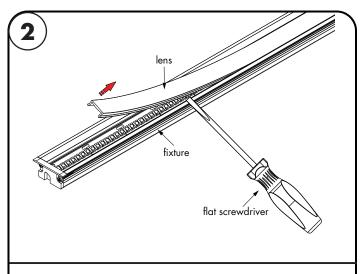


www.luminii.com

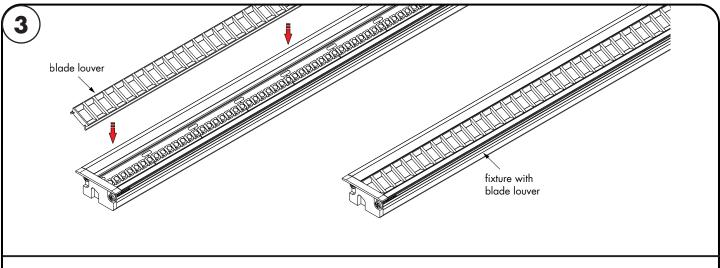
Blade Louver Installation



1.1 Use miter saw to cut the blade louver into desired length. Make sure blade louver and fixture lens are the same length.



2.1 Use a flat screwdriver to remove the fixture lens.



3.1 Snap the blade louver onto fixture.