## Myka - Installation Instructions

### Models MK-XX

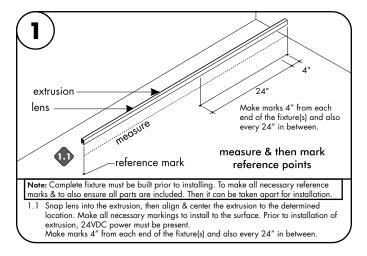
#### Please read all instructions prior to installation and keep for future reference!

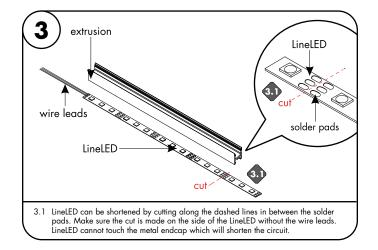
1. PRODUCT TO BE INSTALLED BY A QUALIFIED ELECTRICIAN. 5. SURFACE MOUNT ONLY

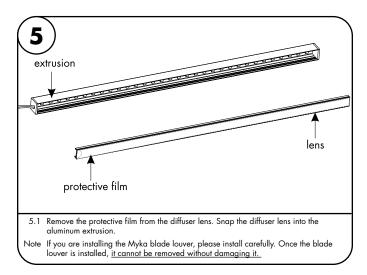
- 2. USE ONLY WITH CLASS 2 POWER UNIT.
- 3. 24 VOLTS DC
- 4. SUITABLE FOR DAMP LOCATIONS.
- 6. SUITABLE FOR INSTALLATION WITHIN THE CLOSET STORAGE SPACE.
- 7. INHERENTLY PROTECTED

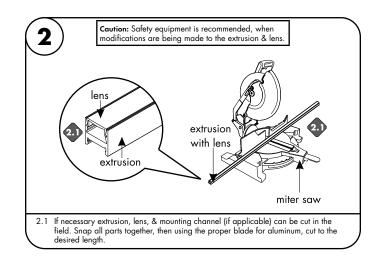
7777 Merrimac Ave Niles, IL 60714 T 224.333.6033 F 224.757.7557 info@luminii.com www.luminii.com

🐏 💷 Uminii





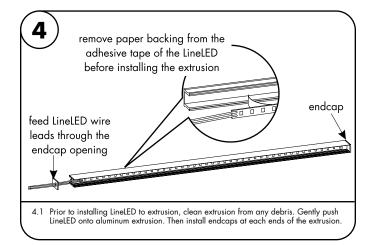


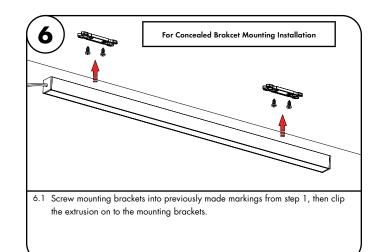


REVO.2

06062024

1/2





# Myka - Installation Instructions

### Models MK-XX

### Please read all instructions prior to installation and keep for future reference!

1. PRODUCT TO BE INSTALLED BY A QUALIFIED ELECTRICIAN. 5. SURFACE MOUNT ONLY

- 2. USE ONLY WITH CLASS 2 POWER UNIT.
- 3. 24 VOLTS DC.
- 4. SUITABLE FOR DAMP LOCATIONS.
- 6. SUITAGE MOUNT CITED
  6. SUITAGE FOR INSTALLATION WITHIN THE CLOSET STORAGE SPACE.
- 7. INHERENTLY PROTECTED

REV0.2 06062024

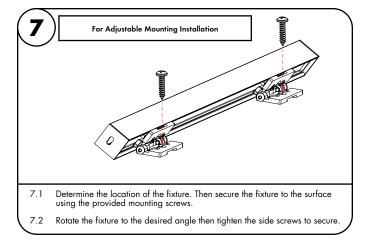
LISTED

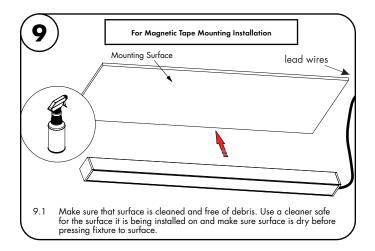
2/2

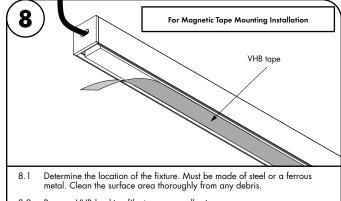
Niles, IL 60714 T 224.333.6033 F 224.757.7557 info@luminii.com www.luminii.com

7777 Merrimac Ave

🐏 📕 Uminii







8.2 Remove VHB backing film to expose adhesive.

