





Features

LLRGBW36 is a small profile LED strip incorporating 4 discrete emitters in each LED - red, green, blue, and 3000K white. Increased pitch provides more continuous light, while a High Output option offers incredible brightness. 36 LEDs per foot. Luminii attention to color quality provides balanced output across the color gamut, as well as true, balanced white.

Mounting

LLED strip is equipped with 3M[™] adhesive transfer tape (9472LE).

Applications

Indoor only - millwork, cove, architectural reveals, undercabinet, display case, handrail, accent lighting.

Approvals

Class 2 damp listed

Operating voltage 24 VDC

Life (L70) 50,000 hours

Warranty 5 years



Technical Specifications

ТҮРЕ	LLRGBW36		
OUTPUT OPTIONS	SO	но	
Lumens Output (all channels full on)	212 lm/ft	351 lm/ft	
Average Power Consumption (for a 4' section)	4 W/ft	7.6 W/ft	
Cutting Increment (in)	1.97"		
Pitch Length	0.33″		
Efficacy	53 lm/W	46 lm/W	
Max Run Length (in series)	26 ft	13 ft	
Dimensions	0.39″ W x 0.07″ H		

RGBW (3000K)					
_	TM-30				
Таре	CRI	Rf	Rg	Rg	
LLRGBW36-SO	95	94	106	82	
LLRGBW36-HO	95	93	106	84	

Color	Dominant Wavelength	RGBW36SO	RGBW36HO
Red	620nm	35 lm/ft	63 lm/ft
Green	525nm	95 lm/ft	164 lm/ft
Blue	467nm	21 lm/ft	33 lm/ft
White	NA	67 lm/ft	110 lm/ft

Section Start/End Options

SL Soldered lead wires (72")




NC No connector



-

LF Lead Female 3" cable

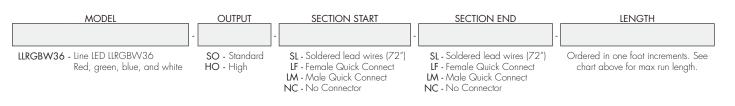


107

LM Lead Male 3" cable



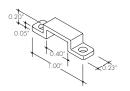
Ordering Code

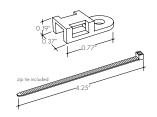




Accessories

CL1 Mounting clip **LL.ZIP** Cable/Wire Strain Relief Clip



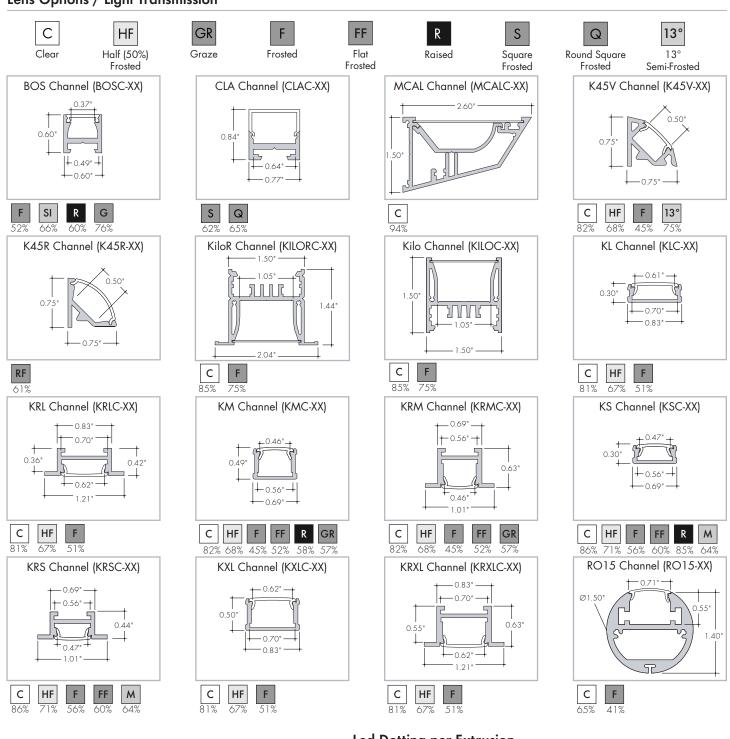


Recommended every 12" when LineLED strip is facing down

LineLED RGBW 36



Lens Options / Light Transmission



Installation


All mounting channels are field cuttable using miter saw with circular blade suitable for cutting aluminum.

Ordering

Extrusions are sold separately. View respective specsheets for details on ordering extrusions and their accessories (endcaps, mounting brackets, etc).

Led Dotting per Extrusion using the frosted lens option

Extrusion	LLRGBW36
KSC, KRSC	CD
KMC, KRMC, K45VC, K45RC	ND
KXLC, KRXLC	ND
KLC, KRLC	ND
RO	ND
BOSC	ND
CLAC	ND
KILOC, KILORC	ND



ND - No Dotting

page 3 of 9 REV0.4 01242024



Power Consumption

Tested at full power with PDC Series power supplies.

Sominal LengthW/ftTotal watargeNominal LengthW/ftTotal watarge14.04.07.37.323.67.37.214.533.810.07.32.343.810.07.32.343.810.07.33.653.810.07.33.663.810.97.33.663.922.37.44.873.927.47.35.963.83.087.23.573.83.087.23.673.927.47.35.983.83.087.23.693.83.087.23.6103.92.747.35.6113.84.046.87.2133.74.86.48.0143.75.85.6153.56.35.1163.65.15.5173.56.35.5183.55.65.5193.47.1133.47.1133.27.3143.17.5153.27.3163.17.5173.17.5183.27.5193.47.1193.17.5193.2		LLRGBW36				
1 4.0 4.0 7.3 7.3 2 3.6 7.3 7.2 14.5 3 3.8 11.0 7.3 21.3 4 3.9 15.1 7.4 28.8 5 3.8 18.9 7.3 35.9 6 3.9 23.5 7.4 44.8 7 3.9 27.4 7.3 51.9 8 3.8 30.8 7.2 57.2 9 3.8 30.8 7.2 57.2 9 3.8 30.8 7.2 57.2 9 3.8 34.0 6.8 61.4 10 3.9 38.6 6.9 68.7 11 3.8 41.9 6.8 74.8 12 3.8 45.5 6.6 79.2 13 3.7 54.6 58.1 53.5 15 3.5 63.6 59.7 50.3 18 3.5			so	но		
2 3.6 7.3 7.2 14.5 3 3.8 11.0 7.3 21.3 4 3.9 15.1 7.4 28.8 5 3.8 18.9 7.3 35.9 6 3.9 23.5 7.4 44.8 7 3.9 27.4 7.3 51.9 8 3.8 30.8 7.2 57.2 9 3.8 30.8 7.2 57.2 9 3.8 30.8 7.2 57.2 9 3.8 34.0 6.8 61.4 10 3.9 38.6 6.9 68.7 11 3.8 41.9 6.8 74.8 12 3.8 45.5 6.6 79.2 13 3.7 48.6 6.4 83.0 14 3.7 54.6 58.1 57.5 15 3.7 54.6 57.5 56.7 10 3.4	Nominal Length	W/ft	Total wattage	W/ft	Total wattage	
3 3.8 11.0 7.3 21.3 4 3.9 15.1 7.4 28.8 5 3.8 18.9 7.3 35.9 6 3.9 23.5 7.4 44.8 7 3.9 27.4 7.3 51.9 8 3.8 30.8 7.2 57.2 9 3.8 34.0 6.8 61.4 10 3.9 38.4 30.8 7.2 57.2 9 3.8 34.0 6.8 61.4 10 3.9 38.6 6.9 68.7 11 3.8 41.9 6.8 74.8 12 3.8 45.5 6.6 79.2 13 3.7 51.8 3.0 3.0 14 3.7 51.8 3.5 63.6 19 3.5 65.7 3.3 73.1 21 3.4 71.4 3.2 22 3.3	1	4.0	4.0	7.3	7.3	
4 3.9 15.1 7.4 28.8 5 3.8 18.9 7.3 35.9 6 3.9 23.5 7.4 44.8 7 3.9 27.4 7.3 51.9 8 3.8 30.8 7.2 57.2 9 3.8 34.0 6.8 61.4 10 3.9 38.6 6.9 68.7 11 3.8 41.9 6.8 74.8 12 3.8 45.5 6.6 79.2 13 3.7 48.6 6.4 83.0 14 3.7 51.8 53.7 54.6 15 3.7 54.6 58.1 55.6 16 3.6 58.1 55.6 57.7 20 3.4 68.2 55.7 56.5 21 3.3 73.1 51.8 56.5 22 3.3 73.1 51.8 56.5 23 3.2	2	3.6	7.3	7.2	14.5	
5 3.8 18.9 7.3 35.9 6 3.9 23.5 7.4 44.8 7 3.9 27.4 7.3 51.9 8 3.8 30.8 7.2 57.2 9 3.8 34.0 6.8 61.4 10 3.9 38.6 6.9 68.7 11 3.8 41.9 6.8 74.8 12 3.8 45.5 6.6 79.2 13 3.7 48.6 6.4 83.0 14 3.7 51.8 58.1 58.1 15 3.7 54.6 58.1 59.5 16 3.6 58.1 56.7 50.3 56.7 20 3.4 68.2 51.1 51.4 51.4 51.4 51.4 51.4 51.4 51.4 51.4 51.4 51.4 51.4 51.4 51.4 51.4 51.4 51.4 51.5 51.5 51.5	3	3.8	11.0	7.3	21.3	
6 3.9 23.5 7.4 44.8 7 3.9 27.4 7.3 51.9 8 3.8 30.8 7.2 57.2 9 3.8 34.0 6.8 61.4 10 3.9 38.6 6.9 68.7 11 3.8 41.9 6.8 74.8 12 3.8 45.5 6.6 79.2 13 3.7 48.6 6.4 83.0 14 3.7 51.8 51.8 53.0 15 3.7 54.6 58.1 51.8 16 3.6 58.1 55.1 56.7 19 3.5 65.7 50.3 55.1 19 3.5 65.7 50.3 51.8 12 3.3 73.1 51.9 51.9 21 3.4 68.2 51.8 51.8 19 3.5 65.7 50.5 51.8 21 <td< th=""><td>4</td><td>3.9</td><td>15.1</td><td>7.4</td><td>28.8</td></td<>	4	3.9	15.1	7.4	28.8	
7 3.9 27.4 7.3 51.9 8 3.8 30.8 7.2 57.2 9 3.8 34.0 6.8 61.4 10 3.9 38.6 6.9 68.7 11 3.8 41.9 6.8 74.8 12 3.8 45.5 6.6 79.2 13 3.7 48.6 6.4 83.0 14 3.7 51.8 51.8 51.9 15 3.7 54.6 64.4 83.0 16 3.6 58.1 51.8 51.8 51.8 17 3.5 60.3 58.1 51.8 51.8 51.8 51.9 51.8 51.9 </th <td>5</td> <td>3.8</td> <td>18.9</td> <td>7.3</td> <td>35.9</td>	5	3.8	18.9	7.3	35.9	
8 3.8 30.8 7.2 57.2 9 3.8 34.0 6.8 61.4 10 3.9 38.6 6.9 68.7 11 3.8 41.9 6.8 74.8 12 3.8 45.5 6.6 79.2 13 3.7 48.6 6.4 83.0 14 3.7 51.8 58.1 58.1 15 3.7 54.6 58.1 54.6 19 3.5 60.3 58.1 54.6 19 3.5 65.7 54.6 54.6 19 3.5 65.7 54.6 54.6 11 3.4 68.2 54.6 54.6 19 3.5 65.7 54.6 54.6 11 3.4 71.4 54.6 54.6 19 3.5 65.7 54.6 54.6 11 3.4 71.4 54.6 54.6 12	6	3.9	23.5	7.4	44.8	
9 3.8 34.0 6.8 61.4 10 3.9 38.6 6.9 68.7 11 3.8 41.9 6.8 74.8 12 3.8 45.5 6.6 79.2 13 3.7 48.6 6.4 83.0 14 3.7 51.8 51.8 51.8 51.8 51.8 15 3.7 54.6 58.1 56.7 56.3 56.7 17 3.5 60.3 58.1 56.7 56.7 56.7 56.7 56.7 56.7 51.8 57.1 51.9 51.9 56.7 56.7 56.7 56.7 56.7 56.7 56.7 56.7 56.7 56.7 57.1 51.9 56.7 56.7 56.7 57.1 51.9 56.7 56.7 57.1 57.1 57.1 57.1 57.1 57.1 57.1 57.1 57.1 57.1 57.1 57.1 57.1 57.1 57.1 57.1 </th <td>7</td> <td>3.9</td> <td>27.4</td> <td>7.3</td> <td>51.9</td>	7	3.9	27.4	7.3	51.9	
10 3.9 38.6 6.9 68.7 11 3.8 41.9 6.8 74.8 12 3.8 45.5 6.6 79.2 13 3.7 48.6 6.4 83.0 14 3.7 51.8 51.8 51.8 51.8 15 3.7 54.6 58.1 51.8	8	3.8	30.8	7.2	57.2	
11 3.8 41.9 6.8 74.8 12 3.8 45.5 6.6 79.2 13 3.7 48.6 6.4 83.0 14 3.7 51.8 51.8 51.8 51.8 15 3.7 54.6 58.1 56.7 51.8 51.8 56.7 51.8 56.7 56.7 56.7 56.7 51.4 51.4 56.7 56.7 56.7 56.7 51.3 56.7 56.7 51.4 56.7 56.7 56.7 51.3 56.7 56.7 56.7 56.7 57.1 51.4 56.7 <td>9</td> <td>3.8</td> <td>34.0</td> <td>6.8</td> <td>61.4</td>	9	3.8	34.0	6.8	61.4	
12 3.8 45.5 6.6 79.2 13 3.7 48.6 6.4 83.0 14 3.7 51.8 51.8 51.8 51.8 15 3.7 54.6 58.1 51.8	10	3.9	38.6	6.9	68.7	
13 3.7 48.6 6.4 83.0 14 3.7 51.8 15 3.7 54.6 16 3.6 58.1 17 3.5 60.3 18 3.5 63.6 19 3.5 65.7 20 3.4 68.2 21 3.4 71.4 22 3.3 73.1 23 3.2 73.9 24 3.1 75.2 25 3.2 78.6	11	3.8	41.9	6.8	74.8	
14 3.7 51.8 15 3.7 54.6 16 3.6 58.1 17 3.5 60.3 18 3.5 63.6 19 3.5 65.7 20 3.4 68.2 21 3.4 71.4 22 3.3 73.1 23 3.2 73.9 24 3.1 75.2 25 3.2 78.6	12	3.8	45.5	6.6	79.2	
153.754.6163.658.1173.560.3183.563.6193.565.7203.468.2213.373.1233.273.9243.175.2253.278.6	13	3.7	48.6	6.4	83.0	
163.658.1173.560.3183.563.6193.565.7203.468.2213.471.4223.373.1233.273.9243.175.2253.278.6	14	3.7	51.8	_		
173.560.3183.563.6193.565.7203.468.2213.471.4223.373.1233.273.9243.175.2253.278.6	15	3.7	54.6	-		
183.563.6193.565.7203.468.2213.471.4223.373.1233.273.9243.175.2253.278.6	16	3.6	58.1	-		
19 3.5 65.7 20 3.4 68.2 21 3.4 71.4 22 3.3 73.1 23 3.2 73.9 24 3.1 75.2 25 3.2 78.6	17	3.5	60.3	-		
203.468.2213.471.4223.373.1233.273.9243.175.2253.278.6	18	3.5	63.6	-		
21 3.4 71.4 22 3.3 73.1 23 3.2 73.9 24 3.1 75.2 25 3.2 78.6	19	3.5	65.7	-		
22 3.3 73.1 23 3.2 73.9 24 3.1 75.2 25 3.2 78.6	20	3.4	68.2	-		
23 3.2 73.9 24 3.1 75.2 25 3.2 78.6	21	3.4	71.4	-		
24 3.1 75.2 25 3.2 78.6	22	3.3	73.1	-		
25 3.2 78.6	23	3.2	73.9	-		
	24	3.1	75.2	-		
26 3.1 79.5	25	3.2	78.6	-		
	26	3.1	79.5	-		



Voltage Drop Calculator

The below chart assumes nominal voltage of 24 Volts and a Voltage Drop Allowance of 3% through the wire

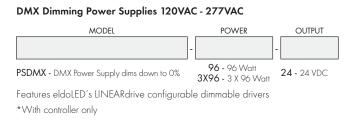
Wattage	Maximum Wire Length From Power Supply to Start of Run [ft]						
[W] 12	12 AWG	14 AWG	16 AWG	18 AWG	20 AWG	22 AWG	24 AWG
5	1088.2	684.4	430.3	270.6	170.2	107.1	67.3
10	544.1	342.2	215.1	135.3	85.1	53.5	33.7
15	362.7	228.1	143.4	90.2	56.7	35.7	22.4
20	272.0	171.1	107.6	67.7	42.6	26.8	16.8
25	217.6	136.9	86.1	54.1	34.0	21.4	13.5
30	181.4	114.1	71.7	45.1	28.4	17.8	11.2
35	155.5	97.8	61.5	38.7	24.3	15.3	9.6
40	136.0	85.5	53.8	33.8	21.3	13.4	8.4
45	120.9	76.0	47.8	30.1	18.9	11.9	7.5
50	108.8	68.4	43.0	27.1	17.0	10.7	6.7
55	98.9	62.2	39.1	24.6	15.5	9.7	6.1
60	90.7	57.0	35.9	22.6	14.2	8.9	5.6
65	83.7	52.6	33.1	20.8	13.1	8.2	5.2
70	77.7	48.9	30.7	19.3	12.2	7.6	4.8
75	72.5	45.6	28.7	18.0	11.3	7.1	4.5
80	68.0	42.8	26.9	16.9	10.6	6.7	4.2
85	64.0	40.3	25.3	15.9	10.0	6.3	4.0
90	60.5	38.0	23.9	15.0	9.5	5.9	3.7
96	56.7	35.6	22.4	14.1	8.9	5.6	3.5

LineLED RGBW 36

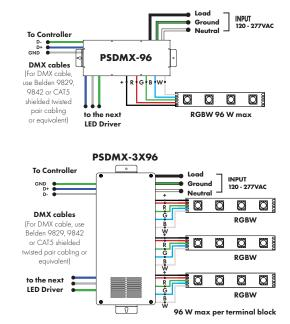


Power Supplies

See fixture and power supply instructions & spec sheet for wiring information. Dimming possible in select models - view Luminii website for list of compatible dimmers.

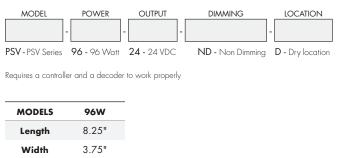


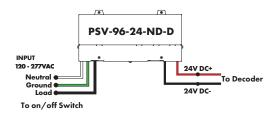
MODEL	96W	3X96
Length	14.40"	13.00"
Width	5.20"	6.62"
Depth	2.60"	4.20"



Non-Dimming Power Supply 120VAC - 277VAC

1.63"





Decoders

Depth

	DMX512 decoder with RDM functionality features 5 PWM output channels with common anode. High PWM output frequency range allows the product to be used in HD video conferencing spaces. All DMX products to be installed per DMX512 Standard.			
	Power 96 Watt	PWM Output Resolution Ratio 8 or 16 bit		
, .	Inputs RJ45, XLR-5Pin, Terminal Block	PWM Output Frequency 500Hz - 30KHz		
MODEL	DMX Channels	Output Dimming Curve Gamma Value		
DDMX-5CH-RDM-PRO	1 to 5 settable	0.1 ~ 9.9		
DDMX-5CH-RDM-PRO-DMX512 Deco	oder			







MODEL DDMX-RGBW

DDMX-RGBW - DMX512 Decoder

Translates controller DMX512 programs for RGB and white LED strips.

Unique DMX address for the decoder can be set easily and displayed by the numeric display on the case. Changing and resetting the DMX address requires manual input.

Use power repeater to expand output (Luminii part# RGBW-SR).

Operating Voltage 12-36 VDC

Power Capacity up to 96W at 24V **Operating Temperature Range** from -4°F to +122°F in case

PWM Output Frequency 200Hz or 1500Hz



MODEL

RGBW-MC3

RGBW-MC3-4-zone RGBW controller

Easy to operate wireless interface suitable for static or color changing scenes. Control 4 different color zones separately or at the same time. RGBW receiver (RGBW-RC-R) required for operation. Assign multiple receivers per zone to cover a large area.

Color wheel enables highly stable and sensitive color control functionality. Create your own color changing sequences with ease and flexibility.

Power

gty 3 AAA batteries

Scenes

up to 4 unique zones

Signal

Wireless (RF)

Energy Saving Deactivates after 10 seconds of inactivity

Color Parameters

- Brightness
- Saturation
- Primary colors
- Speed of color changing sequence
- Fading





RGBW-RC-R - RGBW receiver

The RGBW receiver is easily paired with controller by the click of a button. Receiver can be reset to factory settings at any time.

Each receiver can store one static RGB color, one color sequence, and one brightness setting for the white LED strip. Receivers assigned to the same scene within the same zone will have the same LED static color and color sequence.

Operating Voltage 12-36 VDC

Power Capacity up to 96Ŵ at 24V

Operating Temperature Range from -4°F to +122°F in case



Decoders



MODEL

RGBW-SR

RGBW-SR - RGBW signal repeater

Extends identical signal when connected in series to an RGBW LED control system. The RGBW signal repeater works with Luminii RGB and RGBW controllers, receivers, and decoders.

RGBW signal can be extended indefinitely when adequate power supply (not included) is connected to the system.

Operating Voltage 12-36 VDC

Power Capacity up to 96W at 24V **Operating Temperature Range** from $-4^{\circ}F$ to $+122^{\circ}F$ in case

MODEL

RGBW-WI-R

RGBW-WI-R - WIFI generator



MODEL

TSDMX-E

TSDMX-E - Touchscreen DMX controller

RGBW-WI-R creates a local network that enables any electronic device (phone, tablet, etc.) to control the RGB/W strip connected to a RGBW-RC-R receiver.

The control functions are achieved through a free application download for Android and iOS devices called REALCOLOR.

Operating Voltage 12-36 VDC

Power Supply PI-130-24 (included) **Operating Temperature Range** from $-4^{\circ}F$ to $+122^{\circ}F$ in case

Programmable advanced DMX512 lighting controller featuring a touch-screen interface. Operates as stand alone controller or integrated with most architectural lighting control systems. Can controller endless DMX512 enabled devices.

Mounts to standard single or dual gang wall box with the included power supply inside the junction box. Terminal block design for power and data connections.

Features

- Sleek glass design which sits 0.43" from the wall
- Graphical color display to show selected environment
- Color/dimmer/speed palette
- Color temperature mixing
- Touch sensitive buttons. No mechanical parts
- Touch sensitive wheel allows for accurate color selection
- Multi-zone microSD memory
- Multi-room control with 500 scenes, 10 zones
- 1024 DMX channels. Control 340 RGB fixtures
- USB & Ethernet connectivity for programming and control

Power Supply

7 VDC (included)

Programmability

PC, Mac, Tablet, Smartphone

Output Signal

DMX512 (1024 channels)

Color Parameters

- Brightness
- Saturation
- Speed of color changing sequence
- Fading / dimming / brightness



Decoders



MODEL ZONES COLOR DMX-DMX 3Z-3 Zone RGBW-Red, 1Z-1 Zone Blue, & White

DMX /Wireless RGB-W wall-mount controller controls DMX lighting fixtures, wireless control of RGB-W lighting fixture or use both simultaneously. Fits in any standard US switch box. Includes all the outputs in the back of the controller. Control brightness levels with a single touch, personalize and memorize 3 different scenes, and even create 3 variations of white.

Features

- 2 in 1 in-Wall Controller: DMX Control or Wireless RGB-W
- 65,000 Color Options, Dimming and Speed Control
- Memory Function
- 50 Foot Wireless Range
- Easily Fits Standard US Switch Boxes
- Touch Sensitive Glass Surface
- Includes 10 Built in Programs, or Create and Play Your Own

Operating Voltage

12 - 24V DC

Color Parameters

- Brightness
- Saturation
- Primary colors
- Fading
- Color changing speed