LineLED 24V - Installation Instructions Models LLDW60X2-

Please read all instructions prior to installation and keep for future reference!

1. Product should be installed by a qualified electrician.

2. Prior to installation ensure power is off at fuse box to prevent electrical shock.

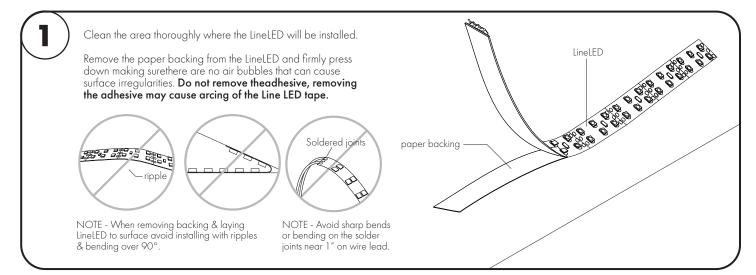
3. Use only with Class 2 power unit. Utiliser seulement avec Classe 2 unite d'alimentation electrique.

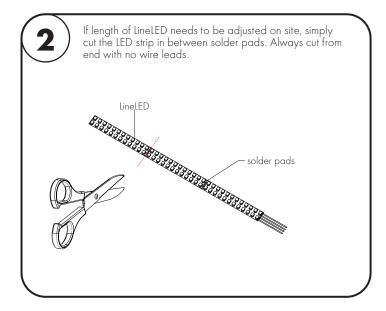
4. Suitable for Damp Locations. Convient Aux Emplacements Humides.

5. For under-cabinet or shelf mount.



Attention: Always test LineLED operation before installing. Connect LineLED to power supply to ensure it is working properly and no damage has occured during shipping.





Always ensure power to power supply is off! Follow diagrams on page 2 to connect power feed wires to power supply.

LineLED 24V - Installation Instructions Models LLDW60X2-

Please read all instructions prior to installation and keep for future reference!

1. Product should be installed by a qualified electrician.

2. Prior to installation ensure power is off at fuse box to prevent electrical shock.

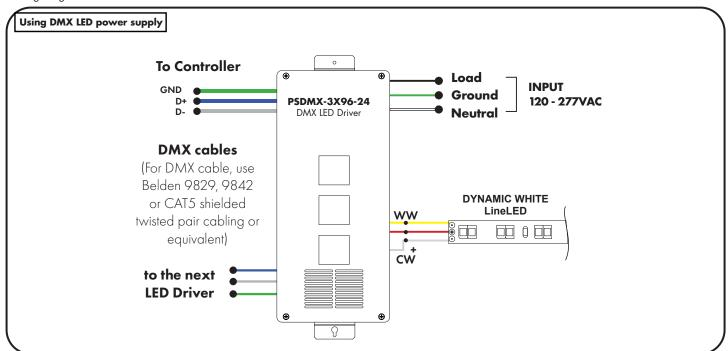
3. Use only with Class 2 power unit. Utiliser seulement avec Classe 2 unite d'alimentation electrique.

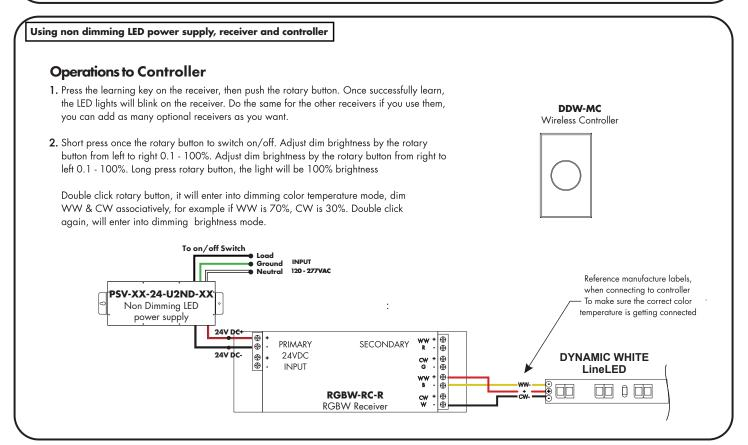
4. Suitable for Damp Locations. Convient Aux Emplacements Humides.

5. For under-cabinet or shelf mount.



Wiring Diagrams





LineLED 24V - Installation Instructions Models LLDW60X2-

Please read all instructions prior to installation and keep for future reference!

Product should be installed by a qualified electrician.

Prior to installation ensure power is off at fuse box to prevent electrical shock.

Use only with Class 2 power unit. Utiliser seulement avec Classe 2 unite d'alimentation electrique.

Suitable for Damp Locations. Convient Aux Emplacements Humides.

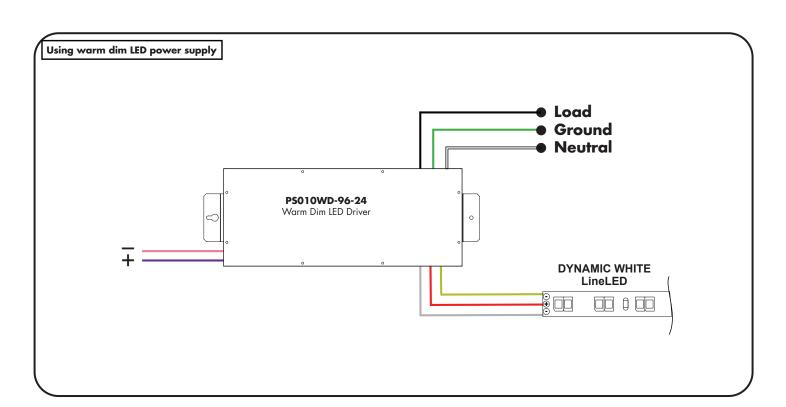
P

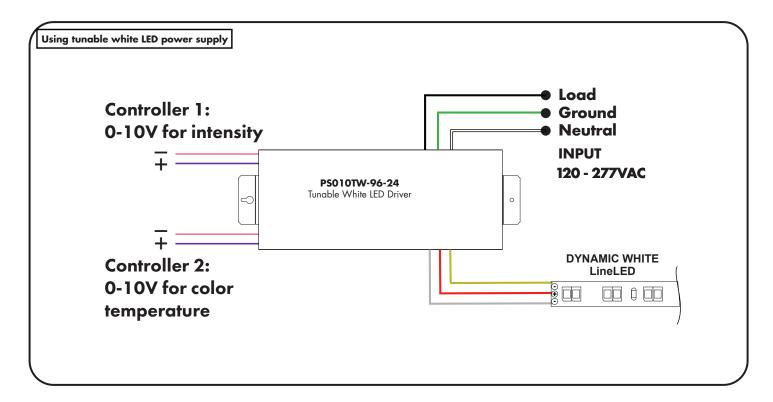
For under-cabinet or shelf mount.

7777 Merrimac Ave Niles, IL 60714 T 224.333.6033 F 224.757.7557 info@luminii.com

www.luminii.com

Page 3 of 3





LineLED 24V - Installation Instructions Models LLDW60X2-

Please read all instructions prior to installation and keep for future reference!

Product should be installed by a qualified electrician.

Prior to installation ensure power is off at fuse box to prevent electrical shock. 2.

Use only with Class 2 power unit. *Utiliser seulement avec Classe 2 unite d'alimentation electrique*. Suitable for Damp Locations. *Convient Aux Emplacements Humides*. 3.

4.

For under-cabinet or shelf mount.

7777 Merrimac Ave Niles, IL 60714 T 224.333.6033 F 224.757.7557 info@luminii.com Page 4 of 3 www.luminii.com

