PLUSPSML

PENDANT LED DOWNLIGHT



Leto 44 Plus SML - Pendant LED Light. Leto 44 Plus SML is a compact version of the larger Leto 44 Plus MID. Packing the same power as the taller Body, Leto 44 Plus SML can offer more discretion when planning your lighting, and allow for easier recessing into a ceiling structure.

Ordering Code

Fixture	709							
	1	2	3	4	5	6	7	8
Driver								
	1	2	3	4	5	6	7	8

3 - Optic

Product Specifications

1 - Model 2 - LED

SAMPLE: Fixture 709 - A90 - 610 - 27 - 07 - AR - 08 - 02 | Driver 952 - 08 - 00 - 01 - LCS - 120 - A90 - 07

4 - CCT 5 - Lumen

		o opo		0	0 7.00	,,,,	
709 · Leto 44 Plus Small Pendant A90 · 93+ CRI Accuracy		Faceted Smooth 610 · 10° 630S · 30° 618 · 18° 645S · 45° 630 · 30° 645 · 45° 660 · 60°	25 · 2500K 27 · 2700K 30 · 3000K 35 · 3500K 40 · 4000K 65 · 6500K	27 · 2700K 30 · 3000K 35 · 3500K 40 · 4000K 10 · 1000 (9.1V 15 · 1500 (14W 20 · 2000 (19.8V		DL · Diffusing LensHO · Honeycomb	
7 - Body Color	8 - Baffle Color	1 - Canopy Styl	e 2 - Canopy C	Color	3 - Suspension (6' incl.)		
Standard Premium 01 · White 52 · Moch. 02 · Black 53 · Chard 08 · Silver 54 · Cerule 55 · Firebr XX · RAL	02 · Black 53 · Ch ean 08 · Silver 54 · Ce	ocha narcoal erulean ebrick	01 · White 02 · Black 08 · Silver	Premium 52 · Mocha 53 · Charcoal 54 · Cerulean 55 · Firebrick XX · RAL	 02 · 2 Aircraft + 03 · Solid Stem (04 · Hang Straigl 05 · 2 Powered A Contact Senso for cut 	6' MAX) nt Solid Stem Aircraft*1	
4 - Suspension Color	5 - Driver	Dim Level	Dim Level	6 - Voltage	7 - LED	8 - Lume	
00 · None* ⁷ 01 · White 02 · Black 03 · Clear XX · Custom	STD · Non Dimming LCS · 0 - 10 Volt Protoco DIM · Phase*2 ELDOLC · EldoLED 0 - 10 Volta DALI · Dali Protocol	1% DMX · Senso bit 0.1% EMG · Emerger	r phase*2 1%	120 · 120V 277 · 277V 347 · 347V* ^{3/5}	Same as Fixture	Same as Fixture	

^{*1} no suspension cable color option for 05 - 2 Powered Aircraft



6 - Accessory

^{*2 120}V only


^{*3} remote mount

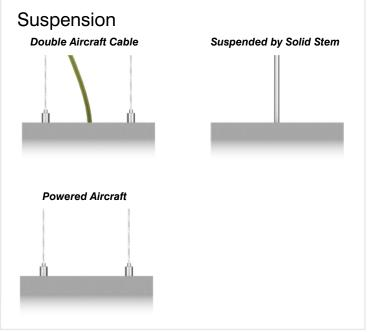
^{*4} second driver required


^{*5} not available with ELDO, Lutron or DMX



PENDANT LED DOWNLIGHT







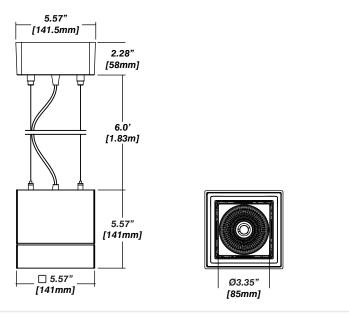
Installation

- The included canopy fits on a standard junction box
- · Height adjustable aircraft cable, feed cable or solid stem suspension (specify height) included
- · Electrical feed cable included

Construction / Finish

- High quality, scratch resistant powder coated finish in standard, premium or custom colors
- Aluminum extruded Body
- Made in Canada

Dimensions



Reflector

Senso metal spun faceted reflectors are specifically designed to retain as much light as possible. This results in a more power efficient fixture with a higher delivered lumen.









LETO 44 PLUS P.SMI

SENSO by Iuminii

PENDANT LED DOWNLIGHT

Senso's in-house photometric testing ensures that our lighting design can match your needs precisely. Our Goniophotometer and testing lab produces on-demand photometry files based on any specified fixture, including LM-79 Test reports, IES Files, and CRI/CCT measurements. See Sensolighting.com for more information.

*Full photometric Reports and IES files available for every configuration

Leto Light Distribution: Reflector 10 Degree 18 Degree 30 Degree 45 Degree 60 Degree

Color Metrics TM 30-15

Our clients deserve the best information possible about their lighting choices. That's why Senso has invested in the Illuminating Engineering Society (IES) TM 30-15, a new system that measures an LED light source's color rendering properties. Using Senso's state-of-the-art goniophotometer, this method identifies the optimal light source for your project and helps evaluate the trade-offs between efficacy and color rendering. Senso can provide TM 30-15 data for all of our products.

*Full Color Metric Info Available at Sensolighting.com

LED Module Performance

Output: Up to 150 lumen/Watt

Efficacy: Color consistency within a 3-MacAdam Ellipse

CCT: 2500K - 6500K

Color Rendering: 93+ CRI

Min. R Values: R9-60 Rf-90 R9-100

Driver and Power Consumption

Dimming: 1% dimming standard with 0.1% option

Casambi wireless control available

Ripple: Industry leading Low ripple

Efficiency: Power Factor > 0.9

Efficiency over 85%

Class 2 output for safety

Installation: Remote mounted

Lumen Option	700lm	1000lm	1500lm	2000lm
Fixture Wattage	6.1W	9.1W	14W	19.8W
Delivered Lumen	674lm	962lm	1459lm	1946lm