# Linear Illumination System



### **Features**



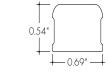
- 24VDC Class 2 fixtures made to order up to 144". Fixtures can be linked up to 30' depending on output
- Suitable for grazer, surface mount, architectural reveals, handrail, and accent lighting applications.
- Approved for closet/storage space installation per NEC 410.16(A) (3) and 410.16(C)(5)
- Class two listed for damp locations.
- Dot free even illumination with frosted lens
- Proprietary strong bond solder method handles up to 50 lbs of pull force on wire leads and connectors.

- Warm Dim follows the incandescent dimming curve and is compatible with MLV, ELV, and Incandescent dimmers.
- RGB options offer balanced output across the color gamut and a true white with RGBW
- Dynamic White allows individual control of CCT and output
- Smart Pixel offerings allow for infinite color combinations with cascading and chasing effects.
- 5 year warranty









### Finish Options (see page 2 for additional information)

Silver Anodized Black

Bronze

White Matte Black Warm Nickel Aged Brass Polished Gold Chrome







# **Technical Information**

TYPE	Warm Dim	Dynami	ic White	RG	BW	RO	<b>GB</b>	Pio	cel	
OUTPUT OPTIONS	WD68SO (19K-27K)	DW68SO (27K-65K)	DW68HO (27K-65K)	RGBW36SO	RGBW36HO	RGB42SO	RGB42HO	RGBWX18SO	RGBX18SO	
Lumens Output (all channels full on)	full on) 197 lm/ft 238 li		286 lm/ft	119 lm/ft	198 lm/ft	119 lm/ft	175 lm/ft	144 lm/ft	95 lm/ft	
Average Power Consumption (for a 4' section)	5.4 W/ft	4.6 W/ft	5.6 W/ft	4 W/ft	7.6 W/ft	4.5 W/ft	8.3 W/ft	5.7 W/ft	4.5 W/ft	
Efficacy	36 lm/W	52 lm/W	51 lm/W	30 lm/W	26 lm/W	26 lm/W	21 lm/W	25 lm/W	21 lm/W	
Max Run Length (in series)	20 ft	32 ft	12 ft	26 ft	13 ft	28 ft	13 ft	20 ft	30 ft	
Max Ambient Temperature*	50°C [122°F]	50°C [	122°F]	50°C [122°F]	45°C [113°F]	50°C [122°F]	45°C [113°F]	50°C [	122°F]	
Control/Dimming Protocol	MLV, ELV, Inc.	0–10\	/, DMX		D/	SPI Protocol UCS 2904	SPI Protocol UCS 2903			

<sup>\*</sup>Max Ambient Temperature to maintain L70 of 50k+ hours. Exceeding Max Ambient Temperature may result in decreased life/output. Consult Technical Support for specific inquiries

Warm Dim (WD68)												
	TM-30											
ССТ	CRI	$R_{f}$	$R_g$	R9								
1900K	96	92	96	94								
2400K	97	96	103	98								
2700K	96	03	106	05								

Dy	Dynamic White (DW68)												
		TM	-30										
CCT	CRI	$R_{f}$	$R_g$	R9									
2700K	98	96	101	91									
2900K	98	96	102	94									
3500K	97	94	105	97									
4100K	95	91	104	79									
4400K	97	91	101	97									
6500K	92	88	97	64									

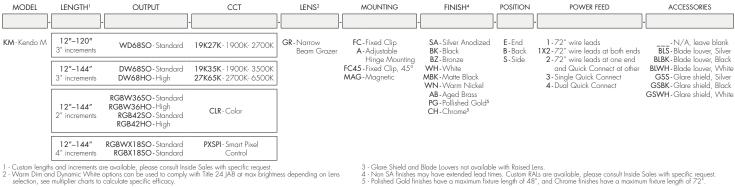
_	TM-30								
Tape	CRI	$R_{f}$	$R_g$	R9					
RGBW36	95	93	106	84					
RGBWX18	93	91	99	64					

DW68								
CCT	Multiplier							
27K - 65K	1.00							
19K - 35K	0.78							

Domin	ant Wave	length
		/D.O.D.L.

Color	RGB/RGBW
Red	620nm
Green	525nm
Blue	467nm

# **Ordering Code**

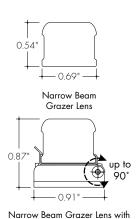


Custom lengths and increments are available, please consult Inside Sales with specific request.
 Warm Dlim and Dynamic White options can be used to comply with Title 24 JA8 at max brightness depending on Lens selection, see multiplier charts to calculate specific efficacy.

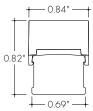
www.luminii.com



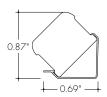
### **Product Dimensions**



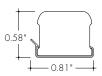
Adjustable Hinged Bracket



Narrow Beam Grazer Lens with Blade Louver or Glare Shield Accesory



Narrow Beam Grazer Lens with 45° Mounting Bracket



Narrow Beam Grazer Lens with Fixed Mounting Bracket



Narrow Beam Grazer Lens with Magnetic Fixed Mounting Bracket

# **Finish Options**

- Finish options are available in a wide variety, allowing for complete customization of style and aesthetic.
- Non Silver Anodized finishes may have extended lead times.
- Polished Gold finishes have a maximum fixture length of 48", and Chrome finishes have a maximum fixture length of 72".
- Custom RALs are available, please consult Inside Sales with specific request.





### **Powerfeeds and Connectors**

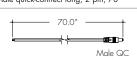






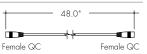


# LMC-70 Male quick-connect long, 2 pin, 70"



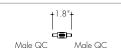
### EC-48

Female/Female Extension Cable, 2 pin, 48"





Female to male adapter



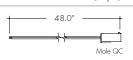
## For use with Dynamic White (DW68), RGB Pixel (RGBX18) and RGBW Pixel (RGBWX18):





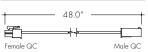


MOLEX-CON-LEAD-M-3-48 Molex Male Connector Cable, 3 pin, 48"



### MOLEX-JC-F-M-3-48

Female/Male Jumper Cable, 3 pin, 48"





Female to Male Adapter, 3 pin, 4"



#### For use with RGB (RGB42):

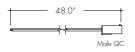






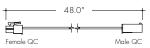
**MOLEX-CON-LEAD-M-4-48** 

Molex Male Connector Cable, 4 pin, 48"



#### MOLEX-JC-F-M-4-48

Female/Male Jumper Cable, 4 pin, 48"



MOLEX-JC-M-M-4-4

Female to Male Adapter, 4 pin, 4"



### For use with RGBW (RGBW36):

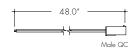






## MOLEX-CON-LEAD-M-5-48

Molex Male Connector Cable, 5 pin, 48"



# MOLEX-JC-F-M-5-48

Female/Male Jumper Cable, 5 pin, 48"



#### MOLEX-JC-M-M-5-4

Female to Male Adapter, 5 pin, 4"



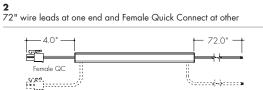
# **Powerfeeds Position/Type**

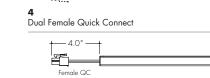








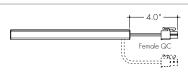




72" wire leads at both end

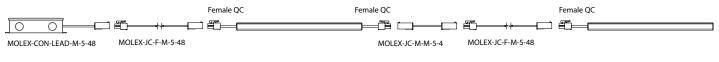


Single Female Quick Connect

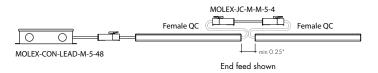


Side and Back feeds shown as dashed lines All wires are 18 AWG unless otherwise specified

# Sample Layout



4.0"







# **Lens Option / Light Transmission**

Output Options	Narrow Beam Grazer Lens	Grazer Lens, White Glare Shield	Grazer Lens, White Blade Louver							
WD68SO - 27K	CD	CD	CD							
WD68SO - 19K	CD	CD	CD							
DW68SO (All On)	CD	CD	CD							
DW68SO (1-Channel)	CD	CD	CD							
DW68HO (All On)	CD	CD	CD							
DW68HO (1-Channel)	CD	CD	CD							
RGBW36SO	CD	CD	CD							
RGBW36HO	CD	CD	CD							
RGB42SO	CD	CD	CD							
RGB42HO	CD	CD	CD							
RGBWX18SO	CD	CD	CD							
RGBX18SO	CD	CD	CD							
Transmission Percentage	100%	88%	67%							

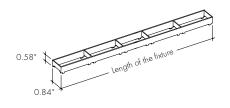


CD - Clear Dotting
SD - Slight Dotting
ND - No Dotting

# **Accessory Options**

# LV-GS-KMSC-24-XX

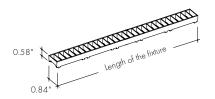
Glare Shield reduces glare at high angle, field cuttable. Also available with complete fixture, use ordering code -GSXX



xx	Color
WH	White
BK	Black
SL	SIlver

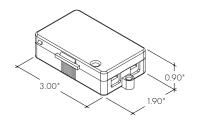
# LV-BL-KMSC-24-XX

Blade Louver reduces glare at high angle in two directions Also available with complete fixture, use ordering code -BLXX



# LVSP-4T-BK

Low Voltage, 4 Terminal Splice Box, Black





Tested at Full Power with PDC Series power supplies.

\*For Back Feed add 4/16" (1/4") to Actual Length. Standard Nominal Lengths offered provide minimal shadowing. For alternate lengths, please consult Inside Sales with specific request.

### Warm Dim (WD68)

Nominal Length (in)	Side and End Feed Actual Length*	Watts	Nominal Length (in)	Side and End Feed Actual Length*	Watts	Nominal Length (in)	Side and End Feed Actual Length*	Watts SO	Nominal Length (in)	Side and End Feed Actual Length*	Watts
12	10 7/16	4.6	47	_	_	82	81 13/16	34.8	117	116 4/16	47.5
13	12 15/16	5.8	48	47 6/16	21.0	83	-	-	118	_	-
14	-	-	49	-	_	84	-	-	119	118 12/16	48.3
15	_	_	50	49 13/16	22.0	85	84 5/16	35.7	120	_	_
16	15 6/16	6.9	51	_	_	86	_	_	121	_	_
17	_	_	52	-	_	87	86 12/16	36.7	122	121 3/16	49.1
18	17 14/16	8.0	53	52 5/16	23.0	88	_	_	123	_	_
19	_	_	54	_	_	89	-	_	124	123 11/16	49.9
20	_	_	55	54 12/16	24.1	90	89 3/16	37.6	125	_	_
21	20 5/16	9.1	56	-	_	91	_	_	126	_	_
22	-	-	57	-	_	92	91 11/16	38.6	127	126 2/16	50.6
23	22 12/16	10.2	58	57 4/16	25.1	93	_	_	128	_	_
24	_	-	59	_	_	94	_	_	129	128 9/16	51.5
25	_	_	60	59 11/16	26.1	95	94 2/16	39.6	130	_	_
26	25 4/16	11.3	61	-	_	96	_	_	131	_	_
27	_	_	62	_	_	97	96 9/16	40.5	132	131 1/16	52.5
28	27 11/16	12.3	63	62 2/16	27.1	98	_	-	133	_	_
29	_	_	64	_	_	99	_	-	134	133 8/16	53.3
30	_	-	65	64 10/16	28.0	100	99 1/16	41.4	135	-	-
31	30 2/16	13.4	66	_	_	101	_	_	136	135 15/16	54.2
32	_	_	67	-	_	102	101 8/16	42.2	137	_	-
33	32 10/16	14.5	68	67 1/16	29.0	103	-	-	138	-	-
34	-	_	69	-	_	104	104	43.0	139	138 7/16	54.8
35	-	_	70	69 8/16	30.0	105	-	_	140	_	_
36	35 1/16	15.6	71	-	_	106	_	_	141	140 14/16	55.4
37	-	_	72	72	30.9	107	106 7/16	43.9	142	-	_
38	37 9/16	16.7	73	-	_	108	-	_	143	-	_
39	-	-	74	-	_	109	108 14/16	44.8	144	143 5/16	56.2
40	40	17.8	75	74 7/16	32.0	110	-	_			
41	-	-	76	-	_	111	-	_	-		
42	-	-	77	76 14/16	33.1	112	111 6/16	45.8	-		
43	42 7/16	18.9	78	_	_	113	-	_			
44	_	-	79	_	_	114	113 13/16	46.6	_		
45	44 15/16	20.0	80	79 6/16	33.9	115	-	_	_		
46	_	_	81	_	_	116	_	_	-		



Tested at Full Power with PDC Series power supplies.

\*For Back Feed add 4/16" (1/4") to Actual Length. Standard Nominal Lengths offered provide minimal shadowing. For alternate lengths, please consult Inside Sales with specific request.

### **Dynamic White (DW68)**

Nominal	Side and End Feed	w	atts	Nominal	Side and End Feed	w	'atts	Nominal	Side and End Feed	W	atts	Nominal	Side and End Feed	w	atts
Length (in)	Actual Length*	SO	НО	Length (in)	Actual Length*	SO	НО	Length (in)	Actual Length*	SO	НО	Length (in)	Actual Length*	SO	НО
12	10 11/16	4.6	5.9	47	-	_	_	82	_	_	_	117	116 8/16	41.5	50.8
13	_	-	_	48	47 10/16	18.3	23.1	83	82 1/16	29.9	37.3	118	_	_	_
14	13 3/16	4.6	5.9	49	_	_	_	84	_	_	_	119	119	41.9	51.5
15	_	_	_	50	-	_	_	85	84 9/16	30.5	38.5	120	_	_	_
16	15 10/16	5.9	7.4	51	50 1/16	19.0	24.0	86	_	_	_	121	-	_	_
17	_	_	_	52	-	_	_	87	87	31.4	39.5	122	121 7/16	42.7	52.5
18	_	_	_	53	52 9/16	20.0	25.4	88	_	_	_	123	_	_	_
19	18 2/16	6.7	8.4	54	_	-	_	89	_	_	-	124	123 14/16	43.3	53.0
20	-	-	_	55	-	-	_	90	89 7/16	32.7	40.9	125	125 –		_
21	20 9/16	7.9	9.8	56	55	20.7	26.3	91	_	-	-	126	-	-	_
22	_	_	_	57	-	_	-	92	91 15/16	33.6	41.8	127	126 6/16	44.0	53.5
23	_	-	_	58	57 8/16	21.8	27.7	93	_	-	-	128	_	-	_
24	23	8.7	10.8	59	_	-	_	94	_	-	-	129	128 13/16	45.0	54.3
25	_	-	_	60	59 15/16	22.5	28.6	95	94 6/16	34.9	43.3	130	_	-	_
26	25 8/16	9.8	12.3	61	_	-	_	96	_	-	_	131	_	-	_
27	_	-	_	62	_	-	_	97	96 13/16	35.8	44.2	132	131 5/16	45.6	54.8
28	27 15/16	10.6	13.3	63	62 6/16	23.7	29.8	98	_	_	-	133	_	_	_
29	_	-	_	64	_	-	_	99	_	-	-	134	133 12/16	46.5	55.7
30	_	-	_	65	64 14/16	24.6	30.6	100	99 5/16	36.4	44.8	135	_	-	_
31	30 6/16	11.8	14.8	66	_	-	_	101	_	-	_	136	_	-	_
32	_	-	_	67	_	-	_	102	101 12/16	37.4	45.7	137	136 3/16	46.8	56.3
33	32 14/16	12.6	15.8	68	67 5/16	25.4	31.3	103	_	_	_	138	_	_	_
34	_	_	_	69	_	_	_	104	_	_	_	139	138 11/16	47.3	57.4
35	_	_	_	70	69 12/16	26.7	32.4	105	104 4/16	38.0	46.3	140	_	_	_
36	35 5/16	13.4	16.8	71	_	_	_	106	_	_	_	141	_	_	_
37	_	_	_	72	_	_	_	107	106 11/16	39.0	47.2	142	141 2/16	47.6	58.1
38	37 13/16	14.5	18.3	73	72 4/16	27.6	33.1	108	_	_	_	143	_	_	_
39	_	-	_	74	_	-	_	109	_	-	_	144	143 9/16	48.1	59.1
40	_	_	_	75	74 11/16	28.4	34.3	110	109 2/16	39.7	47.8			I	1
41	40 4/16	15.3	19.3	76	_	_	-	111	_	_	_	-			
42	_	_	_	77	_	_	_	112	111 10/16	40.3	48.9	-			
43	42 11/16	16.4	20.7	78	77 2/16	28.9	35.2	113	_	_	_	-			
44	_	_	_	79	_	_	-	114	_	_	_	_			
45	_	_	_	80	79 10/16	29.5	36.4	115	114 1/16	40.8	49.7	_			
46	45 3/16	17.2	21.7	81	_	_	_	116	_	_	_	_			



Tested at Full Power with PDC Series power supplies.

\*For Back Feed add 4/16" (1/4") to Actual Length. Standard Nominal Lengths offered provide minimal shadowing. For alternate lengths, please consult Inside Sales with specific request.

### RGB/RGBW (RGB42/RGBW36)

	Side and		W	atts			Side and		W	'atts			Side and		W	atts			Side and		W	atts	
Nominal Length	End Feed Actual	RGB	W36	RG	B42	Nominal Length	End Feed Actual	RGB'	W36	RG	B42	Nominal Length	End Feed Actual	RGB	W36	RGI	342	Nominal Length	End Feed Actual	RGB	W36	RGI	B42
(in)	Length*	so	но	so	НО	(in)	Length*	so	но	SO	но	(in)	Length*	so	НО	so	НО	(in)	Length*	so	но	so	НО
12	10 11/16	4.0	7.3	4.4	8.6	47	46 2/16	14.4	27.5	16.8	31.3	82	81 9/16	26.1	49.6	29.4	53.8	117	-	-	-	-	_
13	12 11/16	4.0	7.3	4.4	8.6	48	-	_	_	-	_	83	-	-	_	-	-	118	117	37.1	66.2	41.3	73.1
14	-	-	-	-	_	49	48 2/16	15.1	28.8	17.5	32.7	84	83 9/16	26.8	50.8	30.0	55.0	119	119	37.8	67.5	41.9	74.0
15	14 10/16	4.5	8.5	5.2	10.0	50	-	_	_	_	_	85	_	_	_	_	_	120	_	_	_	_	_
16	-	_	_	-	-	51	50 1/16	15.8	30.0	18.3	34.0	86	85 8/16	27.4	51.9	30.7	56.2	121	120 15/16	38.6	68.7	42.6	74.9
17	16 10/16	5.1	9.7	5.9	11.3	52	-	-	-	-	-	87	-	_	-	-	-	122	-	_	-	-	_
18	-	-	-	-	-	53	52 1/16	16.4	31.2	18.9	35.1	88	87 8/16	28.0	52.9	31.4	57.3	123	122 15/16	39.2	69.7	43.2	75.3
19	18 9/16	5.6	10.9	6.7	12.6	54	-	_	_	-	_	89	-	_	_	-	_	124	-	_	_	-	_
20	-	_	-	-	-	55	54	17.0	32.4	19.6	36.3	90	89 7/16	28.6	53.8	32.2	58.4	125	124 14/16	39.7	70.7	43.8	75.7
21	20 9/16	6.2	12.1	7.4	13.9	56	56	17.6	33.5	20.3	37.5	91	-	_	-	-	-	126	-	-	-	-	-
22	-	_	-	-	-	57	-	-	-	-	-	92	91 7/16	29.2	54.8	32.9	59.5	127	126 14/16	40.3	71.7	44.4	76.1
23	22 8/16	6.7	13.3	8.2	15.2	58	57 15/16	18.2	34.7	21.0	38.7	93	-	-	-	-	-	128	-	-	-	-	_
24	-	_	-	-	-	59	-	-	-	-	-	94	93 6/16	29.9	55.8	33.6	60.5	129	128 13/16	40.8	72.8	45.0	76.6
25	24 8/16	7.3	14.5	8.9	16.6	60	59 15/16	18.9	35.9	21.7	39.8	95	-	-	-	-	-	130	-	-	-	-	_
26	-	_	_	-	-	61	-	-	_	-	_	96	95 6/16	30.2	56.3	34.0	61.1	131	130 13/16	41.4	73.8	45.6	77.0
27	26 7/16	8.0	15.7	9.6	18.0	62	61 14/16	19.5	37.1	22.4	41.1	97	-	-	_	-	-	132	-	-	_	-	_
28	_	_	-	-	-	63	-	-	-	-	-	98	97 5/16	30.8	57.2	34.7	62.2	133	132 12/16	41.9	74.8	46.3	77.4
29	28 7/16	8.6	17.0	10.4	19.4	64	63 14/16	20.2	38.4	23.2	42.4	99	-	-	-	-	-	134	_	-	-	-	_
30	-	_	-	-	-	65	-	_	-	-	-	100	99 5/16	31.3	57.9	35.4	63.4	135	134 12/16	42.5	75.5	46.8	78.1
31	30 6/16	9.3	18.2	11.1	20.7	66	65 13/16	20.8	39.7	24.0	43.7	101	-	_	-	-	-	136	-	-	-	-	-
32	-	_	-	_	-	67	-	-	-	-	_	102	101 4/16	31.9	58.6	36.0	64.7	137	136 11/16	43.1	76.3	47.3	78.8
33	32 6/16	9.7	18.8	11.5	21.4	68	67 13/16	21.5	41.0	24.7	45.1	103	-	-	-	-	-	138	-	-	-	-	-
34	-	_	-	-	-	69	-	-	-	-	-	104	103 4/16	32.4	59.3	36.7	65.9	139	138 11/16	43.7	77.0	47.8	79.6
35	34 5/16	10.3	20.0	12.2	22.8	70	69 12/16	22.1	42.3	25.5	46.4	105	-	-	_	-	-	140	-	-	_	-	_
36	_	_	-	-	-	71	_	-	-	-	-	106	105 3/16	32.9	60.0	37.3	67.2	141	140 10/16	44.3	77.7	48.3	80.3
37	36 5/16	11.0	21.3	13.0	24.2	72	71 12/16	22.8	43.5	26.3		107	_	-	-	-	_	142	_	-	-	_	-
38	-	_	_	_	-	73	-	-	_	-	-	108	107 3/16	33.5	60.7	38.0		143	142 10/16	44.9	78.5	48.8	81.0
39	38 4/16	11.7	22.5		25.6	74	73 11/16		44.8			109	-	-	_	-	-	144	_	-	_	_	-
40	-		-	-	-	75	-	-	-	-	-	110	109 2/16				69.7						
41	40 4/16		23.8			76	75 11/16					111	-	-	-	-	70.5						
42		-	-	-	-	77		-	- 47.0	-	-	112	111 2/16		62.6		70.5						
43	42 3/16	13.1	25.0			78	77 10/16				51.4	113	-	-	-	-							
44	- 44 2/1/	-	-	-	-	79	70.10/1/	-	-	-	-	114	113 1/16			39.9	71.4						
45	44 3/16	13.8				80	79 10/16		48.4			115	-	_	-	_							
46	-	_	-	-	-	81	_	-	-	-	-	116	115 1/16	36.3	65.0	40.6	72.3						



Tested at Full Power with PDC Series power supplies.

\*For Back Feed add 4/16" (1/4") to Actual Length. Standard Nominal Lengths offered provide minimal shadowing. For alternate lengths, please consult Inside Sales with specific request.

### **PIXEL**

Nominal Length (in)	Side and End Feed Actual Length*	Watts			l	Watts				Watts				Watts	
		RGBX18	X18 RGBWX18	Nominal Length (in)	Side and End Feed Actual Length*	RGBX18	GBX18 RGBWX18	Nominal Length (in)	Side and End Feed Actual Length*	RGBX18 RGBWX	RGBWX18	Nominal Length	Side and End Feed Actual Length*	RGBX18	RGBWX18
		SO	SO			SO	SO			SO	SO	(in)		SO	SO
12	8 12/16	4.6	5.7	47	_	_	_	82	_	_	_	117	_	_	_
13	12 11/16	4.6	5.7	48	_	_	-	83	-	_	_	118	-	_	_
14	_	_	_	49	48 2/16	17.4	21.9	84	83 9/16	29.8	37.1	119	119	40.9	51.2
15	-	_	_	50	-	-	-	85	-	-	_	120	_	-	-
16	_	_	_	51	-	_	-	86	-	_	_	121	_	_	-
17	16 10/16	6.1	7.5	52	-	_	-	87	-	_	_	122	-	_	_
18	_	_	_	53	52 1/16	18.9	23.7	88	87 8/16	31.1	38.7	123	122 15/16	42.1	52.8
19	-	_	_	54	-	-	-	89	-	-	_	124	_	-	-
20	_	_	_	55	_	_	_	90	_	_	_	125	_	_	_
21	20 9/16	7.6	9.4	56	56	20.3	25.4	91	-	_	_	126	-	_	-
22	-	_	-	57	-	-	-	92	91 7/16	32.4	40.3	127	126 14/16	43.3	54.3
23	_	_	_	58	_	_	-	93	-	_	_	128	-	_	_
24	-	_	_	59	-	_	-	94	-	_	_	129	_	_	-
25	24 8/16	9.1	11.3	60	59 15/16	21.7	27.1	95	-	_	_	130	-	_	_
26	-	_	_	61	_	_	-	96	95 6/16	33.4	41.6	131	130 13/16	44.5	55.9
27	_	_	_	62	_	_	_	97	-	_	_	132	-	_	_
28	-	_	_	63	-	_	-	98	-	_	_	133	_	_	-
29	28 7/16	10.6	13.2	64	63 14/16	23.0	28.8	99	-	_	_	134	-	_	-
30	-	_	_	65	_	_	-	100	99 5/16	34.6	43.2	135	134 12/16	45.7	57.4
31	-	_	_	66	-	-	-	101	-	-	_	136	_	-	-
32	_	_	_	67	_	_	_	102	_	_	_	137	_	_	_
33	32 6/16	11. <i>7</i>	14.6	68	67 13/16	24.4	30.5	103	_	_	_	138	_	_	_
34	_	_	-	69	-	_	-	104	103 4/16	35.9	44.8	139	138 11/16	46.9	58.9
35	_	_	_	70	_	_	-	105	-	_	_	140	-	_	_
36	_	_	_	71	_	_	_	106	_	_	_	141	_	_	_
37	36 5/16	13.1	16.5	72	71 12/16	25.8	32.3	107	_	_	_	142	_	_	_
38	_	_	_	73	_	_	_	108	107 3/16	37.2	46.4	143	142 10/16	48.0	60.4
39	_	_	_	74	_	_	_	109	_	_	_	144	_	_	_
40	_	_	_	75	-	_	_	110	_	_	_	,		1	1
41	40 4/16	14.6	18.3	76	75 11/16	27.1	33.9	111	_	_	_				
42	_	_	_	77	_	_	_	112	111 2/16	38.4	48.0				
43	_	_	_	78	_	_	_	113	_	_	_				
44	_	_	_	79	_	_	_	114	_	_	_				
45	44 3/16	16.0	20.1	80	79 10/16	28.4	35.5	115	_	_	_				
46	_	_	_	81	_	_	_	116	115 1/16	39.7	49.6				



# **Voltage Drop Calculator**

The below chart assumes nominal voltage of 24 Volts and a Voltage Drop Allowance of 3% through the wire

Wattage	Wire Length From Power Supply to Start of Run [ft]								
Wattage [W]	12 AWG	14 AWG	16 AWG	18 AWG	20 AWG	22 AWG	24 AWG		
5	1088.2	684.4	430.3	270.6	170.2	107.1	67.3		
10	544.1	342.2	215.1	135.3	85.1	53.5	33.7		
15	362.7	228.1	143.4	90.2	56.7	35.7	22.4		
20	272.0	171.1	107.6	67.7	42.6	26.8	16.8		
25	217.6	136.9	86.1	54.1	34.0	21.4	13.5		
30	181.4	114.1	71.7	45.1	28.4	17.8	11.2		
35	155.5	97.8	61.5	38.7	24.3	15.3	9.6		
40	136.0	85.5	53.8	33.8	21.3	13.4	8.4		
45	120.9	76.0	47.8	30.1	18.9	11.9	7.5		
50	108.8	68.4	43.0	27.1	17.0	10.7	6.7		
55	98.9	62.2	39.1	24.6	15.5	9.7	6.1		
60	90.7	57.0	35.9	22.6	14.2	8.9	5.6		
65	83.7	52.6	33.1	20.8	13.1	8.2	5.2		
70	77.7	48.9	30.7	19.3	12.2	7.6	4.8		
75	72.5	45.6	28.7	18.0	11.3	7.1	4.5		
80	68.0	42.8	26.9	16.9	10.6	6.7	4.2		
85	64.0	40.3	25.3	15.9	10.0	6.3	4.0		
90	60.5	38.0	23.9	15.0	9.5	5.9	3.7		
96	56.7	35.6	22.4	14.1	8.9	5.6	3.5		



# **Power Supplies**

See fixture and power supply instructions & spec sheet for wiring information. Dimming possible in select models - view Luminii website for list of compatible dimmers.

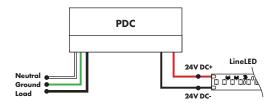
#### For use with Warm Dim, WD68

### Triac, MLV, & ELV Compatible Dimmers



MODELS	96W
Length	8.25"
Width	4.10"
Depth	1.56"

**MODELS** 



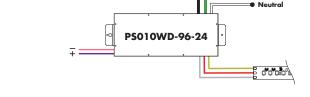
## For use with Dynamic White, DW68

# 0-10V Warm Dimming 0% Power Supply 120VAC - 277VAC

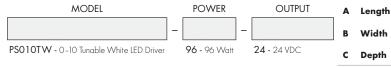
(for warm dimming of Dynamic White option)



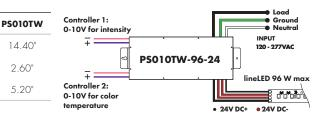
Requires a 0-10V controller to work properly



# 0-10V Tunable White 0% Dimming Power Supply 120VAC - 277VAC (for tunable white control of Dynamic White option)




Requires two 0-10V controllers to work properly

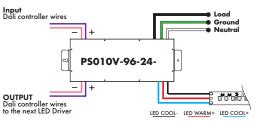


### Customizable Dim to Warm or Variable White via 0 - 10V

(for tunable white or warm dimming control of Dynamic option)

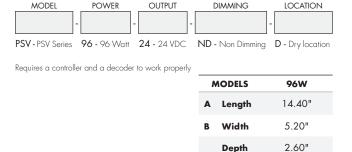


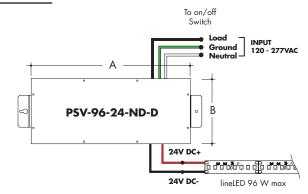
Requires a 0-10V controller to work properly



# For use with RGB/RGBW/Pixel, RGB42/RGBW36/RGBX18/RGBWX18

### Non-Dimming Power Supply 120VAC - 277VAC







# **Power Supplies**

See fixture and power supply instructions & spec sheet for wiring information. Dimming possible in select models - view Luminii website for list of compatible dimmers.

### For use with RGB/RGBW, RGB42/RGBW36 or with Dynamic White, DW68

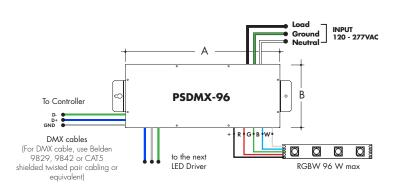
#### DMX 0% Dimming Power Supplies 120VAC - 277VAC

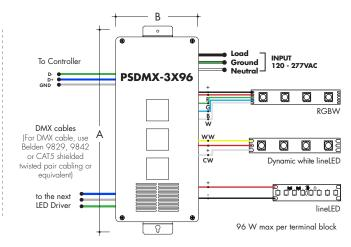


Features eldoLED's LINEARdrive configurable dimmable drivers.

DDMX-RGBW DMX Decoder not required when purchasing this power supply.

MODELS	96W	3X96
A Length	14.40"	15.75"
B Width	5.20"	6.62"
Depth	2.60"	4.95"



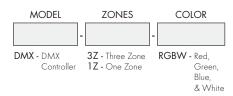


## DMX-1Z-RGBW, DMX-3Z-RGBW

RGBW LED 1 or 3 Zone Controller



ORDERING CODE



DMX /Wireless RGB-W wall-mount controller controls DMX lighting fixtures, wireless control of RGB-W lighting fixture or use both simultaneously. Fits in any standard US switch box. Includes all the outputs in the back of the controller.

Control brightness levels with a single touch, personalize and memorize 3 different scenes, and even create 3 variations of white.

#### **Features**

- 2 in 1 in-Wall Controller: DMX Control or Wireless RGB-W
- 65,000 Color Options, Dimming and Speed Control
- Memory Function
- 50 Foot Wireless Range
- Easily Fits Standard US Switch Boxes
- Touch Sensitive Glass Surface
- Includes 10 Built in Programs, or Create and Play Your Own

# **Operating Voltage**

12 - 24V DC

# Color Parameters

- Brightness
- Saturation
- Primary colors
- Fading
- Color changing speed



## **Touch DMX Controller**

Touchscreen digital LED controller



MODEL

### TSDMX-E

TSDMX-E - Touchscreen DMX controller

Programmable advanced DMX512 lighting controller featuring a touch-screen interface. Operates as stand alone controller or integrated with most architectural lighting control systems. Can controller endless DMX512 enabled devices

Mounts to standard single or dual gang wall box with the included power supply inside the junction box. Terminal block design for power and data connections.

#### Features

- Sleek glass design which sits 0.43" from the wall
- Graphical color display to show selected environment
- Color/dimmer/speed palette
- Color temperature mixing
- · Touch sensitive buttons. No mechanical parts
- Touch sensitive wheel allows for accurate color selection
- Multi-zone microSD memory
- Multi-room control with 500 scenes, 10 zones
- 1024 DMX channels. Control 340 RGB fixtures
- USB & Ethernet connectivity for programming and control

### **Power Supply**

7 VDC (included)

### Programmability

PC, Mac, Tablet, Smartphone

### **Output Signal**

DMX512 (1024 channels)

### **Color Parameters**

- Brightness
- Saturation
- Speed of color changing sequence
- Fading / dimming / brightness

## **DMX Decoder**

DMX signal to RGBW decoder (required to operate DMX controller)



ORDERING CODE

MODEL

### DDMX-RGBW

DDMX-RGBW - DMX decoder

Translates controller DMX512 programs for RGB and white LED strips.

Unique DMX address for the decoder can be set easily and displayed by the numeric display on the case. Changing and resetting the DMX address requires manual input.

Use power repeater to expand output.

### **Operating Voltage**

12-36 VDC

# **Power Capacity**

up to 96W at 24V

### **Operating Temperature Range**

from  $-4^{\circ}F$  to  $+122^{\circ}F$  in case

# **Smart Pixel Decoder**

SPI signal to DMX signal decoder



SR-DMX-SPI

SR-DMX-SPI - Smart Pixel Decoder

The SR-DMX-SPI is a smart LED pixel decoder that controls RGB/RGBW pixel LED strips with SPI signal. Designed with an OLED backlit panel, the pixel controller allows for easy configuration of most settings. Four push buttons are available for control of the LED functions.

\*For pixel only.

#### **Features**

- 2 in 1 in-Wall Controller: DMX Control or Wireless RGB-W
- SPI signal output for RGB/RGBW pixel light control
- DMX512 controllable and RF/WIFI remote controllable
- Capable of addressing up to 1020 RGB pixels & 765 RGB pixels
- OLED panel allows for easy configuration

### **Operating Voltage**

12 - 36V DC

**Power capacity**up to 96W at 24V

Operating temperature range

( )

from -4°F to +122°F in case