Linear Illumination System

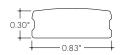




Features

- 24VDC Class 2 and IP68 rated for wet locations, fixtures made to order up to 144". Fixtures can be linked up to 48' depending on output
- Suitable for undercabinet, cove, outdoor, wet, architectural reveals, millwork, accent lighting, direct view, and surface mount applications
- Dot free even illumination with frosted lens
- High Color Quality options offer premium quality and vibrant colors with R9 values up to 97
- High Efficacy options offer best in class output and efficacy with over 660 lm/ft and up to 94 lm/W
- Proprietary strong bond solder method handles up to 50 lbs of pull force on wire leads and connectors
- 3 Year warranty





Finish Options (see page 2 for additional information)

White

Silver Anodized Black

Matte Black Bronze Warm Nickel











Technical Information

MODEL	High Color Quality		High E	ifficacy		High Efficacy
OUTPUT OPTIONS	60X2HO	HE48LO	HE48SO	HE48MO	НЕ48НО	HE64VHO
Lumens Output (3000K) (with a Clear Lens)	447 lm/ft	1 <i>77</i> lm/ft	246 lm/ft	328 lm/ft	526 lm/ft	666 lm/ft
Average Power Consumption (for a 4' section)	7.3 W/ft	1.9 W/ft	2.8 W/ft	3.5 W/ft	6.5 W/ft	7.5 W/ft
Efficacy	61 lm/W	93 lm/W	88 lm/W	94 lm/W	81 lm/W	89 lm/W
Max Run Length (in series)	26 ft	48 ft	42 ft	33 ft	21 ft	15 ft
Max Ambient Temperature*	30°C [86°F]		50°C [122°F]		30°C [86°F]	25°C [77°F]

^{*}Max Ambient Temperature to maintain L70 of 50k+ hours. Exceeding Max Ambient Temperature may result in decreased life/output. Consult Technical Support for specific inquiries

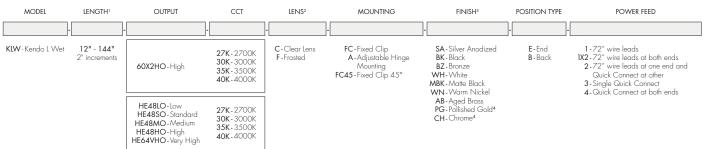
High Color Quality (60X2)

ССТ	Multiplier		TM	-30	
CCI	(reference - 3000K)	CRI	R_{f}	R_g	R9
2700K	0.97	97	96	99	93
3000K	1.00	96	95	99	92
3500K	1.01	96	95	100	94
4100K	1.34	97	96	102	92

High	Efficacy	(HE48	/HE64)
------	----------	-------	--------

	Multiplier		TM	-30	
ССТ	(reference - 3000K)	CRI	Rf	R_{q}	R9
2700K	0.94	92	90	99	46
3000K	1.00	92	89	99	62
3500K	1.02	92	89	99	58
4000K	1.02	92	86	94	52

Ordering Code

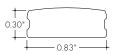


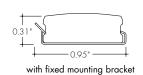
^{1 -} Custom lengths and increments are available, placuse consult Inside Sales with specific request.
2 - All High Efficacy options can be used to comply with Title 24 JA8. High Color Quality options can be used to comply with Title 24 JA8 depending on Output, CCT, and tems selections, see multiplier charts to calculate specific efficacies.

³ - Non SA finishes may have extended lead times. Custom RAIs are available, please consult Inside Sales with specific request 4 - Polished Gold finishes have a maximum fixture length of 48° , and Chrome finishes have a maximum fixture length of 72° .

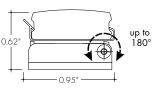


Product Dimensions










with adjustable hinge mounting bracket

Finish Options

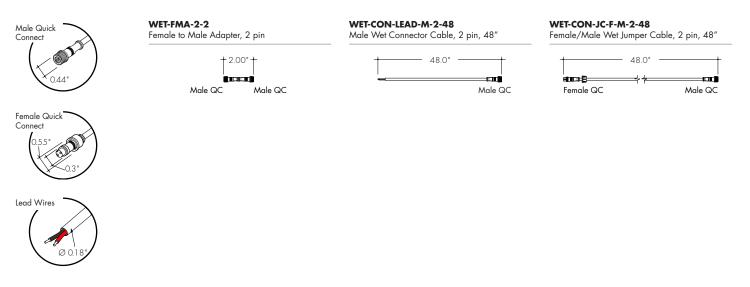
- Finish options are available in a wide variety, allowing for complete customization of style and aesthetic.
- Non Silver Anodized finishes may have extended lead times.
- Polished Gold finishes have a maximum fixture length of 48", and Chrome finishes have a maximum fixture length of 72".
- Custom RALs are available, please consult Inside Sales with specific request.



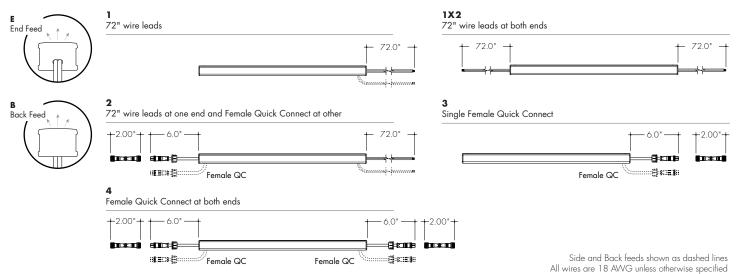


Powerfeeds and Connectors

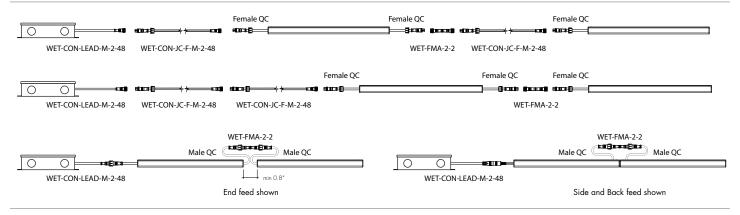
Linking and Extension Cable Options



Powerfeeds Position/Type



Sample Layout





Light Transmission and Dotting

	Lens	Туре
Output Options	Clear Lens	Frosted Lens
60X2HO	CD	SD
HE48LO	CD	CD
HE48SO	CD	CD
HE48MO	CD	CD
HE48HO	CD	CD
HE64VHO	CD	ND
Transmission Percentage	100%	46%

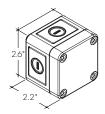


CD SD ND
CD - Clear Dotting
SD - Slight Dotting
ND - No Dotting

Accessory Options

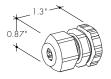
LVSP-WET

Splice box: wet rated, low voltage, gray

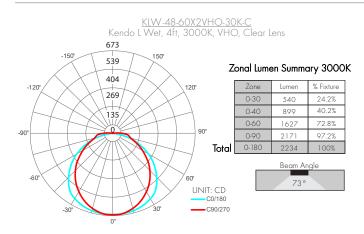


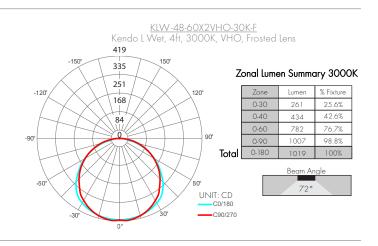
LVSP-WET-CM

Connector for splice box, low voltage for cable management, gray.



Photometry







Power Consumption

Tested at Full Power with PDC Series power supplies.

Standard Nominal Lengths offered provide minimal shadowing. For alternate lengths, please consult Inside Sales with specific request.

High Color Quality (60X2)

				3			•				
Nominal	End and Back Feed	Watts	Nominal	End and Back Feed	Watts	Nominal	End and Back Feed	Watts	Nominal	End and Back Feed	Watts
Length (in)	Actual Length	НО	Length (in)	Actual Length	НО	Length (in)	Actual Length	НО	Length (in)	Actual Length	НО
12	10 11/16	8.3	47	_	-	82	81	45.4	117	116 3/16	61.1
13	12 2/16	8.3	48	47 4/16	28.2	83	82 7/16	46.3	118	117 9/16	62.1
14	13 8/16	8.9	49	48 11/16	29.3	84	83 13/16	46.7	119	119	62.5
15	14 15/16	9.5	50	-	-	85	-	-	120	-	_
16	-	-	51	50 1/16	29.9	86	85 4/16	47.2	121	120 6/16	63.5
17	16 5/16	10.1	52	51 8/16	31.0	87	86 10/16	48.1	122	121 13/16	63.8
18	17 12/16	11.3	53	52 14/16	31.5	88	-	-	123	_	-
19	-	-	54	-	-	89	88 1/16	48.5	124	123 3/16	64.2
20	19 2/16	11.9	55	54 5/16	32.1	90	89 7/16	49.4	125	124 10/16	64.9
21	20 9/16	13.1	56	55 11/16	33.1	91	90 14/16	49.9	126	_	-
22	21 15/16	13.7	57	_	-	92	-	-	127	126	65.2
23	-	-	58	57 2/16	33.7	93	92 4/16	50.3	128	127 7/16	65.9
24	23 6/16	14.3	59	58 8/16	34.8	94	93 11/16	51.2	129	128 13/16	66.3
25	24 12/16	15.5	60	59 15/16	35.3	95	-	-	130	_	_
26	-	-	61	-	-	96	95 1/16	51. <i>7</i>	131	130 4/16	66.6
27	26 3/16	16.1	62	61 5/16	35.9	97	96 8/16	52.6	132	131 10/16	67.3
28	27 9/16	17.3	63	62 12/16	36.9	98	97 14/16	53.0	133	_	_
29	29	17.9	64	_	-	99	-	-	134	133 1/16	67.6
30	_	-	65	64 2/16	37.4	100	99 5/16	53.5	135	134 7/16	68.2
31	30 6/16	19.1	66	65 9/16	38.4	101	100 11/16	54.4	136	135 14/16	68.5
32	31 13/16	19.7	67	66 15/16	38.9	102	-	-	137	-	-
33	-	_	68	-	-	103	102 2/16	54.8	138	137 4/16	68.8
34	33 3/16	20.3	69	68 6/16	39.4	104	103 8/16	55.7	139	138 11/16	69.3
35	34 10/16	21.6	70	69 12/16	40.4	105	104 15/16	56.1	140	-	_
36	-	-	71	-	-	106	-	-	141	140 1/16	69.6
37	36	22.2	72	71 3/16	40.9	107	106 5/16	56.5	142	141 8/16	70.2
38	37 7/16	23.3	73	72 9/16	41.9	108	107 12/16	57.4	143	142 14/16	70.5
39	38 13/16	23.9	74	74	42.4	109	-	-	144	-	-
40	-	_	75	-	-	110	109 2/16	57.9	_		
41	40 4/16	24.4	76	75 6/16	43.2	111	110 9/16	58.8	_		
42	41 10/16	25.5	77	76 13/16	43.7	112	111 15/16	59.3	_		
43	-	_	78	-	-	113	-	_	_		
44	43 1/16	26.0	79	78 3/16	44.1	114	113 6/16	59.7	_		
45	44 7/16	27.1	80	79 10/16	45.0	115	114 12/16	60.7	_		
46	45 14/16	27.7	81	-	-	116	-	_			

Linear Illumination System



Power Consumption

Tested at Full Power with PDC Series power supplies.

Standard Nominal Lengths offered provide minimal shadowing. For alternate lengths, please consult Inside Sales with specific request.

High Efficacy (HE48)

Nominal	End and Back Feed		W	atts		Nominal	End and Back Feed		W	atts		Nominal	End and Back Feed		W	atts		Nominal	End and Back Feed		W	atts	
Length (in)	Actual Length	LO	so	МО	но	Length (in)	Actual Length	ΙO	so	МО	но	Length (in)	Actual Length	ГО	so	МО	но	Length (in)	Actual Length	LO	so	МО	НО
12	10 11/16	1.7	2.5	3.5	5.7	47	46 2/16	6.9	10.7	13.3	24.7	82	81 9/16	12.5	19.9	23.9	42.2	117	-	-	-	-	-
13	12 11/16	1.7	2.5	3.5	5.7	48	-	_	-	-	_	83	-	-	-	-	-	118	117	17.5	27.7	34.3	58.7
14	-	-	-	-	-	49	48 2/16	7.1	11.2	13.9	25.4	84	83 9/16	12.8	20.3	24.5	43.1	119	119	17.8	28.1	34.9	59.6
15	14 10/16	2.0	3.0	4.0	7.2	50	-	_	-	-	-	85	-	-	-	-	_	120	-	-	-	_	-
16	-	_	_	-	-	51	50 1/16	7.4	11.7	14.5	26.3	86	85 8/16	13.1	20.8	25.1	44.1	121	120 15/16	18.1	28.6	35.5	60.5
17	16 10/16	2.4	3.5	4.6	8.7	52	-	_	_	-	_	87	-	_	_	_	_	122	-	-	-	_	
18	-	_	_	-	-	53	52 1/16	7.7	12.3	15.1	27.4	88	87 8/16	13.4	21.3	25.7	45.0	123	122 15/16	18.3	29.0	36.0	62.1
19	18 9/16	2.7	3.9	5.2	10.2	54	-	_	_	-	_	89	-	_	_	_	_	124	-	-	_	_	-
20	-	-	-	-	-	55	54	8.0	12.9	15.7	28.5	90	89 7/16	13.7	21.7	26.3	46.0	125	124 14/16	18.4	29.5	36.6	63.8
21	20 9/16	3.0	4.4	5.8	11.7	56	56	8.4	13.5	16.4	29.5	91	-	-	_	_	_	126	-	-	-	_	_
22	-	_	_	_	-	57	-	_	_	-	_	92	91 7/16	14.0	22.1	26.9	47.0	127	126 14/16	18.6	29.9	37.2	65.4
23	22 8/16	3.4	4.9	6.4	13.2	58	57 15/16	8.7	14.0	17.0	30.6	93	-	_	_	_	_	128	-	_	-	_	
24	-	_	_	-	-	59	-	-	-	-	_	94	93 6/16	14.3	22.6	27.5	47.9	129	128 13/16	18.8	30.4	37.7	67.0
25	24 8/16	3.7	5.4	7.0	14.7	60	59 15/16	9.0	14.6	17.6	31.6	95	-	-	-	-	-	130	-	_	-	_	-
26	-	-	-	-	-	61	-	-	-	-	_	96	95 6/16	14.4	22.8	27.8	48.4	131	130 13/16	18.9	30.8	38.3	68.6
27	26 7/16	4.1	5.9	7.5	15.8	62	61 14/16	9.4	15.2	18.2	32.6	97	-	_	-	_	_	132	-	_	-	_	_
28	-	_	-	-	-	63	-	-	-	-	-	98	97 5/16	14.7	23.3	28.5	49.4	133	132 12/16	19.1	31.2	38.9	70.2
29	28 7/16	4.4	6.4	8.1	16.8	64	63 14/16	9.7	15.6	18. <i>7</i>	33.7	99	-	-	-	-	-	134	-	-	-	_	_
30	-	-	-	-	-	65	-	-	-	-	_	100	99 5/16	15.0	23.7	29.0	50.4	135	134 12/16	19.3	31.8	39.4	70.7
31	30 6/16	4.8	6.9	8.7	17.9	66	65 13/16	10.0	16.1	19.2	34.7	101	-	_	-	_	_	136	-	_	-	_	_
32	-	_	_	-	-	67	-	-	-	-	_	102	101 4/16	15.3	24.1	29.6	51.3	137	136 11/16	19.5	32.3	40.0	71.2
33	32 6/16	5.0	7.2	9.0	18.5	68	67 13/16	10.4	16.5	19.8	35.7	103	-	-	-	-	_	138	-	_	-	_	_
34	-	_	_	_	_	69	-	_	_	-	_	104	103 4/16	15.6	24.6	30.2	52.3	139	138 11/16	19.8	32.8	40.6	71.8
35	34 5/16	5.4	7.7	9.6	19.5	70	69 12/16	10.7	17.0	20.3	36.7	105	-	-	-	-	-	140	_	_	-	-	-
36	-	_	_	-	-	71	-	-	-	-	_	106	105 3/16	15.8	25.0	30.7	53.2	141	140 10/16	20.0	33.3	41.1	72.3
37	36 5/16	5.7	8.2	10.2	20.6	72	71 12/16	11.0	17.4	20.8	37.7	107	-	-	-	-	_	142	-	_	-	_	_
38	-	_	-	-	-	73	-	-	-	-	_	108	107 3/16	16.1	25.5	31.3	54.2	143	142 10/16	20.2	33.9	41.7	72.8
39	38 4/16	6.0	8.7	10.8	21.5	74	73 11/16	11.3	17.9	21.4	38.7	109	-	-	-	-	-	144	_	-	-	_	_
40	-	_	-	-	_	75	-	_	-	-	_	110	109 2/16	16.4	25.9	31.9	55.2						
41	40 4/16	6.2	9.2	11.4	22.3	76	75 11/16	11.6	18.4	22.0	39.6	111	-	-	-	_	_	_					
42	-	_	-	-	-	77	-	-	-	-	-	112	111 2/16	16.7	26.4	32.5	56.1	_					
43	42 3/16	6.4	9.7	12.0	23.1	78	77 10/16	11.9	18.9	22.7	40.5	113	-	-	_	_	_	-					
44	-	_	-	-	_	79	-	_	-	-	_	114	113 1/16	17.0	26.8	33.1	57.0	-					
45	44 3/16	6.7	10.2	12.6	23.9	80	79 10/16	12.2	19.4	23.3	41.4	115	-	-	-	-	_	-					
46	_	_	_	_	_	81	_	_	_	_	_	116	115 1/16	17.3	27.3	33.7	57.9	-					



Power Consumption

Tested at Full Power with PDC Series power supplies.

Standard Nominal Lengths offered provide minimal shadowing. For alternate lengths, please consult Inside Sales with specific request.

High Efficacy (HE64)

				'	riigii Eiric	acy (IIIC	*/				
Nominal	End and Back Feed Actual	Watts	Nominal	End and Back Feed Actual	Watts	Nominal	End and Back Feed Actual	Watts	Nominal	End and Back Feed Actual	Watts
Length (in)	Length	VHO	Length (in)	Length	VHO	Length (in)	Length	VHO	Length (in)	Length	VHO
12	11 8/16	7.6	47	46 5/16	28.2	82	81 2/16	50.4	117	-	-
13	13	7.6	48	47 13/16	29.5	83	82 10/16	51. <i>7</i>	118	117 8/16	72.8
14	-	-	49	-	-	84	_	-	119	119	73.3
15	14 8/16	8.9	50	49 5/16	30.1	85	84 3/16	52.3	120	-	-
16	-	-	51	50 14/16	31.4	86	85 11/16	53.6	121	120 8/16	74.4
17	16	9.5	52	-	-	87	_	-	122	-	-
18	17 9/16	10.7	53	52 6/16	32.0	88	87 3/16	54.2	123	122	74.8
19	-	_	54	53 14/16	33.3	89	88 11/16	55.5	124	123 8/16	75.6
20	19 1/16	11.4	55	-	-	90	-	-	125	-	-
21	20 9/16	12.6	56	55 6/16	34.0	91	90 3/16	56.2	126	125 1/16	76.0
22	-	-	57	56 14/16	35.2	92	91 12/16	57.5	127	126 9/16	76.8
23	22 1/16	13.2	58	-	-	93	-	-	128	-	-
24	23 9/16	14.5	59	58 7/16	36.5	94	93 4/16	58.2	129	128 1/16	77.2
25	-	-	60	59 15/16	37.2	95	94 12/16	59.5	130	129 9/16	78.0
26	25 2/16	15.1	61	-	-	96	-	-	131	-	-
27	26 10/16	16.4	62	61 7/16	38.4	97	96 4/16	60.1	132	131 2/16	78.4
28	-	-	63	62 15/16	39.1	98	97 13/16	61.4	133	132 10/16	79.2
29	28 2/16	17.0	64	-	-	99	_	-	134	-	-
30	29 10/16	18.2	65	64 8/16	40.4	100	99 5/16	62.0	135	134 2/16	79.6
31	_	_	66	66	41.0	101	100 13/16	63.2	136	135 10/16	80.3
32	31 3/16	18.9	67	-	-	102	_	-	137	-	-
33	32 11/16	20.1	68	67 8/16	42.3	103	102 5/16	63.8	138	137 2/16	80.6
34	_	_	69	_	_	104	103 13/16	65.0	139	138 11/16	81.3
35	34 3/16	20.7	70	69	42.9	105	_	-	140	_	_
36	35 11/16	22.0	71	70 8/16	44.2	106	105 6/16	65.6	141	140 3/16	81.7
37	_	-	72	-	-	107	106 14/16	66.8	142	141 11/16	82.4
38	37 3/16	22.6	73	72 1/16	44.9	108	_	-	143	_	-
39	38 12/16	23.9	74	73 9/16	46.1	109	108 6/16	67.4	144	143 3/16	82.7
40	-	-	75	-	-	110	109 14/16	68.5			
41	40 4/16	24.5	76	75 1/16	46.7	111	-		_		
42	41 12/16	25.7	77	76 9/16	48.0	112	111 7/16	69.6	_		
43	_	_	78	_	_	113	112 15/16	70.1	_		
44	43 4/16	26.4	79	78 2/16	48.6	114		-	_		
45	44 13/16	27.6	80	79 10/16	49.8	115	114 7/16	71.2	_		
46	_	-	81	-	_	116	115 15/16	71.7			

Linear Illumination System



Voltage Drop Calculator

The below chart assumes nominal voltage of 24 Volts and a Voltage Drop Allowance of 3% through the wire

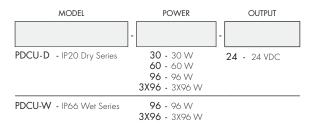
Wattage		Maxi	mum Wire Lengt	h From Power Su	ipply to Start of F	Run [ft]	
[W]	12 AWG	14 AWG	16 AWG	18 AWG	20 AWG	22 AWG	24 AWG
5	1088.2	684.4	430.3	270.6	170.2	107.1	67.3
10	544.1	342.2	215.1	135.3	85.1	53.5	33.7
15	362.7	228.1	143.4	90.2	56.7	35.7	22.4
20	272.0	171.1	107.6	67.7	42.6	26.8	16.8
25	217.6	136.9	86.1	54.1	34.0	21.4	13.5
30	181.4	114.1	71.7	45.1	28.4	17.8	11.2
35	155.5	97.8	61.5	38.7	24.3	15.3	9.6
40	136.0	85.5	53.8	33.8	21.3	13.4	8.4
45	120.9	76.0	47.8	30.1	18.9	11.9	7.5
50	108.8	68.4	43.0	27.1	17.0	10.7	6.7
55	98.9	62.2	39.1	24.6	15.5	9.7	6.1
60	90.7	57.0	35.9	22.6	14.2	8.9	5.6
65	83.7	52.6	33.1	20.8	13.1	8.2	5.2
70	77.7	48.9	30.7	19.3	12.2	7.6	4.8
75	72.5	45.6	28.7	18.0	11.3	7.1	4.5
80	68.0	42.8	26.9	16.9	10.6	6.7	4.2
85	64.0	40.3	25.3	15.9	10.0	6.3	4.0
90	60.5	38.0	23.9	15.0	9.5	5.9	3.7
96	56.7	35.6	22.4	14.1	8.9	5.6	3.5



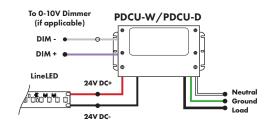
Power Supplies

See Power Supply instructions and spec sheet for wiring information. For a complete list of compatible dimmers, see Compatible Dimming Chart on the Resources page.

Universal Power Supply 1% 120VAC - 277VAC



0-10V dims down to 1%, MLV/ELV/TRIAC dims down to 1%. For a complete list of compatible dimmers, see $\underline{\text{Compatible Dimming Chart}}$ on the Resources page.

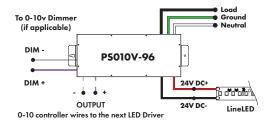


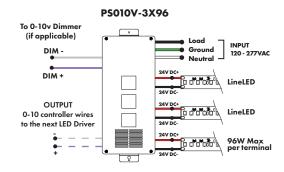
MODELS	PDCU-W 96W	PDCU-W 3X96W	PDCU-D 30W	PDCU-D 60W	PDCU-D 96W	PDCU-D 3X96W
Length	8.66"	11.85"	6.10"	7.93"	8.25"	9.57"
Width	3.73"	4.32"	3.35"	3.35"	4.10"	5.94"
Depth	1.61"	1.81"	1.33	1.32"	1.56"	1.13"

0-10V Dimming Power Supplies 0.1% 120VAC - 277VAC




MODELS	96W	3X96
Length	14.40"	15.75"
Width	5.20"	6.62"
Depth	2.60"	4.95"

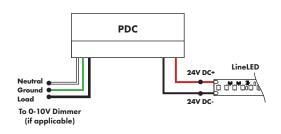




Triac, MLV, ELV, & PWM Compatible Dimmers



MODELS	96W
Length	8.25"
Width	4.10"
Depth	1.56"





Power Supplies

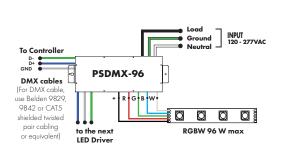
See Power Supply instructions and spec sheet for wiring information. For a complete list of compatible dimmers, see Compatible Dimming Chart on the Resources page.

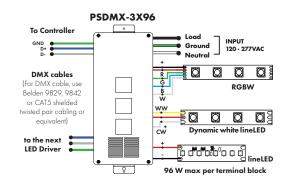
DMX Dimming Power Supplies 120VAC - 277VAC



Features eldoLED's LINEARdrive configurable dimmable drivers

MODELS	96W	3X96
Length	14.40"	15.75"
Width	5.20"	6.62"
Depth	2.60"	4.95"
Depth	2.60"	



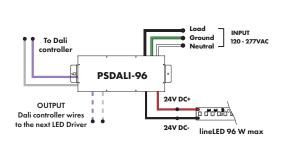


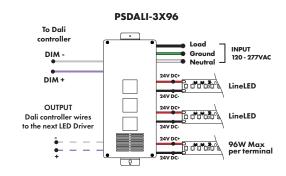
DALI 0% Dimming Power Supplies 120VAC - 277VAC



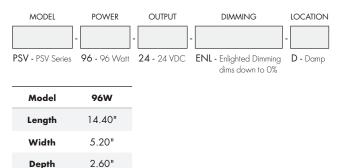
Features eldoLED's LINEARdrive configurable dimmable drivers

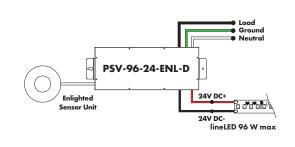
96W	3X96
14.40"	15.75"
5.20"	6.62"
2.60"	4.95"
	14.40"





Enlighted Enabled Dimming Power Supplies 120VAC - 277VAC







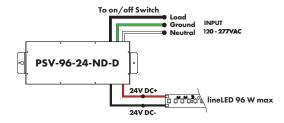
Power Supplies

See Power Supply instructions and spec sheet for wiring information. For a complete list of compatible dimmers, see Compatible Dimming Chart on the Resources page.

Non-Dimming Power Supply 120VAC - 277VAC



MODELS	96W
Length	14.40"
Width	5.20"
Depth	2.60"



\$\text{LUTRON}

Luminii is a Lutron OEM Advantage Partner

Lutron Power Supplies 1%

MODEL

LTEA4U1UKL-CV240

Lutron - Hi-lume™ 1% 2-wire LED Driver
40W max

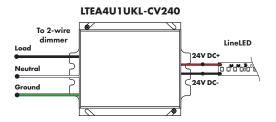
(120V forward phase only)

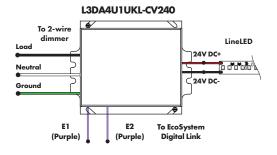
MODEL

L3DA4U1UKL-CV240

Hi-lume™ 1% EcoSystem Voltage LED driver
40W max

MODELS	LTEA41UKL-CV240	L3DA4U1UKL-CV240
Length	4.89"	4.98"
Width	4.00"	4.00"
Depth	2.62"	2.62"





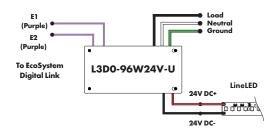
\$\$LUTRON

Luminii is a Lutron OEM Advantage Partner

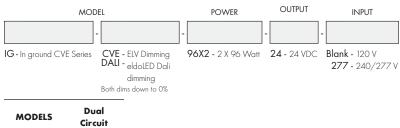
Lutron Power Supplies 0.1%

L3D0-96W24V-U	
Hilume™ 0.1% EcoSystem Voltage LED Driver with Soft-On, Fade-to-Black™ 96W max	

MODELS	L3D0
Length	10.50"
Width	5.50"
Depth	2.00"



In-Ground Power Supplies



MODELS	Dual Circuit
Length	8.40"
Width	8.30"
Depth	8.10"

