## Linear Illumination System





#### **Features**

- 24VDC Class 2 fixtures made to order up to 144". Fixtures can be linked up to 30' depending on output
- Suitable for undercabinet, millwork recessed, and surface mount applications
- Approved for closet/storage space installation per NEC 410.16(Å) (3) and 410.16(C)(5)
- Class two listed for damp locations.
- Dot free even illumination with frosted lens
- 5 year warranty

- Warm Dim follows the incandescent dimming curve and is compatible with MLV, ELV, and Incandescent dimmers.
- Dynamic White allows individual control of CCT and output
- RGB options offer balanced output across the color gamut and a true white with RGBW
- Proprietary strong bond solder method handles up to 50 lbs of pull force on wire leads and connectors









## Finish Options (see page 2 for additional information)

Silver Anodized Black

Bronze

White Matte Black Warm Nickel

Aged Brass Polished Gold Chrome









#### **Technical Information**

TYPE	Warm Dim	Dynami	ic White	RG	BW	R	GB	Pixel		
OUTPUT OPTIONS	WD68SO (19K-27K)	DW68SO (27K-65K)	DW68HO (27K-65K)	RGBW36SO	RGBW36HO	RGB42SO	RGB42HO	RGBWX18SO	RGBX18SO	
Lumens Output (all channels full on) (with a Round Frosted Lens)	211 lm/ft	256 lm/ft	307 lm/ft	128 lm/ft	213 lm/ft	127 lm/ft	187 lm/ft	155 lm/ft	102 lm/ft	
Average Power Consumption (for a 4' section)	5.4 W/ft	4.6 W/ft	5.6 W/ft	4 W/ft	7.6 W/ft	4.5 W/ft	8.3 W/ft	5.7 W/ft	4.5 W/ft	
Efficacy	39 lm/W	56 lm/W	55 lm/W	32 lm/W	28 lm/W	28 lm/W	23 lm/W	27 lm/W	23 lm/W	
Max Run Length (in series)	20 ft	32 ft	32 ft	26 ft	13 ft	28 ft	13 ft	20 ft	30 ft	
Max Ambient Temperature*	50°C [122°F]	50°C [	122°F]	50°C	[122°F]	50°C	[122°F]	50°C [122°F]		
Control/Dimming Protocol	MLV, ELV, Inc.	0-10\	/, DMX		D/	ΜX		SPI Protocol UCS 2904	SPI Protocol UCS 2903	

<sup>\*</sup>Max Ambient Temperature to maintain L70 of 50k+ hours. Exceeding Max Ambient Temperature may result in decreased life/output. Consult Technical Support for specific inquiries

,	Warm [	)im (W	D68)									
		TM-30										
ССТ	CRI	$R_{f}$	$R_g$	R9								
1900K	96	92	96	94								
2700K	96	93	106	95								

Dy	namic \	White (	DW68)	
		TM	-30	
ССТ	CRI	$R_{f}$	$R_g$	R9
1900K	97	94	98	95
2700K	98	96	101	91
2900K	98	96	102	94
3500K	97	94	105	97
4100K	95	91	104	79
4400K	97	91	101	97
6500K	92	88	97	64

_	TM-30											
Tape	CRI	$R_{f}$	$R_g$	R9								
RGBW36	95	93	106	84								
RGBWX18	93	91	99	64								

D	W68
ССТ	Multiplier
27K - 65K	1.00
19K - 35K	0.78

Dominant Wavelength										
Color	RGB42/ RGBW36									
Red	620nm									
Green	525nm									
Blue	467nm									

## **Ordering Code**

MODEL	LENGTH1	OUTPUT	CCT	LENS <sup>2</sup>	MOUNTING	FINISH <sup>3</sup>	POSITION TYPE	POWER FEED
-	-		-	-	-	-	-	-
K45M-Kendo 45MR	12"-144" 3" increments	WD68SO-Standard	<b>19K27K</b> - 1900K - 2700K	RF-Round Frosted	CB-Concelead Bracket	SA-Silver Anodized BK-Black BZ-Bronze	LE-Left End RE-Right End LB-Left Back	1 - 72" wire leads 1X2 - 72" wire leads at both ends 2 - 72" wire leads at one end
	12"-144" 2" increments	DW68HO-Standard DW68VHO-High	19K35K - 1900K - 3500K 27K65K - 2700K - 6500K			WH-White MBK-Matte Black WN-Warm Nickel	RB-Right Back	and Quick Connect at other 3-Single Quick Connect 4-Dual Quick Connect
	12"-144" 2" increments	RGBW36SO - Standard RGBW36HO - High RGB42SO - Standard RGB42HO - High	CLR - Color			LB - Light Brass PG - Polished Gold <sup>4</sup> CH - Chrome <sup>4</sup>		
	12"-144" 4" increments	RGBWX18SO-Standard RGBX18SO-Standard	PXSPI-Smart Pixel Control					

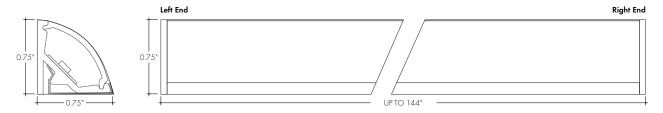
Custom lengths and increments are available, please consult Inside Sales with specific request.

Warm Dim and Dynamic White options can be used to comply with Title 24 JA8 at max brightness depending on Lens selection, see multiplier charts to calculate specific efficacy.

<sup>3 -</sup> Non SA finishes may have extended lead times. Custom RALs are available, please consult Inside Sales with specific request 4 - Polished Gold finishes have a maximum fixture length of 48", and Chrome finishes have a maximum fixture length of 72".




#### **Product Dimensions**



Front View (concealed mounting bracket on bottom)

#### **Finish Options**

- Finish options are available in a wide variety, allowing for complete customization of style and aesthetic.
- Non Silver Anodized finishes may have extended lead times.
- Polished Gold finishes have a maximum fixture length of 48", and Chrome finishes have a maximum fixture length of 72".
- Custom RALs are available, please consult Inside Sales with specific request.





#### **Powerfeeds and Connectors**









### LMC-70 Male quick-connect long, 2 pin, 70" 70.0"

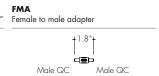
Male QC

Male QC

Male QC

#### EC-48 Female/Female Extension Cable, 2 pin, 48" 48 O'

Female QC

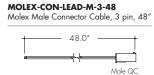


#### For use with Dynamic White (DW68), RGB Pixel (RGBX18) and RGBW Pixel (RGBWX18):

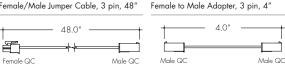












Female QC

#### For use with RGB (RGB42):

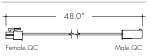






**MOLEX-CON-LEAD-M-4-48** Molex Male Connector Cable, 4 pin, 48" 48.0"

MOLEX-JC-F-M-4-48 Female/Male Jumper Cable, 4 pin, 48"



MOLEX-JC-M-M-4-4

MOLEX-JC-M-M-3-4

Female to Male Adapter, 4 pin, 4"

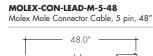


#### For use with RGBW (RGBW36):



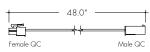







MOLEX-JC-F-M-5-48







Female to Male Adapter, 5 pin, 4"



### **Powerfeeds Position/Type**




















Single Female Quick Connect

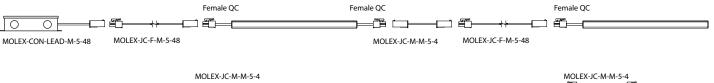


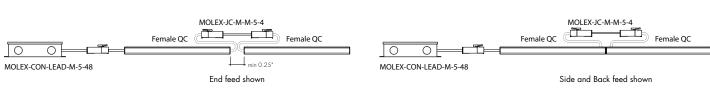




Side and Back feeds shown as dashed lines All wires are 18 AWG unless otherwise specified

### Sample Layout







## Lens Option / Light Transmission

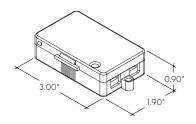
	Lens/Accessory
Output Options	Round Frosted
WD68SO - 27K	ND
WD68SO - 19K	ND
DW68SO (All On)	ND
DW68SO (1-Channel)	ND
DW68HO (All On)	ND
DW68HO (1-Channel)	ND
RGBW36SO	ND
RGBW36HO	ND
RGB42SO	ND
RGB42HO	ND
RGBWX18SO	SD
RGBX18SO	SD
Transmission Percentage	100%



CD - Clear Dotting SD - Slight Dotting  ${\bf ND}$  - No Dotting

## **Accessory Options**

**LVSP-4T-BK**Low Voltage, 4 Terminal Splice Box, Black





## **Power Consumption**

Tested at Full Power with PDC Series power supplies.

\*For Back add 4/16" (1/4") to Actual Length. Standard Nominal Lengths offered provide minimal shadowing. For alternate lengths, please consult Inside Sales with specific request.

#### Warm Dim (WD68)

Nominal	End Feed	Watts	Nominal	End Feed	Watts	Nominal	End Feed	Watts Nomina		End Feed	Watts
Length (in)	Actual Length*	so	Length (in)	Actual Length*	so	Length (in)	Actual Length*	so	Length (in)	Actual Length*	so
12	10 11/16	4.6	47	-	_	82	-	_	117	116 8/16	47.5
13	-	-	48	47 10/16	21.0	83	82 1/16	34.8	118	-	_
14	13 3/16	5.8	49	_	_	84	_	_	119	119	48.3
15	_	-	50	_	_	85	84 9/16	35.7	120	_	_
16	15 10/16	6.9	51	50 1/16	22.0	86	-	_	121	-	-
17	_	_	52	_	_	87	87	36.7	122	121 7/16	49.1
18	_	_	53	52 9/16	23.0	88	_	_	123	_	_
19	18 2/16	8.0	54	_	_	89	_	_	124	123 15/16	49.9
20	-	-	55	-	_	90	90 89 7/16		125	-	_
21	20 9/16	9.1	56	55	24.1	91	-	-	126	-	_
22	-	-	57	-	_	92	91 15/16	38.6	127	126 6/16	50.6
23	_	-	58	57 8/16	25.1	93	_	-	128	_	_
24	23	10.2	59	_	_	94	_	_	129	128 13/16	51.5
25	_	-	60	59 15/16	26.1	95	94 6/16	39.6	130	_	_
26	25 8/16	11.3	61	-	-	96	_	-	131	-	_
27	_	-	62	_	_	97	96 13/16	40.5	132	131 5/16	52.5
28	27 15/16	12.3	63	62 6/16	27.1	98	_	-	133	_	_
29	-	-	64	-	_	99	_	-	134	133 12/16	53.3
30	_	-	65	64 14/16	28.0	100	99 5/16	41.4	135	-	_
31	30 6/16	13.4	66	_	_	101	_	_	136	_	_
32	_	-	67	_	_	102	101 12/16	42.2	137	136 3/16	54.2
33	32 14/16	14.5	68	67 5/16	29.0	103	_	-	138	-	-
34	_	_	69	_	_	104	_	_	139	138 11/16	54.8
35	_	_	70	69 12/16	30.0	105	104 4/16	43.0	140	_	-
36	35 5/16	15.6	71	_	_	106	_	_	141	_	_
37	_	_	72	_	_	107	106 11/16	43.9	142	141 2/16	55.4
38	37 13/16	16.7	73	72 4/16	30.9	108	_	_	143	_	_
39	_	-	74	_	_	109	_	-	144	143 9/16	56.2
40	_	_	75	74 11/16	32.0	110	109 2/16	44.8			
41	40 4/16	17.8	76	-	_	111	-	_	_		
42	_	-	77	_	_	112	111 10/16	45.8	_		
43	42 11/16	18.9	78	77 2/16	33.1	113	_	_			
44	_	_	79	_	_	114	_	_			
45	_	_	80	79 10/16	33.9	115	114 1/16	46.6	-		
46	45 3/16	20.0	81	_	-	116	_	_			



## **Power Consumption**

Tested at Full Power with PDC Series power supplies.

\*For Back add 4/16" (1/4") to Actual Length. Standard Nominal Lengths offered provide minimal shadowing. For alternate lengths, please consult Inside Sales with specific request.

#### Dynamic White (DW68)

Nominal	End Feed	W	atts	Nominal	End Feed	w	'atts	Nominal	End Feed	W	atts	Nominal	End Feed	W	atts
Length (in)	Actual Length*	SO	НО	Length (in)	Actual Length*	SO	НО	Length (in)	Actual Length*	SO	НО		Actual Length*	SO	НО
12	10 11/16	4.6	5.9	47	_	_	_	82	_	_	_	117	116 8/16	41.5	50.8
13	-	_	-	48	47 10/16	18.3	23.1	83	82 1/16	29.9	37.3	118	_	_	-
14	13 3/16	4.6	5.9	49	_	-	_	84	_	_	-	119	119	41.9	51.5
15	_	-	-	50	_	-	_	85	84 9/16	30.5	38.5	120	_	-	-
16	15 10/16	5.9	7.4	51	50 1/16	19.0	24.0	86	_	_	-	121	-	_	-
17	_	_	_	52	_	_	_	87	87	31.4	39.5	122	121 7/16	42.7	52.5
18	-	_	_	53	52 9/16	20.0	25.4	88	_	_	_	123	_	_	-
19	18 2/16	6.7	8.4	54	-	_	_	89	_	_	_	124	123 14/16	43.3	53.0
20	_	_	_	55	-	_	_	90	89 7/16	32.7	40.9	125	-	_	_
21	20 9/16	7.9	9.8	56	55	20.7	26.3	91	91 –		_	126	-	_	_
22	-	-	-	57	_	_	-	92	91 15/16	33.6	41.8	127	126 6/16	44.0	53.5
23	_	-	-	58	57 8/16	21.8	27.7	93	_	_	_	128	_	-	-
24	23	8.7	10.8	59	_	_	-	94	_	_	_	129	128 13/16	45.0	54.3
25	_	_	-	60	59 15/16	22.5	28.6	95	94 6/16	34.9	43.3	130	_	_	-
26	25 8/16	9.8	12.3	61	_	_	_	96	_	_	_	131	_	_	-
27	_	_	-	62	_	-	-	97	96 13/16	35.8	44.2	132	131 5/16	45.6	54.8
28	27 15/16	10.6	13.3	63	62 6/16	23.7	29.8	98	_	_	_	133	_	_	-
29	_	-	-	64	_	-	-	99	_	-	-	134	133 12/16	46.5	55.7
30	_	_	-	65	64 14/16	24.6	30.6	100	99 5/16	36.4	44.8	135	_	_	-
31	30 6/16	11.8	14.8	66	_	-	-	101	_	_	-	136	_	_	-
32	_	_	-	67	_	-	-	102	101 12/16	37.4	45.7	137	136 3/16	46.8	56.3
33	32 14/16	12.6	15.8	68	67 5/16	25.4	31.3	103	_	-	-	138	-	_	-
34	_	_	-	69	_	_	_	104	_	_	_	139	138 11/16	47.3	57.4
35	_	_	-	70	69 12/16	26.7	32.4	105	104 4/16	38.0	46.3	140	_	_	-
36	35 5/16	13.4	16.8	71	_	-	_	106	_	_	-	141	_	_	-
37	_	_	-	72	_	_	_	107	106 11/16	39.0	47.2	142	141 2/16	47.6	58.1
38	37 13/16	14.5	18.3	73	72 4/16	27.6	33.1	108	_	_	-	143	_	_	-
39	_	_	-	74	_	_	_	109	_	_	_	144	143 9/16	48.1	59.1
40	_	_	_	75	74 11/16	28.4	34.3	110	109 2/16	39.7	47.8				
41	40 4/16	15.3	19.3	76	_	_	-	111	_	-	_	_			
42	_	_	-	77	_	_	-	112	111 10/16	40.3	48.9	_			
43	42 11/16	16.4	20.7	78	77 2/16	28.9	35.2	113	_	_	_	_			
44	_	-	-	79	_	-	-	114	_	-	_	_			
45	_	-	-	80	79 10/16	29.5	36.4	115	114 1/16	40.8	49.7	_			
46	45 3/16	17.2	21.7	81				116				-			

# Kendo 45M Round - Dynamic Color

# Linear Illumination System



## **Power Consumption**

Tested at Full Power with PDC Series power supplies.

\*For Back add 4/16" (1/4") to Actual Length. Standard Nominal Lengths offered provide minimal shadowing. For alternate lengths, please consult Inside Sales with specific request.

#### RGB/RGBW (RGB42/RGBW36)

			Watts Watts		Watts						Watts												
Nominal Length	End Feed Actual	RGB	W36	RG	B42	Nominal Length	End Feed Actual	RGB	W36	RG	B42	Nominal Length	End Feed Actual	RGB'	W36	RGI	B42	Nominal Length	End Feed Actual	RGB'	W36	RGI	B42
(in)	Length*	so	НО	so	НО	(in)	Length*	SO	НО	so	НО	(in)	Length*	so	НО	so	НО	. (in)	Length*	so	но	so	НО
12	10 11/16	4.0	7.3	4.4	8.6	47	46 2/16	14.4	27.5	16.8	31.3	82	81 9/16	26.1	49.6	29.4	53.8	117	_	-	-	_	-
13	12 11/16	4.0	7.3	4.4	8.6	48	-	-	-	-	-	83	-	-	-	_	-	118	117	37.1	66.2	41.3	73.1
14	-	-	_	_	-	49	48 2/16	15.1	28.8	17.5	32.7	84	83 9/16	26.8	50.8	30.0	55.0	119	119	37.8	67.5	41.9	74.0
15	14 10/16	4.5	8.5	5.2	10.0	50	_	_	-	_	_	85	_	_	-	_	_	120	-	_	-	_	_
16	-	_	_	-	_	51	50 1/16	15.8	30.0	18.3	34.0	86	85 8/16	27.4	51.9	30.7	56.2	121	120 15/16	38.6	68.7	42.6	74.9
17	16 10/16	5.1	9.7	5.9	11.3	52	-	-	_	-	-	87	_	_	_	-	_	122	-	-	_	-	_
18	-	_	-	-	-	53	52 1/16	16.4	31.2	18.9	35.1	88	87 8/16	28.0	52.9	31.4	57.3	123	122 15/16	39.2	69.7	43.2	75.3
19	18 9/16	5.6	10.9	6.7	12.6	54	-	_	_	-	-	89	_	_	_	-	-	124	-	-	_	_	_
20	-	-	-	-	-	55	54	17.0	32.4	19.6	36.3	90	89 7/16	28.6	53.8	32.2	58.4	125	124 14/16	39.7	70.7	43.8	75.7
21	20 9/16	6.2	12.1	7.4	13.9	56	56	17.6	33.5	20.3	37.5	91	-	-	_	-	-	126	-	-	_	-	_
22	-	-	-	-	-	57	-	_	_	-	_	92	91 7/16	29.2	54.8	32.9	59.5	127	126 14/16	40.3	71.7	44.4	76.1
23	22 8/16	6.7	13.3	8.2	15.2	58	57 15/16	18.2	34.7	21.0	38.7	93	_	_	_	-	-	128	-	-	_	_	_
24	-	-	-	-	_	59	-	_	_	-	_	94	93 6/16	29.9	55.8	33.6	60.5	129	128 13/16	40.8	72.8	45.0	76.6
25	24 8/16	7.3	14.5	8.9	16.6	60	59 15/16	18.9	35.9	21.7	39.8	95	_	-	_	_	_	130	-	_	_	-	_
26	-	_	_	_	_	61	-	_	_	-	_	96	95 6/16	30.2	56.3	34.0	61.1	131	130 13/16	41.4	73.8	45.6	77.0
27	26 7/16	8.0	15.7	9.6	18.0	62	61 14/16	19.5	37.1	22.4	41.1	97	_	-	_	_	_	132	-	_	_	-	_
28	_	_	_	_	_	63	_	_	_	_	_	98	97 5/16	30.8	57.2	34.7	62.2	133	132 12/16	41.9	74.8	46.3	77.4
29	28 7/16	8.6	17.0	10.4	19.4	64	63 14/16	20.2	38.4	23.2	42.4	99	-	-	-	_	_	134	-	-	-	-	_
30	_	_	_	_	_	65	_	_	_	_	_	100	99 5/16	31.3	57.9	35.4	63.4	135	134 12/16	42.5	75.5	46.8	78.1
31	30 6/16	9.3	18.2	11.1	20.7	66	65 13/16	20.8	39.7	24.0	43.7	101	_	_	_	_	_	136	-	_	_	_	_
32	_	_	_	_	_	67	_	_	_	_	_	102	101 4/16	31.9	58.6	36.0	64.7	137	136 11/16	43.1	76.3	47.3	78.8
33	32 6/16	9.7	18.8	11.5	21.4	68	67 13/16	21.5	41.0	24.7	45.1	103	_	_	_	_	_	138	-	_	_	_	
34	-	-	-	-	-	69	-	-	-	-	-	104	103 4/16	32.4	59.3	36.7	65.9	139	138 11/16	43.7	77.0	47.8	79.6
35	34 5/16	10.3	20.0	12.2	22.8	70	69 12/16	22.1	42.3	25.5	46.4	105	-	-	_	-	-	140	-	-	_	-	-
36	_	_	_	_	-	71	_	_	-	-	-	106	105 3/16	32.9	60.0	37.3	67.2	141	140 10/16	44.3	77.7	48.3	80.3
37	36 5/16	11.0	21.3	13.0	24.2	72	71 12/16	22.8	43.5	26.3	47.8	107	_	-	-	_	_	142	_	-	-	-	-
38	-	_	_	-	_	73	-	_	-	-	_	108	107 3/16	33.5	60.7	38.0	68.4	143	142 10/16	44.9	78.5	48.8	81.0
39	38 4/16	11.7	22.5	13.7	25.6	74	73 11/16	23.5	44.8	26.9	49.0	109	-	-	-	-	-	144	-	-	_	-	-
40	-	-	-	_	-	75	-	-	-	-	-	110	109 2/16	34.0	61.4	38.6	69.7						
41	40 4/16	12.4	23.8	14.5	27.0	76	75 11/16	24.1	46.0	27.6	50.2	111	_	-	-	_	-						
42	-	_	_	_	-	77	-	-	-	_	_	112	111 2/16	34.8	62.6	39.3	70.5	-					
43	42 3/16	13.1	25.0	15.2	28.5	78	77 10/16	24.8	47.2	28.2	51.4	113	_	_	-	_	_	-					
44	_	_	_	_	_	79	_	_	-	_	_	114	113 1/16	35.6	63.8	39.9	71.4	-					
45	44 3/16	13.8	26.3	16.0	29.9	80	79 10/16	25.4	48.4	28.8	52.6	115	_	-	-	_	_	-					
46	-	_	_	_	_	81	-	_	_	_	_	116	115 1/16	36.3	65.0	40.6	72.3	-					

# Linear Illumination System



## **Power Consumption**

Tested at Full Power with PDC Series power supplies.

\*For Back add 4/16" (1/4") to Actual Length. Standard Nominal Lengths offered provide minimal shadowing. For alternate lengths, please consult Inside Sales with specific request.

#### **PIXEL**

N . 1 5 15 1	W	atts			_ w	atts			_ w	atts			w	Watts			
Nominal Length (in)	End Feed Actual Length*	RGBX18	RGBWX18	Nominal Length (in)	End Feed Actual Length*	RGBX18	RGBWX18	Nominal Length (in)	End Feed Actual Length*	RGBX18	RGBWX18	Nominal Length (in)	End Feed Actual Length*	RGBX18	RGBWX18		
()	g	SO	so	(,		so	so	(,		so	so	(,		SO	SO		
12	8 12/16	4.6	5.7	47	_	_	_	82	_	_	_	117	_	_	_		
13	12 11/16	4.6	5.7	48	_	_	_	83	_	_	_	118	_	_	_		
14	_	_	_	49	48 2/16	17.4	21.9	84	83 9/16	29.8	37.1	119	119	40.9	51.2		
15	-	_	_	50	_	_	_	85	_	_	_	120	_	_	_		
16	-	_	_	51	-	_	_	86	_	_	_	121	_	_	_		
17	16 10/16	6.1	7.5	52	-	_	_	87	-	_	_	122	-	-	_		
18	_	-	_	53	52 1/16	18.9	23.7	88	87 8/16	31.1	38.7	123	122 15/16	42.1	52.8		
19	_	-	_	54	_	_	_	89	-	_	_	124	_	_	_		
20	_	-	_	55	_	_	_	90	-	_	_	125	-	_	_		
21	20 9/16	7.6	9.4	56	56	20.3	25.4	91	_	_	_	126	-	_	_		
22	-	-	_	57	-	-	_	92	91 7/16	32.4	40.3	127	126 14/16	43.3	54.3		
23	_	-	_	58	_	_	_	93	-	_	_	128	_	_	_		
24	_	-	_	59	_	_	_	94	-	_	_	129	-	_	_		
25	24 8/16	9.1	11.3	60	59 15/16	21.7	27.1	95	-	_	_	130	_	-	_		
26	-	_	_	61	_	_	_	96	95 6/16	33.4	41.6	131	130 13/16	44.5	55.9		
27	_	-	_	62	_	_	_	97	-	_	_	132	-	_	_		
28	-	-	_	63	-	-	_	98	-	_	_	133	-	-	_		
29	28 7/16	10.6	13.2	64	63 14/16	23.0	28.8	99	-	_	_	134	-	-	_		
30	_	-	_	65	_	_	-	100	99 5/16	34.6	43.2	135	134 12/16	45.7	57.4		
31	_	-	-	66	-	_	-	101	_	_	_	136	_	-	_		
32	_	-	_	67	_	_	_	102	_	_	_	137	_	_	_		
33	32 6/16	11.7	14.6	68	67 13/16	24.4	30.5	103	_	_	_	138	_	-	_		
34	-	-	_	69	-	_	_	104	103 4/16	35.9	44.8	139	138 11/16	46.9	58.9		
35	_	_	_	70	_	_	_	105	_	_	_	140	_	_	_		
36	-	-	_	71	-	_	_	106	_	_	-	141	_	-	-		
37	36 5/16	13.1	16.5	72	71 12/16	25.8	32.3	107	_	_	_	142	_	_	_		
38	_	_	_	73	_	_	_	108	107 3/16	37.2	46.4	143	142 10/16	48.0	60.4		
39	_	_	_	74	_	_	_	109	_	_	_	144	_	-	_		
40	_	_	_	75	_	_	_	110	_	_	_						
41	40 4/16	14.6	18.3	76	75 11/16	27.1	33.9	111	_	_	_	_					
42	_	_	_	77	_	_	_	112	111 2/16	38.4	48.0	_					
43	_	_	_	78	_	_	_	113	_	_	_	_					
44	_	-	-	79	_	_	-	114	_	-	-	_					
45	44 3/16	16.0	20.1	80	79 10/16	28.4	35.5	115	_	-	-	_					
46	_	_	_	81	_	_	_	116	115 1/16	39.7	49.6						



## **Voltage Drop Calculator**

The below chart assumes nominal voltage of 24 Volts and a Voltage Drop Allowance of 3% through the wire

Wattage [W]	Maximum Wire Length From Power Supply to Start of Run [ft]						
	12 AWG	14 AWG	16 AWG	18 AWG	20 AWG	22 AWG	24 AWG
5	1088.2	684.4	430.3	270.6	170.2	107.1	67.3
10	544.1	342.2	215.1	135.3	85.1	53.5	33.7
15	362.7	228.1	143.4	90.2	56.7	35.7	22.4
20	272.0	171.1	107.6	67.7	42.6	26.8	16.8
25	217.6	136.9	86.1	54.1	34.0	21.4	13.5
30	181.4	114.1	71.7	45.1	28.4	17.8	11.2
35	155.5	97.8	61.5	38.7	24.3	15.3	9.6
40	136.0	85.5	53.8	33.8	21.3	13.4	8.4
45	120.9	76.0	47.8	30.1	18.9	11.9	7.5
50	108.8	68.4	43.0	27.1	17.0	10.7	6.7
55	98.9	62.2	39.1	24.6	15.5	9.7	6.1
60	90.7	57.0	35.9	22.6	14.2	8.9	5.6
65	83.7	52.6	33.1	20.8	13.1	8.2	5.2
70	77.7	48.9	30.7	19.3	12.2	7.6	4.8
75	72.5	45.6	28.7	18.0	11.3	7.1	4.5
80	68.0	42.8	26.9	16.9	10.6	6.7	4.2
85	64.0	40.3	25.3	15.9	10.0	6.3	4.0
90	60.5	38.0	23.9	15.0	9.5	5.9	3.7
96	56.7	35.6	22.4	14.1	8.9	5.6	3.5



### **Power Supplies**

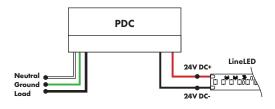
See fixture and power supply instructions & spec sheet for wiring information. Dimming possible in select models - view Luminii website for list of compatible dimmers.

#### For use with Warm Dim, WD68

#### Triac, MLV, & ELV Compatible Dimmers



MODELS	96W
Length	8.25"
Width	4.10"
Depth	1.56"



#### For use with Dynamic White, DW68

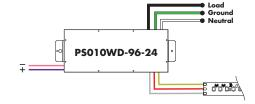
#### 0-10V Warm Dimming 0% Power Supply 120VAC - 277VAC

(for warm dimming of Dynamic White option)



Requires a 0-10V controller to work properly

PSO10TW - 0-10 Tunable White LED Driver



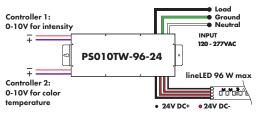
#### 0-10V Tunable White 0% Dimming Power Supply 120VAC - 277VAC (for tunable white control of Dynamic White option)



**96** - 96 Watt

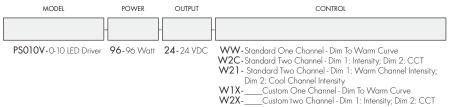
Requires two 0-10V controllers to work properly





#### Customizable Dim to Warm or Variable White via 0 - 10V

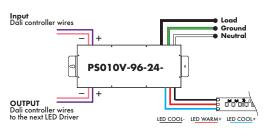
(for tunable white or warm dimming control of Dynamic option)



2.60"

24 - 24 VDC

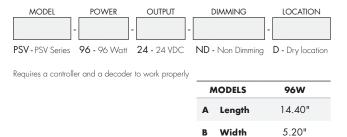
Requires a 0-10V controller to work properly



#### For use with RGB/RGBW/Pixel, RGB42/RGBW36/RGBX18/RGBWX18

Depth

#### Non-Dimming Power Supply 120VAC - 277VAC





### **Power Supplies**

See fixture and power supply instructions & spec sheet for wiring information. Dimming possible in select models - view Luminii website for list of compatible dimmers.

#### For use with RGB/RGBW, RGB42/RGBW36 or with Dynamic White, DW68

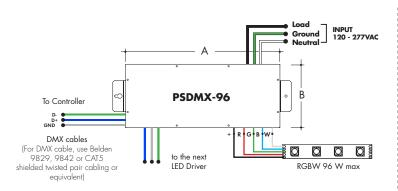
#### DMX 0% Dimming Power Supplies 120VAC - 277VAC

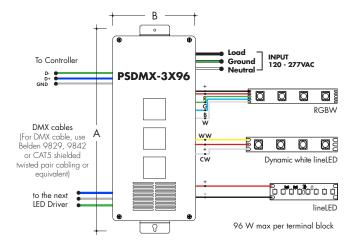


Features eldoLED's LINEARdrive configurable dimmable drivers.

DDMX-RGBW DMX Decoder not required when purchasing this power supply.

MODELS	96W	3X96
A Length	14.40"	15.75"
B Width	5.20"	6.62"
Depth	2.60"	4.95"



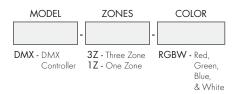


#### DMX-1Z-RGBW, DMX-3Z-RGBW

RGBW LED 1 or 3 Zone Controller



ORDERING CODE



DMX /Wireless RGB-W wall-mount controller controls DMX lighting fixtures, wireless control of RGB-W lighting fixture or use both simultaneously. Fits in any standard US switch box. Includes all the outputs in the back of the controller.

Control brightness levels with a single touch, personalize and memorize 3 different scenes, and even create 3 variations of white.

#### **Features**

- 2 in 1 in-Wall Controller: DMX Control or Wireless RGB-W
- 65,000 Color Options, Dimming and Speed Control
- Memory Function
- 50 Foot Wireless Range
- Easily Fits Standard US Switch Boxes
- Touch Sensitive Glass Surface
- Includes 10 Built in Programs, or Create and Play Your Own

#### **Operating Voltage**

12 - 24V DC

## Color Parameters

- Brightness
- Saturation
- Primary colors
- Fading
- Color changing speed



#### Touch DMX Controller

Touchscreen digital LED controller



MODEL

#### TSDMX-E

TSDMX-E - Touchscreen DMX controller

Programmable advanced DMX512 lighting controller featuring a touch-screen interface. Operates as stand alone controller or integrated with most architectural lighting control systems. Can controller endless DMX512 enabled devices.

Mounts to standard single or dual gang wall box with the included power supply inside the junction box. Terminal block design for power and data connections.

#### Features

- Sleek glass design which sits 0.43" from the wall
- Graphical color display to show selected environment
- Color/dimmer/speed palette
- · Color temperature mixing
- · Touch sensitive buttons. No mechanical parts
- Touch sensitive wheel allows for accurate color selection
- Multi-zone microSD memory
- Multi-room control with 500 scenes, 10 zones
- 1024 DMX channels. Control 340 RGB fixtures
- USB & Ethernet connectivity for programming and control

#### **Power Supply**

7 VDC (included)

#### Programmability

PC, Mac, Tablet, Smartphone

#### **Output Signal**

DMX512 (1024 channels)

#### **Color Parameters**

- Brightness
- Saturation
- Speed of color changing sequence
- Fading / dimming / brightness

#### **DMX Decoder**

DMX signal to RGBW decoder (required to operate DMX controller)



ORDERING CODE

MODEL

DDMX-RGBW

DDMX-RGBW - DMX decoder

Translates controller DMX512 programs for RGB and white LED strips.

Unique DMX address for the decoder can be set easily and displayed by the numeric display on the case. Changing and resetting the DMX address requires manual input.

Use power repeater to expand output.

#### **Operating Voltage**

12-36 VDC

#### **Power Capacity**

up to 96W at 24V

#### **Operating Temperature Range**

from  $-4^{\circ}F$  to  $+122^{\circ}F$  in case

## **Smart Pixel Decoder**

SPI signal to DMX signal decoder



SR-DMX-SPI

SR-DMX-SPI - Smart Pixel Decoder

The SR-DMX-SPI is a smart LED pixel decoder that controls RGB/RGBW pixel LED strips with SPI signal. Designed with an OLED backlit panel, the pixel controller allows for easy configuration of most settings. Four push buttons are available for control of the LED functions.

\*For pixel only.

#### **Features**

- 2 in 1 in-Wall Controller: DMX Control or Wireless RGB-W
- SPI signal output for RGB/RGBW pixel light control
- DMX512 controllable and RF/WIFI remote controllable
- Capable of addressing up to 1020 RGB pixels & 765 RGB pixels
- OLED panel allows for easy configuration

#### **Operating Voltage**

12 - 36V DC

Power capacity

up to 96W at 24V

Operating temperature range

from -4°F to +122°F in case