Models BA42WET

#### Please read all instructions prior to installation and keep for future reference!

- 1. Product should be installed by a qualified electrician.
- Prior to installation ensure power is off at fuse box to prevent electrical shock.

  Use only with Class 2 power unit. Utiliser seulement avec Classe 2 unite d'alimentation electrique.

  Suitable for wet Locations. Convient Aux Emplacements Humides. 2.

- 5. For under-cabinet or shelf mount.6. Conforms to UL STD 2108. Certified to CSA STD C22.2 No.250.0.



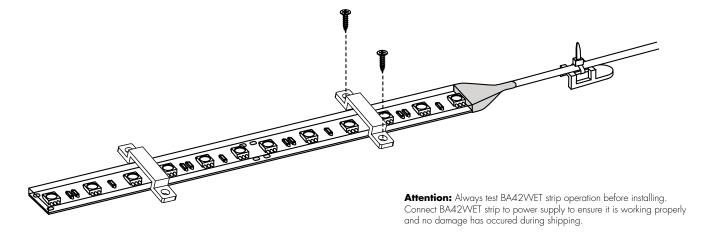
REVO.1 02222024

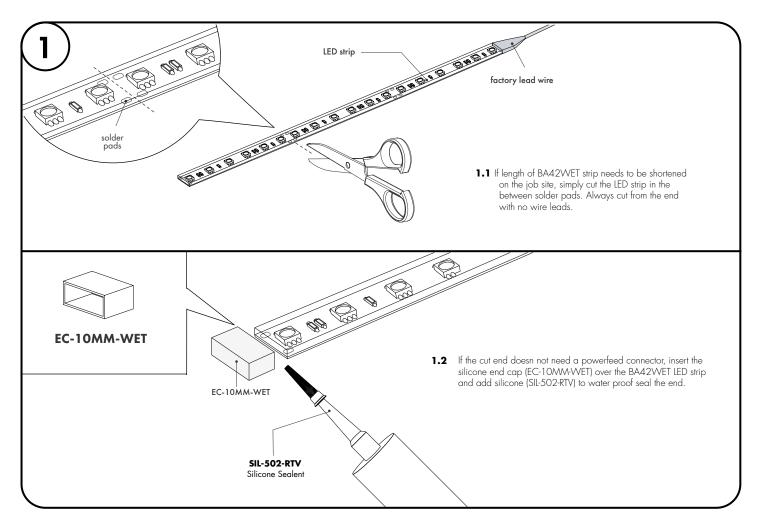
1/7



7777 Merrimac Ave Niles, IL 60714 T 224.333.6033 F 224.757.7557 info@luminii.com www.luminii.com

## Installation directly to mounting surface with factory lead wire





Models BA42WET

#### Please read all instructions prior to installation and keep for future reference!

- 1. Product should be installed by a qualified electrician.
- 2.
- Prior to installation ensure power is off at fuse box to prevent electrical shock.

  Use only with Class 2 power unit. Utiliser seulement avec Classe 2 unite d'alimentation electrique.

  Suitable for wet Locations. Convient Aux Emplacements Humides.

- 5. For under-cabinet or shelf mount.6. Conforms to UL STD 2108. Certified to CSA STD C22.2 No.250.0.

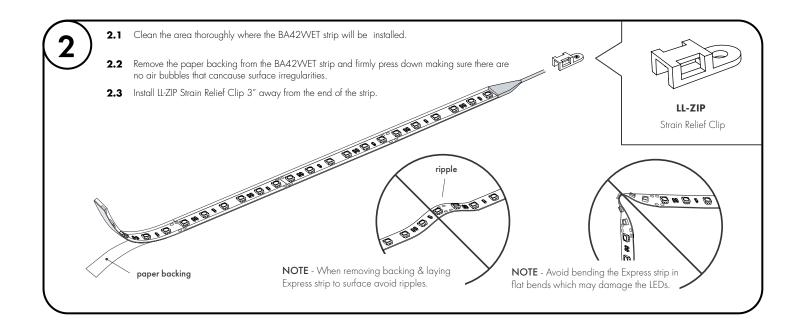


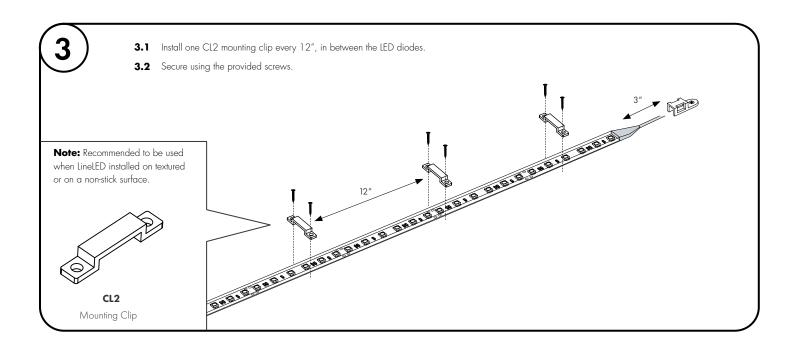
REVO.1 02222024

2/7



7777 Merrimac Ave Niles, IL 60714 T 224.333.6033 F 224.757.7557 info@luminii.com www.luminii.com





Models BA42WET

### Please read all instructions prior to installation and keep for future reference!

- 1. Product should be installed by a qualified electrician.
- 2.
- Prior to installation ensure power is off at fuse box to prevent electrical shock.
  Use only with Class 2 power unit. Utiliser seulement avec Classe 2 unite d'alimentation electrique.
  Suitable for wet Locations. Convient Aux Emplacements Humides.

- 5. For under-cabinet or shelf mount.6. Conforms to UL STD 2108. Certified to CSA STD C22.2 No.250.0.

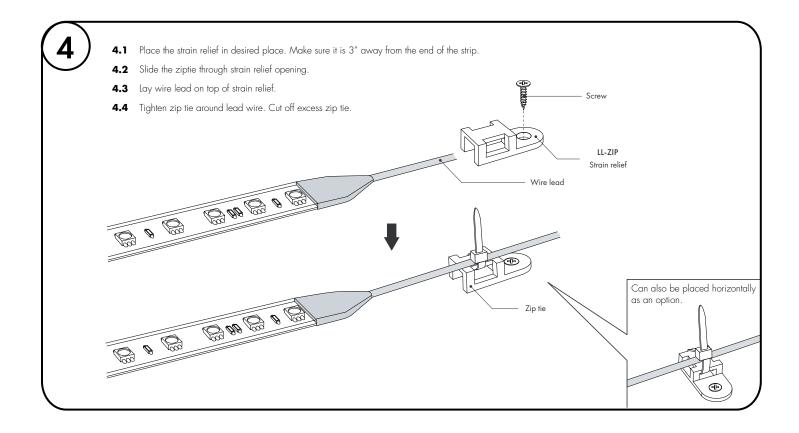


REVO.1 02222024

3 / 7



7777 Merrimac Ave Niles, IL 60714 T 224.333.6033 F 224.757.7557 info@luminii.com www.luminii.com



Models BA42WET

#### Please read all instructions prior to installation and keep for future reference!

- 1. Product should be installed by a qualified electrician.
- 2.
- Prior to installation ensure power is off at fuse box to prevent electrical shock.

  Use only with Class 2 power unit. Utiliser seulement avec Classe 2 unite d'alimentation electrique.

  Suitable for wet Locations. Convient Aux Emplacements Humides.

- 5. For under-cabinet or shelf mount.6. Conforms to UL STD 2108. Certified to CSA STD C22.2 No.250.0.



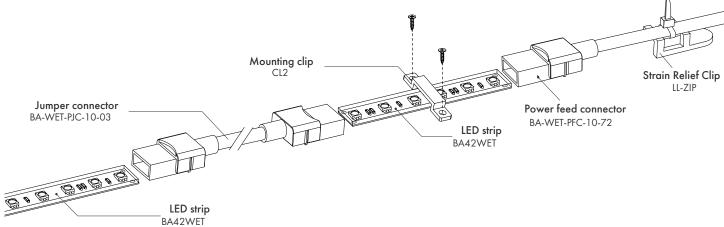
REVO.1 02222024

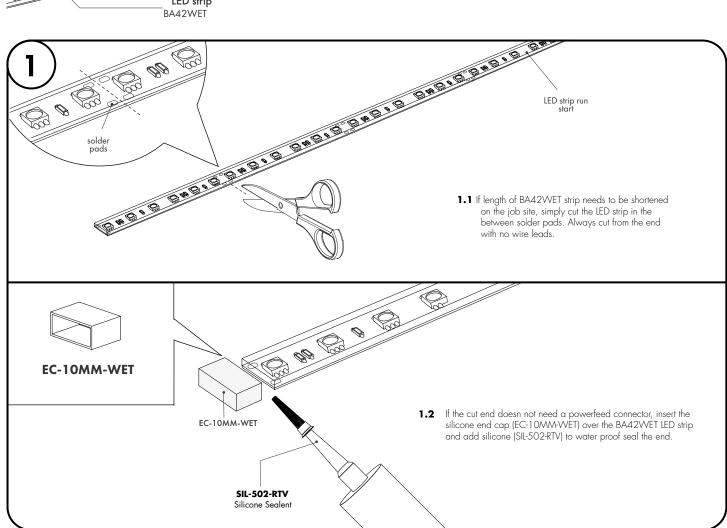
4/7



7777 Merrimac Ave Niles, IL 60714 T 224.333.6033 F 224.757.7557 info@luminii.com www.luminii.com

# Installation Directly to Mounting Surface using BA Connectors





Models BA42WET

#### Please read all instructions prior to installation and keep for future reference!

- 1. Product should be installed by a qualified electrician.
- 2.
- Prior to installation ensure power is off at fuse box to prevent electrical shock.

  Use only with Class 2 power unit. Utiliser seulement avec Classe 2 unite d'alimentation electrique.

  Suitable for wet Locations. Convient Aux Emplacements Humides.

- 5. For under-cabinet or shelf mount.6. Conforms to UL STD 2108. Certified to CSA STD C22.2 No.250.0.

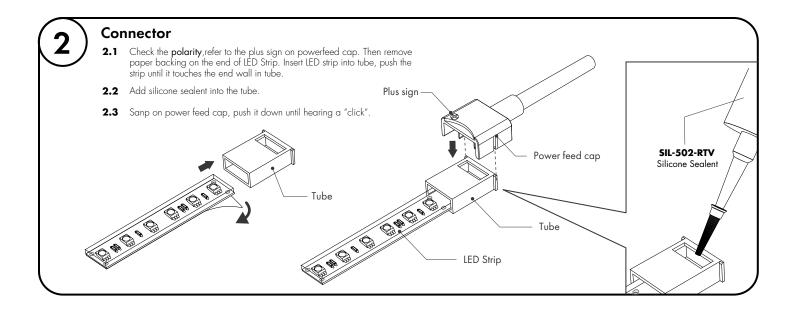


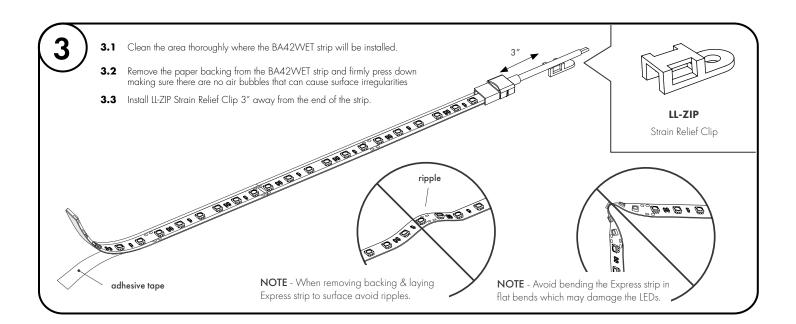
REVO.1 02222024

5/7



7777 Merrimac Ave Niles, IL 60714 T 224.333.6033 F 224.757.7557 info@luminii.com www.luminii.com





Models BA42WET

### Please read all instructions prior to installation and keep for future reference!

- 1. Product should be installed by a qualified electrician.
- Prior to installation ensure power is off at fuse box to prevent electrical shock.
   Use only with Class 2 power unit. Utiliser seulement avec Classe 2 unite d'alimentation electrique.
   Suitable for wet Locations. Convient Aux Emplacements Humides.

- Suitable for wet Locations. Convient Aux Emplacements Humides.
   For under-cabinet or shelf mount.
   Conforms to UL STD 2108. Certified to CSA STD C22.2 No.250.0.



7777 Merrimac Ave Niles, IL 60714 T 224.333.6033 F 224.757.7557 info@luminii.com www.luminii.com

REVO.1 02222024

6/7

Place the strain relief in desired place. Make sure it is 3" away from the end of the strip. 4.1 4.2 Slide the ziptie through strain relief opening. Screw Lay wire lead on top of strain relief. 4.3 **4.4** Tighten zip tie around lead wire. Cut off excess zip tie. LL-ZIP Strain relief Wire lead 1000 84 1000 B 1000 Zip tie 100 88 100 8 100

Models BA42WET

#### Please read all instructions prior to installation and keep for future reference!

- 1. Product should be installed by a qualified electrician.
- 2.
- Prior to installation ensure power is off at fuse box to prevent electrical shock.

  Use only with Class 2 power unit. Utiliser seulement avec Classe 2 unite d'alimentation electrique.

  Suitable for wet Locations. Convient Aux Emplacements Humides.

- For under-cabinet or shelf mount. Conforms to UL STD 2108. Certified to CSA STD C22.2 No.250.0.



7777 Merrimac Ave Niles, IL 60714 T 224.333.6033 F 224.757.7557 info@luminii.com www.luminii.com

RFVO 1 02222024

7/7

