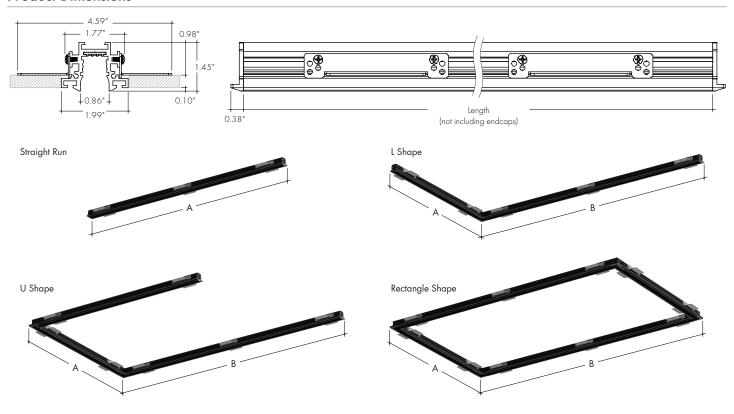




Features

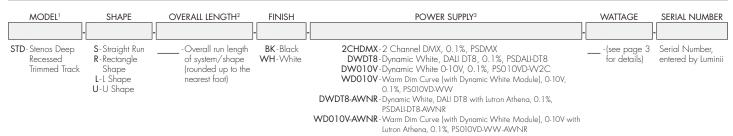
- Deep Recessed track supports Stenos directional and ambient modules, as well as track heads
- Minimalist and narrow track seamlessly integrates into environments while concealing modules
- Two channel track allows independent dim control for groups of modules when paired with appropriate power supplies
- Custom drawing and approval is required for every STENOS Track System prior to order acceptance.
- Snap-in Electrical Joiners include magnetic black/white Cover Plates to maintain clean aesthetic.
- 24 VDC Class 2 power supply
- 4A max on track
- 96W max on track
- For ceiling thicknesses from 0.375" up to 1.25"
- Dry location only

Product Dimensions



Ordering Code

example: STD-R-22-BK-VVD010V-113-C-XXXXXX-X



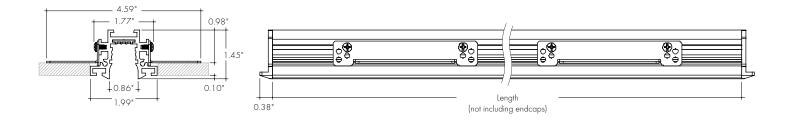
¹⁻ Custom drawing and approval is required for every STENOS Track System prior to order acceptance. Allow 2 weeks (typical) for custom drawing generation/confirmation process. Use STENOS Track System Sketch Grid to convey as many details as possible including: shape, dimension of each leg, desired location of power feeds, and location of track modules (Directional, Ambient, Track Heads).

2- Mechanical joiners are required for sections longer than 12ft.

3- Power supplies are 120-277 VAC input, unless otherwise noted.

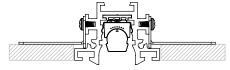


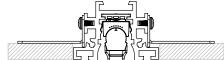
Product Dimensions

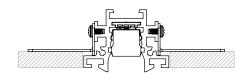


Stenos Deep Trimless Track with Directional Module and Louver

Stenos Deep Trimless Track with Ambient Module and Louver





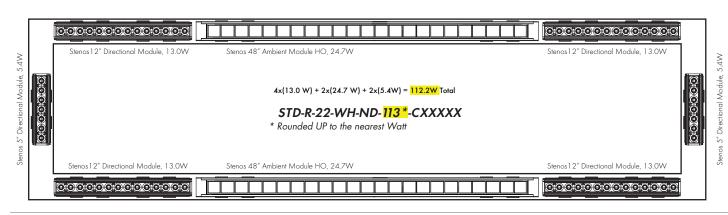




Wattage Calculation Guide

Stenos Track Module	Wattage	Lumens (3000K)	Length	Reference
STENOS 3" Directional Module	2.6 W	250 lm	2.5 in	
STENOS 5" Directional Module & STENOS 5" Wall Wash Module	5.4 W	520 lm 275 lm	4.8 in	
STENOS 12" Directional Module & STENOS 12" Wall Wash Module	13.0 W	1260 lm 665 lm	11.8 in	
STENOS 1" Track Head Long 1.5° optic Regressed Baffle STENOS 1" Track Head Short 1.5° optic Regressed Baffle	6.6 W 5.2 W	565 lm 458 lm	4.9 in	
STENOS 24" Ambient Module SO	5.5 W	475 lm	24.4 in	
STENOS 24" Ambient Module HO	12.3 W	1000lm	24.4 in	
STENOS 48" Ambient Module SO	11.0 W	950 lm	48.0 in	
STENOS 48" Ambient Module HO	24.7 W	2025 lm	48.0 in	

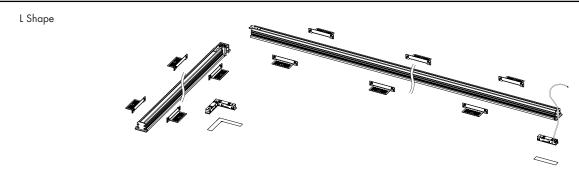
Wattage Calculation Guide (Example)

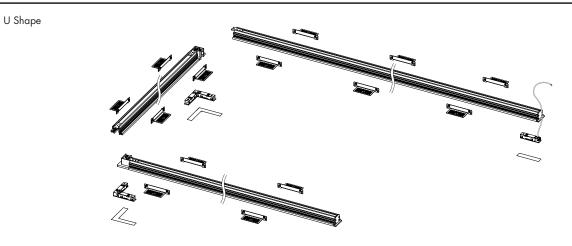





Factory Built Sections











Power Supplies

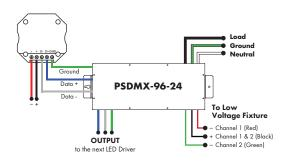
See Power Supply instructions and spec sheet for wiring information. For a complete list of compatible dimmers, see Compatible Dimming Chart on the Resources page.

Dynamic White Control

-2CHDMX

2 CHANNEL DMX, 0.0%, 120-277VAC, PSDMX

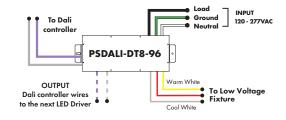
MODELS	96W
Length	14.40"
Width	5.20"
Depth	2.60"



-DWDT8

DYNAMIC WHITE, DALI DT8, 0.1%, PSDALI-DT8

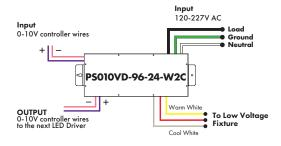
MODELS	96W
Length	14.40"
Width	5.20"
Depth	2.60"



-DW010V

DYNAMIC WHITE 0-10V, 0.1%, PSV010-W2C, PS010VD-W2C

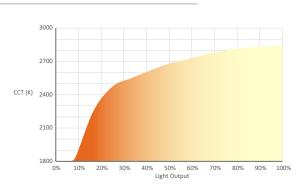
MODELS	96W
Length	14.40"
Width	5.20"
Depth	2.60"
Depth	2.60"

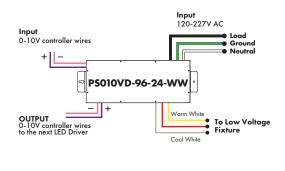


Warm Dim Control (With Dynamic White Module)

-WD010V

WARM DIM CURVE (WITH DYNAMIC WHITE MODULE), 0-10V, 0.1%, PS010VD-WW





Track Components (for field configurable systems)

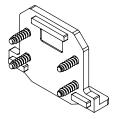
To minimize voltage drop, it is recommended to not exceed 24ft of track per power feed or 3 track joiners per power feed.

EC-STD-H3-XX

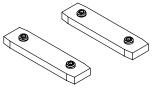
Recessed Deep Trimless End Caps



JOIN-M-ST Mechanical Joiner Brackets **TC-96-XX** Track Cover, 96" TC-144-XX Track Cover, 144"



Blank End Cap for ending a Recessed Deep Trimless run



Used for mechanically joining adjacent Track sections



Track Covers ship complete with Recessed Deep Trimless Track and cover unoccupied sections of track. They are field cuttable and can be used to protect channel during the mudding process. Additional can be ordered, if necessary.

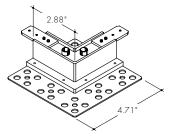
JOIN-M-L-STD-FF-XX

Recessed Deep Trimless Mechanical L Joiner

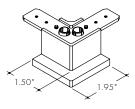
JOIN-M-L-STD-XX Recessed Deep Trimless Mechanical L Joiner

JOIN-M-W-STD-XX

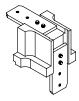
Recessed Deep Trimless Mechanical Wall to Ceiling Joiner



For creating a 90° in-plane corner. For use with FF Front Flange and ST-JOIN-E-F Electrical Joiner only.



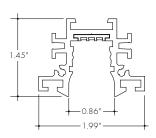
For creating a 90° in-plane corner For use with MF Backer Flange only.



For creating a 90° Wall to Ceiling corner

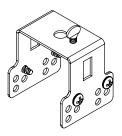
STD-48/95/144-FF/MF-XX

Stenos Deep Trimless Track, Recessed



MB-STI

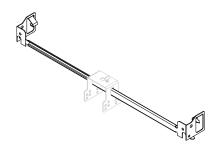
Mounting Bracket, Hanger Bar or Threaded Rod



Hanger bars ordered separately. Threaded rod and nuts not included For use every $30^{\prime\prime}$ and $8^{\prime\prime}$ from each end.

PF-HB-ALL

Hanger Bars for use with MB-STL Mounting Bracket



For use to mount to joists. MB-STL not included.

XX	Color
WH	White
BK	Black



Track Components

To minimize voltage drop, it is recommended to not exceed 24ft of track per power feed or 3 track joiners per power feed.

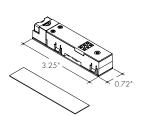
Electrical Power Feed, with black and white Cover Plates

ST-JOIN-E-P-72

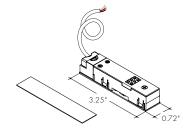
Electrical Power Feed, 72" Plenum Cable

ST-JOIN-E-S

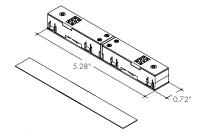
Electrical Joiner, Straight, with black and white Cover Plates



For use with 18AWG field wires with max outer diameter 0.3" (cable and power feed do not ship pre-assembled)



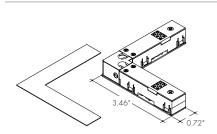
with Black and White cover plates (cable and power feed do not ship pre-assembled)



For electrically joining adjacent Track sections

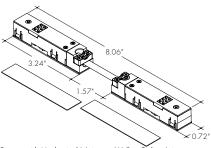
ST-JOIN-E-L

Electrical Joiner, L with black and white Cover Plates



For for use with Mechanical L Joiner

Electrical Joiner, Flexible with black and white Cover Plates



For use with Mechanical L Joiner or Wall to Ceiling Joiner

Wiring and Multiple Channels

For single channel use, connect black and white power feed wires.

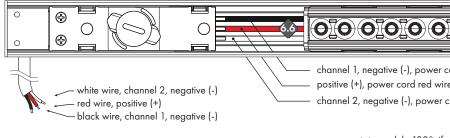
For two channel use, connect per wiring diagram in the Two Channel Control section of power supplies

For Dynamic White use, connect per wiring diagram in the Dynamic White section of power supplies

For Warm Dim Control (with Dynamic White Module) use, connect per wiring diagram in the Warm Dim section of power supplies

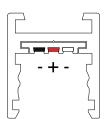
module connected to channel 1

module connected to channel 2



channel 1, negative (-), power cord black wire positive (+), power cord red wire channel 2, negative (-), power cord white wire

> rotate module 180°, if connecting to other channel



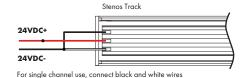
positive (+)

negative (-)

The Power Track contains three copper conductors allowing two channel control

- Center conductor is common positive (+), connected to power cord red wire
- One outer conductor is channel 1 negative (-), connected to power cord black wire
- Other outer conductor is channel 2 negative (-), connected to power cord white wire

Select control channel for Stenos Directional and Ambient Modules by rotating them 180° For two channels use, connect per wiring diagram in the Two Channel Control section of power supplies For single channel use, connect black and white power feed wires.






STENOS Track System Sketch Grid

Use grid below to sketch out details of the STENOS Track System. Include as many details as possible such as:

- Location of Power Feeds
- Location and Type of Track Modules (Directional, Ambient, Track Heads) Ceiling Thickness (for Trimless Tracks)

Note: 96W max, 24ft max, and 3 electrical joiners max per power feed See example on next page



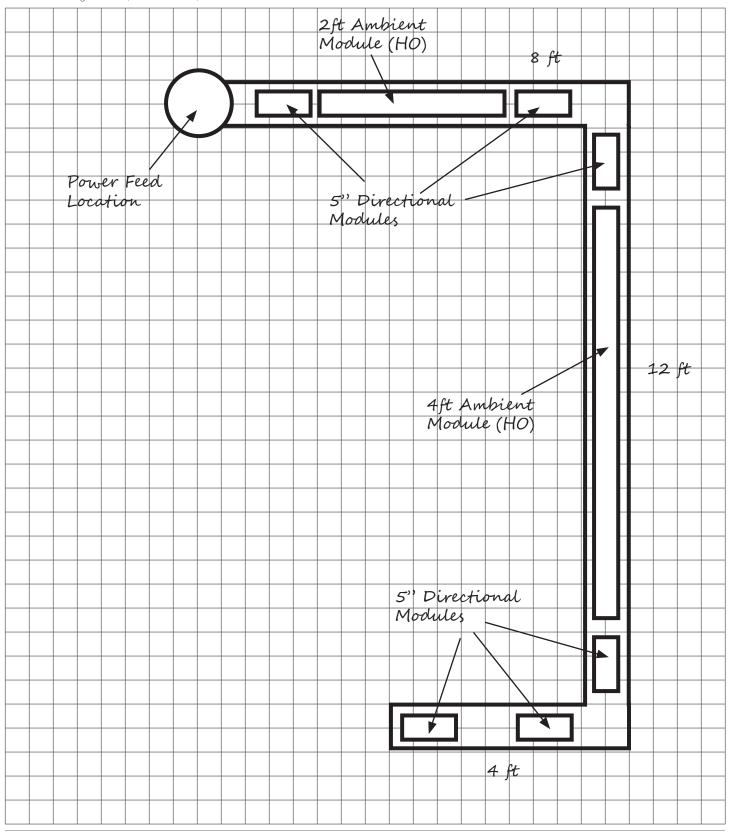


STENOS Track System Sketch Grid (Example)

Use grid below to sketch out details of the STENOS Track System. Include as many details as possible such as:

- Location of Power Feeds
- Location and Type of Track Modules (Directional, Ambient, Track Heads)
 Ceiling Thickness (for Trimless Tracks)

Note: 96W max, 24ft max, and 3 electrical joiners max per power feed

















Stenos Directional Module

Stenos Directional Module with Louver

Stenos Directional Module with Wall Wash

Stenos Ambient Module

Stenos Ambient Module with Louver



