NARROW

TECHNICAL DESCRIPTION

Pico is a Constant Current single source LED spotlight that is machined from aerospace grade aluminium 6063-T6 and comes as standard in white, black and brushed aluminium. It has three site-changeable optics for flexible beam distribution and is fully adjustable with lockable 360° pan and 180° tilt. The narrow beam in our 2.24W 180Im module has a peak intensity of 1566cd. A snoot and accessory holder snoot is available separately.



Ø18.5

(0.72)

(9)

(1.02)

Ø37.5

(1.47)

68

(2.67)

MECHANICAL & ELECTRICAL

CATEGORY IP20 WATTAGE 2.24W

MATERIAL Machined AL 6063-T6 FORWARD VOLTAGE 3.2V

PAN 360° SUPPLY TYPE Constant Current
TILT 180° DRIVER LOCATION Remote

LOCKABLE Pan & Tilt WEIGHT 47g | 0.10lb

MOUNTING

MOUNTING M12 / Screw Fixing

FINISHES

FINISHES Brushed Aluminium | Black RAL9005 | White RAL9010

*Premium & custom finishes are built & finished to order. These are subject to an extended lead time & MOQ.

OPTICAL & STANDARDS

 NOMINAL LUMENS 180lm
 BEAM ANGLE 12°

 DELIVERED LUMENS 164lm
 CRI 95 TYP

 COLOUR TEMPERATURE 2700K | 3000K
 TM-30 RF: 93 RG: 99

 ACCESSORY HOLDER N/A
 WARRANTY 5 Years

330KT HOLDER N/A

ACCESSORIES Snoots STANDARDS



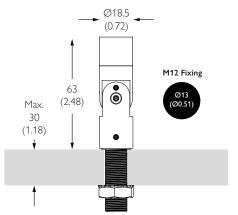
DIMMING DALI | 0-10V | 1-10V

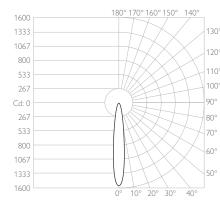




mm (inches)

Photometry shown is for 3000K module. Please enquire for other CCT photometry. L90 50,000 hours.







LUMINAIRE FINISH

	White 9010	Black 9005	Brushed Aluminium	Rubbed Bronze*	Polished Brass*	Brushed Brass*
Surface Mounting	MPN-791-WH-XX9512	MPN-791-BK-XX9512	MPN-791-AL-XX9512			
M12 Mounting	M12-791-WH-XX9512	M12-791-BK-XX9512	M12-791-AL-XX9512			

*All premium & custom finishes are built & finished to order. These are subject to an extended lead time & MOQ

For 3000K Substitute XX with 30 - For 2700K Substitute XX with 27



SALES@PRECISIONLIGHTING.CO.UK

42 RIVERSIDE ROAD LONDON SW17 0BA

MEDIUM

TECHNICAL DESCRIPTION

Pico is a Constant Current single source LED spotlight that is machined from aerospace grade aluminium 6063-T6 and comes as standard in white, black and brushed aluminium. It has three site-changeable optics for flexible beam distribution and is fully adjustable with lockable 360° pan and 180° tilt. The medium beam in our 2.24W 180Im module has a peak intensity of 470cd. A snoot and accessory holder snoot is available separately.



Ø18.5

(0.72)

(9)

(1.02)

Ø37.5

-(1.47)

68

(2.67)

MECHANICAL & ELECTRICAL

CATEGORY IP20 WATTAGE 2.24W

MATERIAL Machined AL 6063-T6 FORWARD VOLTAGE 3.2V

PAN 360° SUPPLY TYPE Constant Current
TILT 180° DRIVER LOCATION Remote

LOCKABLE Pan & Tilt WEIGHT 47g | 0.10lb

MOUNTING

MOUNTING M12 / Screw Fixing

FINISHES

FINISHES Brushed Aluminium | Black RAL9005 | White RAL9010

*Premium & custom finishes are built & finished to order. These are subject to an extended lead time & MOQ.

OPTICAL & STANDARDS

NOMINAL LUMENS 180lmBEAM ANGLE 30°DELIVERED LUMENS 150lmCRI 95 TYPCOLOUR TEMPERATURE 2700K | 3000KTM-30 RF: 93 RG: 99

ACCESSORY HOLDER N/A WARRANTY 5 Years

ACCESSORIES Snoots STANDARDS



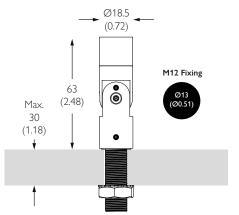
DIMMING DALI | 0-10V | 1-10V

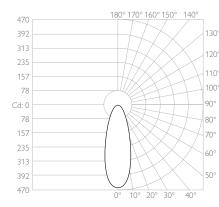


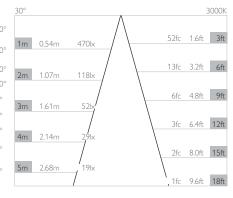




Photometry shown is for 3000K module. Please enquire for other CCT photometry. L90 50,000 hours.







LUMINAIRE FINISH

White 9010

Black 9005

Brushed Aluminium

Rubbed Bronze*

Polished Brass*

Brushed Brass*

Surface Mounting

MPN-791-WH-XX9530

MPN-791-BK-XX9530

M12-791-BK-XX9530

M12-791-BK-XX9530

M12-791-BK-XX9530

*All premium & custom finishes are built & finished to order. These are subject to an extended lead time & MOQ

For 3000K Substitute XX with 30 - For 2700K Substitute XX with 27



SALES@PRECISIONLIGHTING.CO.UK
PRECISIONLIGHTING.CO.UK

42 RIVERSIDE ROAD LONDON SW17 0BA

t. +44 (0)20 8947 6616

FLOOD

TECHNICAL DESCRIPTION

Pico is a Constant Current single source LED spotlight that is machined from aerospace grade aluminium 6063-T6 and comes as standard in white, black and brushed aluminium. It has three site-changeable optics for flexible beam distribution and is fully adjustable with lockable 360° pan and 180° tilt. The flood beam in our 2.24W 180lm module has a peak intensity of 163cd. A snoot and accessory holder snoot is available separately.



Ø18.5

(0.72)

(9)

(1.02)

Ø37.5

(1.47)

68

(2.67)

MECHANICAL & ELECTRICAL

CATEGORY IP20 WATTAGE 2.24W

MATERIAL Machined AL 6063-T6

PAN 360° SUPPLY TYPE Constant Current
TILT 180° DRIVER LOCATION Remote
LOCKABLE Pan & Tilt
DIMMING DALI | 0-10V | 1-10V

WEIGHT 47g | 0.10lb



MOUNTING M12 / Screw Fixing

FINISHES

FINISHES Brushed Aluminium | Black RAL9005 | White RAL9010

*Premium & custom finishes are built & finished to order. These are subject to an extended lead time & MOQ.

OPTICAL & STANDARDS

NOMINAL LUMENS 180lm
DELIVERED LUMENS 163lm
COLOUR TEMPERATURE 2700K | 3000K

ACCESSORY HOLDER N/A

ACCESSORIES Snoots

BEAM ANGLE 60° CRI 95 TYP

FORWARD VOLTAGE 3.2V

TM-30 RF: 93 RG: 99 WARRANTY 5 Years

STANDARDS

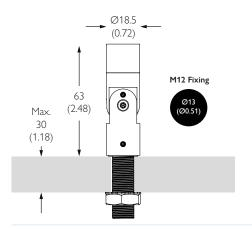


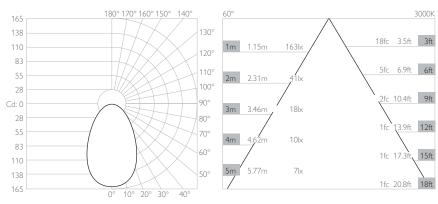




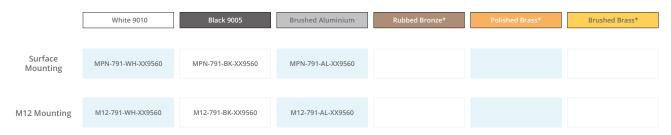
mm (inches)

Photometry shown is for 3000K module. Please enquire for other CCT photometry. L90 50,000 hours.





LUMINAIRE FINISH



*All premium & custom finishes are built & finished to order. These are subject to an extended lead time & MOQ

For 3000K Substitute XX with 30 - For 2700K Substitute XX with 27



SALES@PRECISIONLIGHTING.CO.UK

42 RIVERSIDE ROAD LONDON SW17 0BA



DRIVER COMPATIBILITY

20W | DIMMING: DALI OR 0-10V

NO. OF LIGHTS PER DRIVER 1 to 8 in series

MIN DIM LEVEL 0.1% VOLTAGE REGION 230V FOR NORTH AMERICA No

WATTAGE 20W
SUPPLY TYPE Cons

SUPPLY TYPE Constant Current
DRIVER LOCATION Remote
MANUFACTURER Eldoled

DALI CODE PSCC-20-700-D-EL0-10V CODE PSCC-20-700-A-EL



LENGTH 160mm (6.30") **WIDTH** 41mm (1.63") **HEIGHT** 30mm (1.18")

(1.18") UK



30W | DIMMING: DALI OR 0-10V

NO. OF LIGHTS PER DRIVER 1 to 12 in series

MIN DIM LEVEL 0.1% VOLTAGE REGION 120V FOR NORTH AMERICA Yes WATTAGE 30W

SUPPLY TYPE Constant Current
DRIVER LOCATION Remote
MANUFACTURER Eldoled

DALI CODE USCC-30-700-D-EL-ENC **0-10V CODE** USCC-30-700-A-EL-ENC



LENGTH 348mm (13.7") **WIDTH** 65mm (2.6") **HEIGHT** 47mm (1.9")

12W | DIMMING: PHASE

NO. OF LIGHTS PER DRIVER 2 to 5 in series

MIN DIM LEVEL 1%

VOLTAGE REGION 120V

FOR NORTH AMERICA YES

WATTAGE 12W

SUPPLY TYPE Constant Current
DRIVER LOCATION Remote
MANUFACTURER Hatch

PHASE CODE USCC-12-700-P-HT-ENC



LENGTH 247mm (9.7") **WIDTH** 65mm (2.6") **HEIGHT** 47mm (1.9")

